

British Election Study 2014-2023

Combined Waves 1-25 Internet Panel Codebook

University of Manchester
University of Oxford

Introduction

The British Election Study 2019-2023 is managed via a consortium of the University of Manchester, the University of Oxford and Royal Holloway, University of London. The Scientific Leadership Team is comprised of Professor Ed Fieldhouse, Professor Jane Green, Professor Geoff Evans, Dr Jonathan Mellon and Dr Christopher Prosser. The team is supported by Drs. Jack Bailey, James Griffiths and Ralph Scott.

Wave 1

30,590 respondents took wave 1. Wave 1 was conducted by YouGov between 20th February 2014 and 9th March 2014.

Wave 2

30,219 respondents took wave 2, 26,870 of these also took wave 1. The overall wave on wave retention was 88.9%. Wave 2 was conducted by YouGov between 22nd May 2014 and 25th June 2014.

Wave 3

27,839 respondents took wave 3 of the British Election Study, 24,016 of these also took wave 2. The overall wave on wave retention was 79.4%. In total there are 21,471 respondents who took all of the first three waves of the survey, 71.0% of the respondents who originally took wave 1. Wave 3 was conducted by YouGov between 19th September 2014 and 17th October 2014.

Wave 4

31,328 respondents took wave 4 of the British Election Study. 23,542 of these also took wave 3. The overall wave on wave retention was 84.6%. There are 18,958 respondents who took all of the first four waves of the survey, 62.7% of respondents who originally took wave 1. Wave 4 was conducted by YouGov between 4th March 2015 and 30th March 2015.

Wave 5

30,725 respondents took wave 5 of the British Election Study. 28,073 of these also took wave 4, an overall wave on wave retention rate of 89.6%. 17,673 respondents took all of the first five waves of the survey, 58.5% of respondents who originally took wave 1. Wave 5 was conducted by YouGov between 31st March 2015 and 6th May 2015.

Wave 6

30,027 respondents took wave 6 of the British Election Study. 27,926 of these also took wave 5, an overall wave on wave retention rate of 90.9%. 26,112 respondents took all three election waves (4,5 and 6). 16,799 respondents took all of the first six waves of the survey, 55.6% of respondents who originally took wave 1. Wave 6 was conducted by YouGov between 8th May 2015 and 26th May 2015.

Wave 7

30,895 respondents took wave 7 of the British Election Study. 21,044 of these also took wave 6, an overall wave on wave retention rate of 70.0%. 13,309 respondents took all of the first seven waves of the survey, 44.0% of respondents who originally took wave 1. Wave 7 was conducted by YouGov between 14th April 2016 and 4th May 2016.

Wave 8

33,502 respondents took wave 8 of the British Election Study. 24,432 of these also took wave 7, an overall wave on wave retention rate of 79.1%. 11,408 respondents took all of the first 8 waves of the

survey, 37.7% of respondents who originally took wave 1. Wave 8 was conducted by YouGov between 6th May 2016 and 22nd June 2016.

Wave 9

30,036 respondents took wave 9 of the British Election Study. 27,555 of these also took wave 8, an overall wave on wave retention rate of 82.2%. 10,170 respondents took all of the first 9 waves of the survey, 33.6% of respondents who originally took wave 1. Wave 9 was conducted by YouGov between 24th June 2016 and 4th July 2016.

Wave 10

30,319 respondents took wave 10 of the British Election Study. 19,380 of these also took wave 9, an overall wave on wave retention rate of 64.5%. 7,351 respondents took all of the first 10 waves of the survey, 24.3% of respondents who originally took wave 1. Wave 10 was conducted by YouGov between 24th November 2016 and 12th December.

Wave 11

31,014 respondents took wave 11 of the British Election Study. 21,990 of these also took wave 10, an overall wave on wave retention rate of 70.9%. 6,472 respondents took all of the first 11 waves of the survey, 21.2% of respondents who originally took wave 1. Wave 11 was conducted by YouGov between 24th April 2017 and 3rd May 2017.

Wave 12

34,464 respondents took wave 12 of the British Election Study. 25,395 of these also took wave 11, an overall wave on wave retention rate of 81.9%. 5,832 respondents took all of the first 12 waves of the survey, 19.3% of respondents who originally took wave 1 Wave 12 was conducted by YouGov between 5th May 2017 and 7th June 2017.

Wave 13

31,196 respondents took wave 13 of the British Election Study. 26,669 of these also took wave 12, an overall wave on wave retention rate of 77.4%. 5,300 respondents took all of the first 13 waves of the survey, 17.5% of respondents who originally took wave 1. Wave 13 was conducted by YouGov between 9th June 2017 and 23rd June 2017.

Wave 14

31,063 respondents took wave 14 of the British Election Study. 20,393 of these also took wave 13, an overall wave on wave retention rate of 65.5%. 4,191 respondents took all of the first 14 waves of the survey, 13.9% of respondents who originally took wave 1. Wave 14 was conducted by YouGov between 4th May 2018 and 21st May 2018.

Wave 15

30,842 respondents took wave 15 of the British Election Study. 20,129 of these also took wave 14, an overall wave on wave retention rate of 64.8%. 3,206 respondents took all of the first 15 waves of the survey, 10.6% of respondents who originally took wave 1. Wave 15 was conducted by YouGov between 11th March 2019 and 29th March 2019.

Wave 16

37,959 respondents took wave 16 of the British Election Study. 20,063 of these also took wave 15, an overall wave on wave retention rate of 65.1%. 2,427 respondents took all of the first 16 waves of the

survey, 8% of respondents who originally took wave 1. Wave 16 also included a panel refresh, see below for more details. Wave 16 was conducted by YouGov between 24th May 2019 and 18th June 2019.

Wave 17

34,366 respondents took wave 17 of the British Election Study. 22,394 of these also took wave 16, an overall wave on wave retention rate of 59%. 1,882 respondents took all of the first 17 waves of the survey, 6.2% of respondents who originally took wave 1. Wave 17 was conducted by YouGov between 1st November 2019 and 12th November 20219.

Wave 18

37,825 respondents took wave 18 of the British Election Study. 25,425 of these also took wave 17, an overall wave on wave retention rate of 74%. 1,589 respondents took all of the first 18 waves of the survey, 5.2% of respondents who originally took wave 1. Wave 18 was conducted by YouGov between 13th November 2019 and 11th December 2019.

Wave 19

32,177 respondents took wave 19 of the British Election Study. 26,227 of these also took wave 18, an overall wave on wave retention rate of 69.3%. 1,394 respondents took all of the first 19 waves of the survey, 4.6% of respondents who originally took wave 1. Wave 19 was conducted by YouGov between 13th December 2019 and 23rd December 2019. 7th

Wave 20

31,468 respondents took wave 20 of the British Election Study. 17,794 of these also took wave 19, an overall wave on wave retention rate of 55.3%. 898 respondents took all of the first 20 waves f the survey, 2.9% of respondents who originally took wave 1. Likewise, 2,100 respondents (12.7%) took all waves between wave 9 (the post-EU referendum wave) and wave 20 and 3,885 respondents (19.5%) took all waves between waves 13 (the post-2017 election wave) and wave 20. Wave 20 was conducted by YouGov between 3 and 21 June 2020.

Wave 21

30,281 respondents took wave 21 of the British Election Study. 16,514 of these also took wave 20, an overall wave on wave retention rate of 52.5%. 629 respondents took all of the first 21 waves of the survey, 2.1% of respondents who originally took wave 1. Wave 21 was conducted by YouGov between 7th May 2021 and 25th May 2021.

Wave 22

28,113 respondents took wave 22 of the British Election Study. 19,241 of these also took wave 21, an overall wave on wave retention rate of 63.5%. 532 respondents took all of the first 22 waves of the survey, 1.7% of respondents who originally took wave 1. Wave 22 was conducted by YouGov between 26th November 2021 and 15th December 2021.

Wave 23

30,949 respondents took wave 23 of the British Election Study. 20,235 of these also took wave 22, an overall wave on wave retention rate of 72%. 458 respondents took all of the first 23 waves of the survey, 1.5% of respondents who originally took wave 1. Wave 23 was conducted by YouGov between 6th May 2022 and 26th May 2022.

Wave 24

This was a supplemental wave with a reduced sample size, that mainly includes only core BESIP questions. As such, 15,439 respondents took wave 24 of the British Election Study. 12,911 of these also took wave 23, an overall wave on wave retention rate of 41.7%. 252 respondents took all of the first 24 waves of the survey, 0.8% of respondents who originally took wave 1. Wave 24 was conducted by YouGov between 1st December 2022 and 14th December 2022.

Wave 25

30,407 respondents took wave 25 of the British Election Study. 19,549 of these also took wave 23 with a retention rate of 63%. 11,391 took wave 24, with a retention rate of 74%. Wave 25 was conducted by YouGov between 5th May 2023 and 23rd May 2023.

Wave-on-wave retention

Respondents who drop out of one wave of the panel are re-invited to take later waves of the survey, and so the wave-on-wave retention rate for any pair of waves is considerably higher than the overall panel retention rate.

Frequency distribution of waves taken by a respondent

Waves	Frequency	Percentage	Cumulative Percentage
1	21,806	19.54	19.54
2	12,184	10.92	30.45
3	9,873	8.85	39.30
4	7,891	7.07	46.37
5	6,822	6.11	52.48
6	6,651	5.96	58.44
7	5,240	4.69	63.13
8	5,059	4.53	67.66
9	4,868	4.36	72.03
10	4,029	3.61	75.63
11	3,257	2.92	78.55
12	2,983	2.67	81.23
13	2,892	2.59	83.82
14	2,655	2.38	86.20
15	2,460	2.20	88.40
16	2,165	1.94	90.34
17	1,905	1.71	92.05
18	1,848	1.66	93.70
19	1,557	1.39	95.10
20	1,396	1.25	96.35
21	1,266	1.13	97.48
22	1,106	0.99	98.47
23	914	0.82	99.29
24	565	0.51	99.80
25	227	0.20	100.00

Geography

Geographic variables in the BES Internet Panel come from YouGov's database of panellist-specific profile data. YouGov collects these data on panellists from time to time, most often outside of our panel. We link these data (routed from postcode sector) to each of our respondents in the panel, and take the most recently observed instance of each geographic variable before the date that each respondent took our survey. Where this is not available, we take data from the relevant survey wave. In some cases, the respondent's postcode sector will overlap more than one linked geographical area. In these cases, we assume that the respondent lives in the area that the postcode sector shares the greatest overlap. Most of the time these geographic variables will be consistent, but in some cases they may not be. As such, we advise our users to check the geographic variables in the data carefully before conducting any analyses.

Weights and samples

Around 30,000 respondents were interviewed in each wave (referred to as the full sample). However, for waves 1-9 we also defined a smaller core sample of around 21,000 respondents in each wave that constitute a cross-sectional group which is more representative than the full sample (i.e. the range of weights is smaller than in the full sample). From waves 1 to 21, the panel uses a European elections franchise as its sampling frame, whereafter a local elections franchise is used (following the UK leaving the EU).

For waves 1-9 we provide two cross-sectional weights for each wave, e.g. the full weight that covers all respondents who took the wave 6 survey (e.g. wt_full_W6) and the core weight that weights a smaller more representative sample of respondents (e.g. wt_core_W6). From wave 10 onwards we use an updated YouGov weighting schema (e.g. wt_new_W25) and no longer provide the core weights. For wave 10 and 11 we also provide weights using the original full weighting scheme for comparison. We recommend using the new weighting schema where it is available. We have also retrospectively calculated weights for previous panel waves using the new weighting schema.

The panel dataset includes a cumulative weight that covers respondents who have taken all waves so far in the study. Until wave 9, this weight is named with the total number of waves covered by the weight (e.g. wt_full_W1W2W3W4W5W6W7W8W9). To avoid increasingly long variable names, from wave 10 onwards we adopt a new naming convention, which covers the start and end waves of the cumulative weights (e.g. wt_full_W1_W13, which covers respondents who have taken all waves between wave 1 and wave 13).

We also include cumulative panel weights that cover smaller combinations of waves that were fielded around key electoral events:

- 2015 election pre-campaign-post waves (wt_full_W4W5W6)
- 2016 EU referendum pre-campaign-post-waves (wt_full_W7W8W9)
- 2017 election pre-campaign-post waves (wt_new_W11_W13)
- 2019 election pre-campaign-post waves (wt_new_W17W18W19)

For the four campaign waves (waves 5, 8, 12 and 18) we also provide daily weighting variables (e.g. wt_daily_W5) that cover respondents who took the survey on a particular day (see below for more information about the campaign wave sampling).

All of these weights are constructed at the regional level (i.e. Scotland, England, Wales and London are weighted separately to population values) and then adjusted to account for the oversampling of Scottish and Welsh voters.

Country items

In addition to the core items, there are sets of questions written specifically for each of the nations included in this survey: England, Scotland and Wales (note that Northern Ireland is not included in this survey due to the very different political situation there).

The largest country-specific section is in Scotland, where the BES includes items inquiring about many aspects of the Scottish referendum campaign and preferences about independence.

To allow for a comparison of different devolved contexts, many of these questions are repeated in Wales.

Top up items

Top up items are asked to all respondents in the first wave that they take part in. These are generally demographic and attitudinal variables that are believed to be fairly stable over time. These include:

- Occupation
- Parent's occupation
- Country of birth
- Union membership
- Left-right values

While some of these can change, they do not need to be asked in every wave. These top up items are combined into multiwave variables that can used to identify the wave in which respondents were asked these question, which is the first wave indicated by the suffix in which the respondent appears. E.g. a question with a W1W2W3 suffix would mean that the variable is measured in wave 1 for all those who took the survey in wave 1, wave 2 for those who joined the survey in wave 2, wave 3 for those who joined the survey in wave 3 etc, whilst a variable with W3W4W5 would indicate that the question was asked to all respondents in wave 3, and then new respondents who joined in wave 4 and wave 5 in wave 4 and wave 5 respectively. Given the number of waves now completed, this has been truncated where appropriate, eg to W1 W23 if topped up in each of the waves from 1 to 23.

In addition to these variables, the BES also includes much of the information that YouGov routinely collects about all members of their panel.

- Age
- Highest qualification
- Home ownership
- Marital status
- Age left education (we already have highest qualification)
- Ethnicity
- Local authority and education authority
- Household income
- Personal income

- Household size
- Number of children in household
- Preferred daily newspaper
- Vote choice in 2010
- Religiosity
- Religious denomination
- Type of organization worked for

Having these measures from YouGov's existing data leaves more space for other important questions on the rest of the survey and avoids asking respondents for information they've already provided in the past. These variables have the prefix 'p_'. Profile variables are collected at intervals determined by YouGov and therefore should not be assumed to be measured at the time of a wave. Profile information with a wave identifier attached indicates that the profile data was the most up to date available at the time of that survey.

Playground items

The playground contains items that are only asked to subsets of respondents. Because of the number of questions asked to Scottish and Welsh respondents, initially these questions are only asked to English respondents. As survey space allowed, Scottish and Welsh respondents were added to the playground as well. These questions are primarily suggested by the community of academic users. Additionally, some questions from the previous round of the British Election Study in 2010 are included in the playground for comparability. Finally, the playground includes a number of items that the BES team felt are useful to include in the survey but didn't need to be asked to all respondents in every wave.

Campaign waves (waves 5, 8, 12 and 18)

Four campaign waves (5, 8, 12 and 18) were conducted as a rolling daily survey, with a subsample of respondents invited to complete the survey on each day of the campaign (the 2015 general election campaign in the case of wave 5, the EU referendum campaign in the case of wave 8, the 2017 general election campaign in wave 12, and the 2019 general election campaign in wave 18). There are four variables which record which day of the campaign a respondent completed the survey – CampaignDayW5, CampaignDayW8, CampaignDayW12 and CampaignDayW18 which is the numeric day of the campaign period and respdateW5, respdateW8, respdateW12 and respdateW18 which is a formatted date variable. See above for information about the daily weighting variables (e.g. wt_daily_W5) available for the campaign wave.

Due to a technical error the party contact questions were not asked of those respondents who took the survey during the first weeks of the campaign in wave 5. It was asked of respondents who took the survey on and after April 24th 2015.

Panel refresh (wave 16)

The British Election Study Internet Panel offers huge advantages to studying British politics. So much of the current political situation can only be understood in terms of how individual voters are changing their attitudes and behaviours. The 16 waves of the panel conducted since 2014 offer an unparalleled picture of the volatile journey taken by British voters over this turbulent period.

However, panel data is not without its drawbacks. Taking all 16 waves of the panel means that a respondent would have spent more than five hours taking BES surveys over this time period. It is

therefore a reasonable question to ask whether any normal person can be expected to do this, and whether even a normal person might be changed by spending so much time taking political surveys. In technical terms, these are the problems of panel attrition (politically engaged people are differentially likely to stay in a panel) and panel conditioning (taking surveys can change people's opinions or behaviours).

Unlike some studies, our panel is designed to remain cross-sectionally representative at each wave. That means that you should be able to take a sample taken in wave 13 (2017 post-election wave) and make inferences about the attitudes of people at that time. To do this, YouGov samples replacement respondents who resemble the kind of people who had dropped out. This means that the raw sample at each timepoint remains representative of the population in terms of the factors that YouGov quota samples from. However, the potential concern is that the respondents who do stay in the sample within these factors will be unusual.

For instance, imagine that the only factors that are important are whether you were below the age of 40 or above the age of 40 and political interest. Young people have lower levels of political interest than older people. For the purposes of this hypothetical we weight and sample for age but we do not observe political interest.

In wave 1, we start with half the sample over 40 and half below with both groups having reasonable levels of political interest. However, in wave 2, many of the politically disinterested will have dropped out. Because young people have lower political interest, we have lost more young people than old people. To make the sample representative again we would sample young and old voters in the correct proportions. However, the problem comes because, while the sample of young people who dropped out was disproportionately uninterested in politics, the sample who are used to replace them are just normally interested in politics. At wave 3, the same thing happens again, with politically disengaged people dropping out and those who are interested in politics staying in the panel. Repeating this over many waves will gradually make the remaining young people more and more interested in politics because the disinterested topups tend to drop out while the politically interested topups tend to stay in.

In practice, YouGov's sampling procedures include a lot more factors than just age, so this problem should be reduced substantially. Most importantly, the sampling and weighting accounts for education, past turnout and political attention, which are probably the variables of most concern.

It is therefore an open empirical question as to whether the Internet panel's cross-sectional samples are skewed by differential attrition in practice and, if so, by how much. To test whether this was a problem (and to provide a solution), in wave 16 we conducted a panel refresh.

The idea behind this was that a new sample of 18,000 respondents (18,217 in practice) would be drawn from YouGov's panel without regards to whether they had taken part in previous BES surveys in addition to the standard goal of maximising retention. By chance, many of these respondents would have taken previous surveys, but the idea is that this 18,217 person sample represents the sample that we would expect to achieve if we started an entirely new panel with YouGov.

Because the longitudinal element of the BES is obviously highly important we did not want to risk the panel refresh interfering with long-term panel retention. To achieve both of these goals, we increased the total sample size for wave 16 to 37,959. This allows us to achieve both normal retention and a fresh sample could be simultaneously.

While there is much work left to do comparing the samples, our initial analysis does not suggest that the standard cross-sectional wave 16 sample yields meaningfully different results than our fresh wave 16 sample. Comparisons for vote intention, likelihood to vote, European Parliament vote choice and turnout are shown below using YouGov's standard weighting:

Vote intention	Fresh	Full
I would not vote	7.9	8.1
Conservative	11.7	12.1
Labour	14.3	14.1
Liberal Democrat	13.9	14.1
Scottish National Party (SNP)	2.8	2.7
Plaid Cymru	0.6	0.5
United Kingdom Independence Party (UKIP)	1.6	1.4
Green Party	6.9	6.4
Other	0.9	0.9
Change UK- The Independent Group	1.8	1.4
Brexit Party/Reform UK	18.3	18.1
Don't know	19.5	20.2
	18,21 7	37,95 9
EP vote	Fresh	Full
Conservative	6.2	6.7
Labour	10.5	10.7
Liberal Democrat	19.8	20.0
Scottish National Party (SNP)	3.1	3.2

Plaid Cymru	1.0	0.9
United Kingdom Independence Party (UKIP)	1.8	1.7
Green Party	14.5	13.8
Other	2.1	2.1
Change UK- The Independent Group	3.5	3.5
Brexit Party/Reform UK	35.7	35.7
Don't know	1.8	1.8
	11,77 0	25,83 7

EP Turnout	Fresh	Full
Did not vote	35.8	35.5
Voted	62.7	63.0
DK	1.6	1.6
	18,21 7	37,95 9

Turnout intention	Fresh	Full
Very unlikely that I would vote	9.5	9.6
Fairly unlikely	3.3	3.1
Neither likely nor unlikely	4.5	4.7
Fairly likely	11.2	11.2
Very likely that I would vote	67.3	66.9
Don't know	4.2	4.6

EU referendum vote intention	Fresh	Full
Stay/remain in the EU	46.7	46.5
Leave the EU	39.8	39.8
I would/will not vote	6.6	6.8
Don't know	6.83	6.88
n	18,21 7	37,95 9

In each case, the weighted fresh and standard samples do not yield hugely differing results and there is no clear indication of a bias caused by the standard cycle of attrition and replenishment. The results of the panel refresh are encouraging for the ongoing quality of the panel. Panel attrition is not random and respondents who have taken very large numbers of waves should still be analysed cautiously. However, there is no evidence so far that the overall quality of the Internet panel is declining. There is no evidence that we should be more concerned about the representativeness of an internet panel cross-section wave conducted at wave 15 than at wave 2.

However, even if it does turn out later that some important factor is affected by panel attrition and conditioning, the fresh sample in wave 16 will ensure that there is a subsample of the panel that can be used to diagnose this problem and correct it if needed. The indicator variable for the fresh sample is fresh_sampleW16 in the panel and the relevant weight is wt_fresh_W16.

Data updates

The most recent waves of the the British Election Study may be subject to updates. Users are encouraged to check their variables carefully and report any problems they find.

Most important issue (MII) coding

In each wave of the British Election Study Internet Panel, respondents are asked the following question, with the option to provide an open text response: "As far as you're concerned, what is the SINGLE MOST important issue facing the country at the present time?" Any response provided is then manually coded into a range of 50 codes (mii_cat), before being further collapsed into 12 (small_mii_cat) and then 4 categories (LRAL_mii_cat).

Where a respondent mentions only one word, whether the name of a code or something clearly related, these were assigned a code accordingly. However, other responses are less clear-cut, and are therefore hand-coded individually by research associates working on the BES.

Where an individual mentioned more than one issue, for example "Health and education", their response was coded as the first one they mentioned. An effort was made to interpret misspellings or autocomplete errors, but where this was impossible these were marked as 46 – Uncoded.

To provide more information to users on these variables, what follows is a list of the codes and some exemplar responses coded under these (exemplar responses are presented verbatim), followed by two tables summarising how these codes are collapsed into a smaller number of categories in the small_mii_cat and LRAL_mii_cat variables. While the main panel and individual wave files include only these categorised variables, the original verbatim responses are available in the strings file on the BES website, should users wish to carry out their own analysis.

1. Health

Generally, these responses referred to the health service itself, whether directly or referencing threats to it: "NHS", "Health Service", "NHS crisis", "NHS underfunding", "Privatisation of NHS", "Junior doctors". Also included were responses such as "nhs freeloaders". Note that this code excludes Covid-19 specific responses, which have their own code from wave 20 onwards.

2. Education

Apart from just the single word "education", this also includes related responses such as "poor standards of education", "underfunding in education", "skill shortages", "university tuition fee", "state of schools", "Teacher's salaries".

3. Election outcome

This code was used when the respondent is referring to the result of a recent or upcoming election but in a way that is relatively neutral (or insufficiently negative to be coded as either pol-neg or partisanneg), or positive about a particular outcome. This includes references to internal party elections (eg those to select Theresa May's successor). Examples include: "election", "The up coming General Election", "hung parliament", "23-Jun-2016", "Ensuring the Conservative party are successful", "the next prime minister", "The possible election of Jeremy Corbyn", "Choosing the right Government!".

4. Pol-neg

Responses were coded pol-neg whenever the respondent was negative about the current states of politics or politicians in general. Examples include: "Lying politicians", "corruption", "The unelected

Government", "untrustworthy MPs", "political chaos", "no strong leadership", "Lack of democracy", "Honesty", "Lack of compassion", "Indecision", "Dysfunctional political system". Complaints about media bias, regardless of the alleged direction of the bias, were coded pol-neg. Examples include: "biased media", "The media i.e. BBC and tabloids" "misinformation" and "Mainstream Media bias". However, accusations of media bias or control that explicitly reference antisemitic conspiracy theories were instead coded with other conspiracy theories as 8 – Nat ident, goals-loss.

Partisan-neg

Conversely, the partisan-neg code is used when individuals are negative about a specific political party or politician. Sometimes this is just the name of the party or individual (which in the context of the most important issue facing the country implies a negative interpretation), but these are also often accompanied by clearly negative statements. For example: "getting the tories OUT", "Keeping Jeremy Corbyn out of Downing Street!!", "Disposing of the Clown – Boris Johnson", "DUP being involved in forming a government", "useless Labur party". Partisan-neg is only used when a specific party or politician is explicitly named. Responses that insinuate a particular politician or party, but do not name them, are coded as pol-neg. Examples of this include: "Changing prime minister for someone truthful", "Corrupt government/prime minister" and "Corrupt dishonest government led by a habitual liar who is unfit to be PM" which are all coded as 4 – Pol-neg.

6. Societal divides

This code is used when respondents refer to division or a lack of cohesion in British society, but without making reference to either economic or cultural divides specifically. This includes references to regional division, eg "Widening gap between London and the rest of the country". Examples of responses coded this way include: "unity", "social cohesion", "Acceptance of each other's differences", "the break down of society", "healing a very divided country", "Division and lack of understanding".

7. Morals

Responses coded under morals tend to either refer to morals directly, or to issues generally considered under this grouping, e.g. "Declining moral standards", "ethics", "Lack of moral compass". It also includes responses referring specifically to the need for religious or spiritual guidance, eg "Disregard of God", "Turning away from Christian faith and values". This code is also used for non-criminal and non-religious moral behaviour that the respondent views as having a corrupting effect on society, for example "a general selfishness and concentration on money", "endemic self interest", "greed", "Lack of compassion and love", "selfishness".

8. Nat ident, goals-loss

This code is used where an individual is expressing concern about cultural change, sometimes to an extreme and prejudiced degree, but without direct reference to immigration. For example, some individuals just put "Islam", while others contextualised this: "Muslims wanting England to change to Islam. Must never happen!!!!". There was also sometimes a sense of nostalgia and loss: "Britain losing its identity". This code includes responses directly expressing opposition to Black Lives Matter: "BLM - it should be ALL INNOCENT LIVES MATTER, do not destroy British history", "BLM scum running riot", "BLM riots". However, responses that might be referencing Black Lives Matter in Wave 20 (which took place in June 2020), but do not name it specifically, are coded as 41 – Pol values – auth (e.g. "Civil unrest and

anarchic protests", "Demonstrations, thuggery & vandalism", "rioting and violence"). The 'nat ident, goals-loss' code also includes responses stating their opposition to alleged conspiracies, such as "a global agenda to force us into a one world government", "stopping the new world order" or "The Elite (Klaus Schwab from the World Economic Forum)". However, conspiracy theories explicitly about Covid-19 are coded as 48 – Coronavirus.

9. Racism/discrimination

In general, this code is used where individuals identify racism or discrimination directly as the most important issue facing the country. This includes discrimination against other marginalised groups, such as those with disabilities or immigrants. Examples include: "Intolerance", "Xenophobia", "Bigotry and misinformation", "Rising racism", "The mistreatment of the windrush generation", "Abuse of disabled people's human rights". This code also includes responses expressing support for Black Lives Matter or those for whom support/opposition is ambiguous. For example: "Black Lives Matter", "Racism and Black Lives Matter movement" and "Right wing and authoritarian responses to the BLM protests".

10. Welfare

This code is used when respondents mention either the welfare system or benefits generally, including responses such as "benefits", "Welfare state", "ATOS" etc. Note that as with most of the other codes, this can be either broadly positive or negative about the welfare state, and so includes responses such as "The attack on benefits" or "Persecuting those who rely on the welfare state", but also "scroungers" and "Benefits dependency".

11. Terrorism

Responses were coded this way if they mentioned terrorism directly (even if this was qualified eg "Possible terrorism" or "Islamic terrorism"), "extremism", the name of a terrorist group such as "ISIS" or a specific terrorist act, eg "Manchester bombing" or "Murder of female MP".

12. Immigration

If a respondent mentioned immigration or related issues then this code was used – except if they specifically referenced asylum or refugees, which is coded separately below. This includes responses simply saying "immigration" or "to many migrants", as well as qualifiers or related terms such as "Illegal immigration", "Uncontrolled immigration", "the cost of immigration", "ECONOMIC MIGRATION" and "control of our borders". It also includes responses that emphasise overpopulation, except where these make explicit reference to environmental concerns (which are coded as 40 – Environment), or to global overpopulation, which is coded as 45 – Other.

13. Asylum

This code was used when respondents specifically referenced asylum or refugees, whether using solely these particular words or in the context of a longer response, eg: "too many asylum seekers/immigrants coming into our country". In some cases this included those in support of refugees, eg "Fair deal for asylum seekers", "uk should be taking in more refugees".

14. Crime

When the respondent mentioned either "crime", "Anti-social behaviour" or specific crimes it was coded this way, eg "Killings", "Knife crime", "Fraud", "Gangs". In addition, references to "law", "law and order", "legal system" and "policing" were put under this code. Additionally, responses referencing "drugs" generally or specific drugs, eg "Cannabis use" were also coded this way.

15. Europe

Responses referencing Brexit, the EU and the EU referendum were put under this code, including those which referenced the consequences of Brexit, eg: "Industries leaving UK due to brexit". Where responses were primarily negative about politicians (even if this was in relation to Brexit), this was coded as 4 – Pol-neg.

16. Constitutional

This code was used for constitutional topics (excluding devolution and Scottish independence, which are coded separately), such as mentions of "constitution" or "constitutional change", calls for changes to the electoral system, abolition of the monarchy, Welsh independence, or around the West Lothian question, eg "English voting by English MP's". It also includes responses regarding Northern Ireland's future as part of the United Kingdom, and issues related to Northern Ireland's governance, such as the Good Friday Agreement. This code also includes complaints about the current electoral system, e.g. "Fair Voting system".

17. International trade

Responses focusing on trade or related terms were coded under this category, for example "Balance of Trade", "TRADE DEFICIT", "TTIP", "Cheap Beef Imports". This included references to post-Brexit trade deals, eg "Leaving the EU with trading arrangements in place", "Probable Trade agreement with US to import chlorinated chicken". This code is also used for answers where the respondent wants the UK to be less reliant on international trade and increase self-sufficiency, or concerns about which countries will supply the UK with essential goods and commodities, eg "Where to get energy. Definitely not Russia", "Country is reliant on too many other countries for energy and investment" or "UK trade deficit, and separately lack of UK self sufficiency (fuel, etc.), leaking money out of the country and diminishing UK wealth and power."

18. Devolution

This code was used where an individual specifically referenced devolution, either on its own or in reference to a specific constituent nation of the UK, eg "Devolution of power across the UK", "Devo Max".

19. Scot-ind

Conversely this code was used when an individual made specific reference to Scottish independence or related subjects, eg: "Scottish independence vote", "Preservation of the Union", "The fight for independence", "the 'yes' vote".

20. Constitution

This code is collapsed into code 16, and so is not present in the final data.

21. Foreign affairs

This is a residual code, which captures any responses relating to foreign affairs that are not specifically about war or defence, nor referencing Brexit or the EU. For example, "global instability", "Our relationship with other nations", "Trump" It also includes references to foreign aid, eg "Foreign aid costing us billions". With regards to the 2022 invasion of Ukraine, when respondents have said the word 'conflict', 'war' or 'invasion' it is coded as 22 – War, but if they, instead, only say words such as 'Putin', 'Ukraine' or 'Russia' without other context it has gone in foreign affairs.

22. War

This code is used for specific references to war or military intervention, eg "prospect of war", "world war 3", "The new war in Iraq", "The air strikes", "Nuclear war", "War in Ukraine", "Russia's invasion". It also includes references to the opposite, the need for peace, eg "world peace".

23. Defence

Responses which focus on either "Defence" or "Security", reference the funding of the military eg "Level of Armed Forces", or specific military spending eg "Decision on renewal of Trident", but do not mention war or conflict, are coded under this category. With regards to energy, food or fuel, responses on this topic that refer to their security are coded as defence. Examples include: "food and energy security", "Energy security" or "Making our country more resilient - security/energy wise".

24. Foreign emergency

This code is used when an individual references a foreign emergency that is not specifically about war, for example "Hong Kong", "Natural disasters" or "Genocide".

25. Domestic emergency

Relatedly this code is used when the respondent refers to a particular domestic emergency affecting Britain at the time. Examples include "Flooding", "storms" and "Grenfell Tower". It also includes respondents speculating on future potential emergencies, such as running out of energy or power blackouts in the wake of Russia's invasion of Ukraine.

26. Economy-general

This code is used for any response that refers to the economy in general, whether by simply saying "economy" or related terms such as "recession" or "Financial stability". This code also includes generic references to "supply chain issues" when there is no specific reference to what is being supplied. References to strikes and labour relations are under this code too. However, this code excludes responses that are more focused on the economic consequences of Brexit, which comes under code 15 – Europe, or the Covid-19 pandemic, which is given its own code (49 – Covid-economy). It also excludes more specific references to economic phenomena, such as unemployment and inflation, which are also coded separately as below.

27. Economy-personal

Conversely this code is used when the respondent focuses specifically on their own economic circumstances or that of their family. For example: "not being able to pay my bills", "family finances", "christmas debt", "The future prospects of my kids".

28. Unemployment

This category is used for issues relating to the labour market, so when the respondent mentioned "unemployment" directly, as well as "jobs" or simply "work", it was coded under this category. However, also included are responses that refer to the conditions of work, for example "Zero hours contracts", as well as references to labour shortages.

29. Taxation

This code is used for responses mentioning "taxation" generally, "high taxes" or specific taxes, eg "Inheritance Tax". In addition, references to "Tax avoidance" and related terms are also included here.

30. Debt/deficit

This code is used for any references to public debt or "the deficit", eg "National debt", "Government debt", "Debt Crisis". It also includes references to public waste or "overspending by Government". If a respondent just says "debt" with no other context, this code is used. References to personal debt is coded under 27 – Economy-personal above.

31. Inflation

Whenever a response focuses directly on inflation, eg "inflation and interest rate rise", this code is applied.

32. Living costs

Conversely, when the response is focused more on the cost of living, this code is used. Sometimes this phrase or variants of it are used, but the code also includes references to prices of essentials eg "the price of food", "cost of gas and electric" or "Utilities", as well as the impact of wages eg "low pay and rising prices" or "falling living standards".

33. Poverty

This code is used when the response either directly references poverty or related topics, such as "food banks" or "People suffering below the breadline".

34. Austerity

References to "austerity" directly, or cuts to public services more generally, are coded under this category. Example responses include: "Cuts", "Public Services being destroyed", "Reductions in public spending leading to lack of essential services", "cut backs at local government level".

35. Inequality

This code is used for mentions of "inequality" and related concepts, such as "the wealth divide", "the massively widening gap between rich and poor", "Creating a fair society", "the split between the haves and have nots", "The young generation being let down by baby boomers". Also coded here are references to regional inequality, eg "Inequality between London/SE and rest of UK".

36. Housing

All references to housing are put under this code, including responses such as "Lack of affordable housing", "house prices", "affordable social housing", "Housing bubble". Note that this includes references to homelessness, except where the respondent was very explicit about the relationship between poverty and homelessness, where this was coded as 33 – Poverty.

37. Social care

Where the respondent specifically said social care, or related topics such as "Care for the elderly", this code was used. This included references to other forms of state-funded care, such as for children or that for disabled people, as well as carer's allowance. Where respondents mentioned both health and social care, the response was coded by whichever was mentioned first.

38. Pensions/ageing

This code covers two main themes – any mentions of pensions specifically, and references to the effects of an ageing population, eg "Cost of aging population" or "OLD PEOPLE". It also included references to specific pensions issues, such as "WASPI Women".

39. Transport/infrastructure

This code was used when respondents mentioned either transport or infrastructure generally, but also specific types of infrastructure (eg "Lack of buses", "Railways", "pot holes on the road", "energy generation", "energy provisions"), or particular infrastructure projects ("wasting money on HS2").

40. Environment

References to the environment directly, or to climate change and its consequences, are put under this code. For example, this includes responses such as "Global warming", "Confronting climate change", "Destruction of countryside", "Environmental degradation", "Sustainability", "the decline of bees due to pesticide use". This category also includes responses that challenge the existence or importance of climate change. In addition, concerns about the effect of planning on the local environment are also coded here, eg "Building on greenbelt", "Fracking". While flooding is placed under domestic or foreign emergencies as appropriate, this code is used for references to flood prevention, or if referenced more generically as a result of climate change. Single word responses relating to "energy", "food" or "fuel" with no other context is placed in this category. Responses that worry where future energy sources will come from due to climate change concerns (eg "depleting oil supplies") go in this category, whereas general worries about where to procure energy supplies outside of the UK are coded as 17 — International trade.

41. Pol values - auth

This code – the first of those based on the political values scales – is used to code those responses that do not fit into the above policy or issue priorities, and are aligned with the authoritarian position on the social values axis. There are three main types of response coded this way. The first is issue-based, where the respondent references a political issue in line with authoritarian opinion: "The rise in identity politics", "Victim culture", "Political correctness gone mad", "Veganism". The second captures political tribalism, where the respondent negatively describes their perceived opposition: "Left liberalism – wokeness", "wokerati", "Left wing anarachists". The third more relates to outlook, demonstrating the authoritarian preference for hierarchy, order and tradition, and pessimism where this is lacking: "respect for authority", "social order", "Safety of all residents", "The importance of discipline", "social decline". Responses that say that there is a lack of respect for authority or from young people are placed in this category, eg "lack of discipline and respectfulness amongst children of school age", "No respect for authority and very poor leadership", "Respect for elders". However, when the response is a vaguer and does not specify who or what is being disrespected, or is lamenting the lack of mutual respect within society, the response is coded as 7 – Morals, eg "Lack of respect & care", "Lake of respect for each other", "Disregard and disrespect".

42. Pol values – liberal

This code is used similarly to 'Pol values – auth', but on the other side of the axis. In this way, related policy issues are responses such as "animal welfare", "state intrusion into privacy", "IP Bill", "Dignity in dying", "Protecting the BBC", "Internet neutrality". Tribal opposition is captured in responses like "Fascism", "Nationalism", "The rise of far-right groups such as Britain First", "jingoism", "alt right", "Populist nationalist authoritarianism". Finally, responses that more relate to the liberal outlook include "freedom", "Tolerance", "Access to justice", "Civil Liberties", "Freedom of speech", "Human rights", "peace and compassion".

43. Pol values – right

The next political values code captures those response that align with the right-wing pole of the economic values axis. Policy priorities mentioned put under this code include: "unions getting more power", "bbc licence fee", "Nanny state", "too much red tape", "Inefficient Government/Civil Service". Tribal opposition is represented by responses such as: "The evils of socialism" "Far Left", "Marxism", "Communists". While responses that more generally express this outlook include: "People's lack of responsibility", "Too much government", "Statism", "The Work Shy".

44. Pol values – left

The final political values code is for responses that sit on the left of the economic values axis. Policy or issues priorities mentioned that are coded this way include: "privatisation of public services", "Workers rights". While responses that are more tribally opposed to a group, ideology or identity coded like this are: "Capitalism", "Neo Liberalism", "corporatism", "Extreme Right Wing Views", "Banking Cartel", "The Bourgeoisie", "multi national companies". Finally, those responses placed in this category that reflect the left-wing economic outlook are: "Redistribution of wealth", "Social Justice", "Lack of empathy towards the less fortunate in society", "economic injustice".

45. Other

Any response that clearly mentioned a political issue or policy area but could not be placed in any of the previous categories was coded under this category.

46. Uncoded

Conversely, this code is used for those responses which cannot be coded as they are unintelligible, are excessively vague as to what aspect of politics they are getting at (eg "So many issues, not sure where to start", "attitudes", "our future"), do not relate to politics or society in any meaningful way or when it is impossible to choose between multiple possible codes.

47. Referendum unspecified

This code is used when the respondent refers to a referendum but it is not clear which one they are referencing, whether that for Scottish Independence, for leaving the EU, or another.

48. Coronavirus

This code is used from wave 20 onwards for all references to Covid-19, except those where the primary focus is on the economic effects of the pandemic. Examples include: "Coronavirus pandemic", "Covid-19", "Track, test and isolate to drastically reduce Covid 19", "People ignoring self distancing". Indirect references to Coronavirus, its effects, the response to it and its aftermath are also coded this way. This includes "getting everything back up and running", "getting freedom back in this country", "Getting life back to normal", "Loss of personal freedom", "travelling abroad" and "the fact that thousands of Indians and Pakistanis havebeen allowed into the country without being tested, therefore bringing the virus into the country". Responses that downplay the importance of Covid-19 or suggest that it is a conspiracy (e.g. "the plandemic") are also coded here.

49. Covid-economy

This code was also introduced in wave 20 to capture concern about the impact of the Covid-19 pandemic and the subsequent policy response on the economy. Examples include: "Economy during coronavirus", "Business failure due covid19", "Finding a way to protect health without killing the economy", "Managing the balance of the economy and Coronavirus", "Furlough scheme/covid".

50. Gender/sexuality/family

This code is used for references to gender, sexuality or family issues, regardless of the political perspective of the response. Specific issues in this code include abortion, LGBT+ issues, feminist and anti-feminist perspectives, and the role and quality of contemporary family life. Examples include: "Abortion are too easy to access", "Sex is male and female", "Transgender ideology", The patriarchy", "Rape culture", "Gender Discrimination against men", "homophobia", "affecting me, it would be transphobia", "family breakdown", "marriage and the family" and "parental role and responsibilities". Note, responses about 'WASPI' women's pensions are coded as ageing/pensions. With regards to childcare, just the response 'childcare' is in the social care category, and responses about its cost (eg "cost of childcare") are in the living costs category.

	small_mii_cat		mii_cat
1	Europe	15	Europe
2	Immigration	12	- Immigration
		26	Economy-general
		27	Economy-personal
		28	Unemployment
3	Economy	29	Taxation
		30	Debt/deficit
		31	Inflation
		32	Living costs
		1	Health
4	Health	48	Coronavirus
		49	COVID-economy
5	Terrorism	11	Terrorism
		33	Poverty
7	Inequality	35	Inequality
		36	Housing
8	Environment	40	Environment
		2	Education
		10	Welfare
9	Austerity/spending	34	Austerity
		37	Social care
		38	Pensions/ageing
		4	Pol-neg
10	Negativity	5	Partisan-neg
			Societal divides
		7	Morals
		8	Nat ident, goals loss
		9	Racism/discrimination
		14	Crime
11	Other lib-auth	21	Foreign affairs
11	Other lib-auth	22	War
		23	Defence
		41	Pol values-auth
		42	Pol values-liberal
		50	Gender/sexuality/family
12	Other left-right	43	Pol values-right
12	Other left-fight	44	Pol values-left
		16	Consitutional
		17	International trade
		18	Devolution
13	Othor	19	Scot-ind
12	Other	24	Foreign emergency
		25	Domestic emergency
		45	Other
		47	Referendum unspecified
	NA	46	Uncoded

	LRAL_mii_cat		mii_cat
		1	 Health
		2	Education
		10	Welfare
		26	Economy-general
		27	Economy-personal
		28	Unemployment
		29	Taxation
		30	Debt/deficit
		31	Inflation
	l fe Di la l	32	Living costs
1	Left-Right values	33	Poverty
		34	Austerity
		35	Inequality
		36	Housing
		37	Social care
		38	Pensions/ageing
		39	Transport/infrastructure
		43	Pol values-right
		44	Pol values-left
		49	COVID-economy
		7	Morals
		8	Nat ident, goals loss
		9	Racism/discrimination
		11	Terrorism
2		12	Immigration
		13	Asylum
		14	Crime
	Lib-auth values	15	Europe
		21	Foreign affairs
		22	War
		23	Defence
		40	Environment
		41	Pol values-auth
		42	Pol values-liberal
		50	Gender/sexuality/family
		4	Pol-neg
3	General-negativity	5	Partisan-neg
		6	Societal divides
		3	Election outcome
4		16	Consitutional
		17	International trade
		18	Devolution
	Othor	19	Scot-ind
	Other -	24	Foreign emergency
		25	Domestic emergency
		45	Other
		47	Referendum unspecified
		48	Coronavirus
	NA	46	Uncoded

country

eligible Cre			Created
Со	des	respondent's country	
		England Scotland	
		Wales	

Eligible

eligible

eligible	MULTI	PLE CHOICE W1W8W14W15W16W17W21
Are you a citizen of any of	the fo	lowing?
ukCitizen		The United Kingdom (Great Britain and Northern Ireland)
euCitizen		Any member state of the European Union
commonwealthCitizen		Any commonwealth country
otherCitizen		Any other country

W1W8W14W15W16W17W21

Are you a citizen of any of the following?		
ukCitizen		The United Kingdom (Great Britain and Northern Ireland)
irishCitizen		The Republic of Ireland
maltacyprusCitizen		Malta or Cyprus
euCitizen		Any other member state of the European Union
commonwealthCitizen		Any commonwealth country
otherCitizen		Any other country

MULTIPLE CHOICE

leavetoremain if eligiblenew not 1 in eligiblenew and not 2 in eligiblenew

eligiblenew

SINGLE CHOICE W22W23W24W25

W22W23W24W25

Do you have leave to enter or remain in the UK (sometimes referred to as settled or pre-settled status)?

1	0	Yes
0	0	No
99 99	0	Don't know

mii

SINGLE CHOICE

ALL WAVES

As far as you're concerned, what is the SINGLE MOST important issue facing the country at the present time?

- o (open [MII_text])
- ² o None
- ³ O Don't know

mii_cat

mii_cat ALL WAVES

Manually coded responses from MII_text (most important issue).

- o Health
- ² O Education
- 3 O Election outcome
- 4 o Pol-neg
- o Partisan-neg
- O Societal divides
- 7 o Morals
- 8 O Nat ident, goals loss
- 9 O Racism/discrimination
- o Welfare
- 11 O Terrorism
- 12 O Immigration
- 13 O Asylum
- 14 O Crime
- o Europe
- 16 O Consitutional
- o International trade
- 18 O Devolution
- o Scot-ind
- ²¹ O Foreign affairs
- 22 o War
- o Defence
- ²⁴ O Foreign emergency

- ²⁵ O Domestic emergency
- ²⁶ O Economy-general
- ²⁷ O Economy-personal
- ²⁸ O Unemployment
- ²⁹ O Taxation
- o Debt/deficit
- o Inflation
- o Living costs
- o Poverty
- o Austerity
- o Inequality
- 36 O Housing
- o Social care
- ³⁸ O Pensions/ageing
- ³⁹ O Transport/infrastructure
- 40 O Environment
- o Pol values-auth
- o Pol values-liberal
- o Pol values-right
- 44 O Pol values-left
- 45 O Other
- o Uncoded
- o Referendum unspecified
- 48 O Coronavirus
- o COVID-economy
- 50 O Gender/sexuality/family

small_mii_cat

small_mii_cat

Manually coded and collapsed responses from mii_cat.

- o Europe
- ² O Immigration
- 3 O Economy
- 4 o Health
- 5 O Terrorism
- ⁷ O Inequality
- 8 o Environment
- 9 O Austerity/spending
- 10 O Negativity
- o Other lib-auth
- o Other left-right
- o Other

LRAL_mii_cat

LRAL_mii_cat

ALL WAVES

Manually coded political values dimension of MII response, collapsed from mii_cat.

- o Left-right
- ² O Lib-auth
- 3 O General-negativity
- 4 o Other

ALL WAVES

bestOnMII

Don't know

bestOnMII- Show if MII==1 SINGLE CHOICE **ALL WAVES** Which party is best able to handle this issue? O No party is best able to handle this issue Conservative o Labour Liberal Democrat o Scottish National Party (SNP) if Show if country==2 country==2 o Plaid Cymru if country==3 Show if country==3 United Kingdom Independence Party (UKIP) Green Party British National Party (BNP) Change UK – The Independent Group W15W16 o Brexit Party/Reform UK W16W17W18W19W20W21W22W23W24W25 Other party (open [bestOnMIIOth])

Module: generalElection

turnoutUKGeneral

turnoutUKGeneral

SINGLE W1W2W3W4W5W10W11W12W15W16W17W18
CHOICE W20W21W22W23W25

Many people don't vote in elections these days. If there were a UK General Election tomorrow\$turnoutText, how likely is it that you would vote? (W1W2W3W4W10)

Many people don't vote in elections these days. The UK General Election is being held on May 7th. How likely is it that you will vote? (W5)

Now thinking about UK General Elections. If there were a UK General Election tomorrow, how likely is it that you would vote? (W15W16W20W21W22W23W25)

Many people don't vote in elections these days. The UK General Election is being held on December 12th. How likely is it that you will vote? (W17W18)

- O Very likely that I would vote
- ^⁴ o Fairly likely
- Neither likely nor unlikely
- ² o Fairly unlikely
- O Very unlikely that I would vote
- 99 O Don't know

decidedVote

decidedVote

SINGLE CHOICE

W4W5W11W12W17W18

If you do vote in the General Election, have you decided which party you will vote for, or haven't you decided yet?

- ¹ O Yes, decided
- ² O No, not decided yet
- ³ O Will not vote
- 99 O Don't know

genElecTurnoutRetro

SINGLE CHOICE W6W7W13W18W19

Talking to people about the General Election on May 7th, we have found that a lot of people didn't manage to vote. How about you — did you manage to vote in the General Election?

- ¹ O Yes, voted
- o No, did not vote
- 99 O Don't know

earlyElecSupport

SINGLE CHOICE

W11

Do you support or oppose the decision to call an early general election?

- ¹ O Strongly oppose
- o Oppose
- ³ O Neither oppose nor support
- ⁴ O Support
- ^⁵ o Strongly support
- 99 O Don't know

general Election Vote

W1W2W3W4W5W6W8W10W11W12W13W14W15W16W17W18 generalElectionVote SINGLE CHOICE W19W20W21W22W23W24W25 And if there were a UK General Election tomorrow, which party would you vote for? (W1W2W3W4W15W16W20W21W22W23W25) If there were a UK General Election tomorrow, which party would you vote for? (W24) Which party is that? (W5W17W18) Which party did you vote for? (W6W19) I would not vote o Conservative o Labour Liberal Democrat Scottish National Party (SNP) Show if country==2 o Plaid Cymru Show if country==3 United Kingdom Independence Party (UKIP) o Green Party British National Party (BNP) Change UK – The Independent Group (W16) Brexit Party/Reform UK (W16W17W18W19W20W22W23W24W25) o Reform UK (W21)

Independent Candidate (W17W18W19W22W23)

Other (open [generalElectionVoteOth1])

Don't know

generalElectionVoteTIG

generalElectionVoteTIG			SINGLE CHOICE	W15			
And if there were a UK General Election tomorrow, which party would you vote for?							
0	0	I would not vote					
1	0	Conservative					
2	0	Labour					
3	0	Liberal Democrat					
4	0	Scottish National Party (SNP)	Show if country==2	<u>)</u>			
5	0	Plaid Cymru	Show if country==3	3			
6	0	United Kingdom Independence Party (UKIP)					
7	0	Green Party					
11	0	The Independent Group					
9	0	Other (open [generalElectionVoteOth1TIG])					
99 99	0	Don't know					

regretsIHaveAFew

SINGLE CHOICE

W6 W13W19

Do you have any regrets about how you voted in the general election?

- o Yes
- ° 0 No
- 99 O Don't know

votingWish if regretsIHaveAFew==1

SINGLE CHOICE

W6W13W19

How do you wish you had voted?

- ¹ o Conservative
- ² O Labour
- ³ O Liberal Democrat
- Scottish National Party (SNP)

Show if country==2

o Plaid Cymru

Show if country==3

- O United Kingdom Independence Party (UKIP)
- ⁷ O Green Party
- 8 O British National Party (BNP)
- Other (open [generalElectionVoteOth1])
- ¹² O Brexit Party/Reform UK W19
- ¹³ O An independent candidate W19
- 99 O Don't know

regretsIHaveAFewEU

SINGLE CHOICE

W9W10W11W14W15W16W

17

If you voted in the EU referendum on 23rd June 2016, do you have any regrets about how you voted?

Thinking back to the 2016 Brexit referendum, if you voted in the EU referendum in 2016, do you have any regrets about how you voted? W16

- o Yes
- ° o No
- ³ O I did not vote
- 99 O Don't know

reasonForVote

reasonForVote

W6W13W1

SINGLE CHOICE

9

Which one of the reasons on this card comes closest to the main reason you voted for the party you chose?

Which one of the following reasons comes closest to the main reason you voted for the party you chose? W19

- ¹ O I always vote that way
- ² O I thought it was the best party
- ³ O I thought that party had the best candidate
- ⁴ O I really preferred another party but it had no chance of winning in this constituency
- Other [ReasonForvoteOth]
- o None of these
- 99 O Don't know

partyPreferred if reasonForVote in [4]

SINGLE CHOICE W13W19

Which party did you really prefer?

- ¹ O Conservative
- ² O Labour
- ³ O Liberal Democrat
- o SNP if country==2
- ⁵ O Plaid Cymru if country==3
- ¹² O Brexit Party/Reform UK
- ⁷ O Green Party
- 6 O UKIP
- ⁹ O Other [partyPreferredOth open]
- 99 O Don't know

voteMethod

voteMethod SINGLE CHOICE W6W19

Thinking back to Election Day, which of the following describes how you cast your ballot?

voteMethod _1	0	I voted by post
voteMethod _2	0	I visited the polling station on my own
voteMethod _3	0	I visited the polling station with another person who voted
voteMethod _4	0	I visited the polling station with someone who did NOT vote
voteMethod _5	0	Someone else voted for me (proxy voting)
voteMethod _99	0	Don't know

voteMethod SINGLE CHOICE W9

How did you cast your vote in the EU referendum? W9

- o In person
- o By post
- o By proxy (someone else voted on my behalf)
- 9999 O Don't know

voteMethod SINGLE CHOICE W13

Thinking back to Election Day, which of the following describes how you cast your ballot?

- o I voted by post
- o I visited the polling station on my own
- o I visited the polling station with someone
- Someone else voted for me (proxy voting)
- 9999 o Don't know

voteMethodb if localTurnoutRetro==1

SINGLE CHOICE

W25

Thinking back to Election Day, which of the following describes how you cast your ballot?

- O I voted by post
- o I visited the polling station
- Someone else voted for me (proxy voting)
- 9999 o Don't know

	- · · · ·			ıtRetro	4
			IIIZAAI		
		1919			

SINGLE CHOICE

W25

Were you asked for voter identification before you voted?

o Yes

o No

o Don't know/don't remember

attemptTurnout if localTurnoutRetro==0

SINGLE CHOICE

W25

Did you go to the polling station to try to vote in the local elections on May 4th?

1	0	Yes
	0	162

o No

9 O Don't know/don't remember

reasonForTurnaway if attemptTurnout==1

{multiple order=randomize}

W25

Why were you not able to vote at the polling station?

reasonForTurnaway_1	Couldn't find name on electoral register
reasonForTurnaway_2	Didn't have valid voter identification
reasonForTurnaway_3	My voter identification was not accepted
reasonForTurnaway_4	Polling station was not open
reasonForTurnaway_5	Another reason
reasonForTurnaway_1	None of these
reasonForTurnaway_9	9 Don't know
¹ o Yes	
o No	
⁹⁹⁹⁹ o Don't know	v

reasonNonVoter if localTurnoutRetro==0

{single order=randomize}

W25

What is the main reason you did not vote?

O I forgot I was not interested I was too busy I didn't like any of the choices I was not registered to vote I didn't have the correct photographic identification I was away at the time I was unwell / I have a disability that made it impossible to vote I couldn't get to the polling state/vote by post The weather was too bad to go and vote The queue to vote was too long I was not allowed to vote at the polls, even though I tried I requested but did not receive a postal ballot I requested but could not vote by proxy I did not know where to vote I did not feel I know enough about the choices Prefer not to say			
O I was too busy I didn't like any of the choices I was not registered to vote I was not registered to vote I was away at the time I was away at the time I was unwell / I have a disability that made it impossible to vote I couldn't get to the polling state/vote by post The weather was too bad to go and vote The queue to vote was too long I was not allowed to vote at the polls, even though I tried I requested but did not receive a postal ballot I requested but could not vote by proxy I did not know where to vote I did not feel I know enough about the choices Other	1	0	I forgot
O I didn't like any of the choices I was not registered to vote I didn't have the correct photographic identification I was away at the time I was unwell / I have a disability that made it impossible to vote I couldn't get to the polling state/vote by post The weather was too bad to go and vote The queue to vote was too long I was not allowed to vote at the polls, even though I tried I requested but did not receive a postal ballot I requested but could not vote by proxy I did not know where to vote I did not feel I know enough about the choices Other	2	0	I was not interested
O I was not registered to vote O I didn't have the correct photographic identification O I was away at the time O I was unwell / I have a disability that made it impossible to vote O I couldn't get to the polling state/vote by post O The weather was too bad to go and vote O The queue to vote was too long O I was not allowed to vote at the polls, even though I tried O I requested but did not receive a postal ballot O I requested but could not vote by proxy O I did not know where to vote O I did not feel I know enough about the choices O Other	3	0	I was too busy
o I didn't have the correct photographic identification I was away at the time I was unwell / I have a disability that made it impossible to vote I couldn't get to the polling state/vote by post The weather was too bad to go and vote The queue to vote was too long I was not allowed to vote at the polls, even though I tried I requested but did not receive a postal ballot I requested but could not vote by proxy I did not know where to vote I did not feel I know enough about the choices Other	1	0	I didn't like any of the choices
I was away at the time I was unwell / I have a disability that made it impossible to vote I couldn't get to the polling state/vote by post The weather was too bad to go and vote The queue to vote was too long I was not allowed to vote at the polls, even though I tried I requested but did not receive a postal ballot I requested but could not vote by proxy I did not know where to vote I did not feel I know enough about the choices Other	5	0	I was not registered to vote
O I was unwell / I have a disability that made it impossible to vote O I couldn't get to the polling state/vote by post O The weather was too bad to go and vote O The queue to vote was too long O I was not allowed to vote at the polls, even though I tried O I requested but did not receive a postal ballot O I requested but could not vote by proxy O I did not know where to vote O I did not feel I know enough about the choices O Other	5	0	I didn't have the correct photographic identification
O I couldn't get to the polling state/vote by post The weather was too bad to go and vote The queue to vote was too long I was not allowed to vote at the polls, even though I tried I requested but did not receive a postal ballot I requested but could not vote by proxy I did not know where to vote I did not feel I know enough about the choices O Other	7	0	I was away at the time
The weather was too bad to go and vote The queue to vote was too long I was not allowed to vote at the polls, even though I tried I requested but did not receive a postal ballot I requested but could not vote by proxy I did not know where to vote I did not feel I know enough about the choices Other	3	0	I was unwell / I have a disability that made it impossible to vote
The queue to vote was too long I was not allowed to vote at the polls, even though I tried I requested but did not receive a postal ballot I requested but could not vote by proxy I did not know where to vote I did not feel I know enough about the choices Other)	0	I couldn't get to the polling state/vote by post
I was not allowed to vote at the polls, even though I tried I requested but did not receive a postal ballot I requested but could not vote by proxy I did not know where to vote I did not feel I know enough about the choices Other	.0	0	The weather was too bad to go and vote
O I requested but did not receive a postal ballot I requested but could not vote by proxy I did not know where to vote I did not feel I know enough about the choices Other	.1	0	The queue to vote was too long
O I requested but could not vote by proxy I did not know where to vote I did not feel I know enough about the choices O Other	.2	0	I was not allowed to vote at the polls, even though I tried
o I did not know where to vote I did not feel I know enough about the choices Other	.3	0	I requested but did not receive a postal ballot
o I did not feel I know enough about the choices Other	L4	0	I requested but could not vote by proxy
O Other	.5	0	I did not know where to vote
	16	0	I did not feel I know enough about the choices
1998 O Prefer not to say	.7	0	Other
,	1998	0	Prefer not to say

general Election Vote Squeeze

generalElectionVoteSqueeze if decidedVote in [2,9999]

SINGLE

CHOICE W5W17W18

Which party do you think you are most likely to vote for?

- o I would not vote
- ¹ O Conservative
- o Labour
- o Liberal Democrat
- Scottish National Party (SNP)

Show if country==2

o Plaid Cymru

Show if country==3

- O United Kingdom Independence Party (UKIP)
- ⁷ O Green Party
- 8 O British National Party (BNP)
- Other (open [generalElectionVoteOthwish])
- ¹² O Brexit Party/Reform UK (W17W18)
- Independent Candidate (W17W18) (open [generalElectionSqueezeInd])
- 99 O Don't know

generalElecCertainty

generalElecCertainty- Show if generalElectionVote in [1,2,3,4,5,6,7,8,9]

W1W2W3W4W5W11W W17W

SCALE 12 18

You said that you would be most likely to vote for \$generalElectionVotetext in a General Election. How certain are you that you would vote for this party?

max 7 min 1 dk 9999

generalElecCertainty2

generalElecCertainty2 if generalElectionVoteSqueeze in [1,2,3,4,5,6,7,8,9,11,12,13] and getsNewPlayground==1]{scale 1 7 dk = 1 dk_text="Don't know"}

SCALE W17W18

You said that you would be most likely to vote for \$generalElectionVotetext2 in the General Election. How certain are you that you would vote for this party?

max 7 min 1 dk 9999

partydiffconlab

partydiffconlab

SINGLE CHOICE

W5W11W14W15W16W17

Considering everything the Conservative and Labour Parties stand for, would you say that:

- ¹ O There is a great difference between them
- ² O There is some difference
- ³ O There is not much difference between them
- 99 O Don't know

best Leader Campaign

bestLeaderCampaign

SINGLE CHOICE

W5W6

Thinking overall about how the party leaders are performing during the election campaign, which party leader do you think is performing best so far? (W5)

Thinking overall about how the party leaders performed during the election campaign, which party leader do you think performed best? (W6)

1	0	David Cameron
2	0	Ed Miliband
3	0	Nick Clegg
4	0	Nicola Sturgeon (Scotland only)
5	0	Leanne Wood (Wales only)
6	0	Nigel Farage
7	0	Natalie Bennett
0	0	None/no leader
10	0	All leaders equally good
99 99	0	Don't know

worst Leader Campaign

worstLeaderCampaign

SINGLE CHOICE

W5W6

And, overall, which party leader do you think has performed worst during the election campaign thus far? (W5)

And, overall, which party leader do you think performed worst during the election campaign? (W6)

1	0	David Cameron
2	0	Ed Miliband
3	0	Nick Clegg
4	0	Nicola Sturgeon (Scotland only)
5	0	Leanne Wood (Wales only)
6	0	Nigel Farage
7	0	Natalie Bennett
0	0	None/no leader
10	0	All leaders equally good
99 99	0	Don't know

debateOneWatch

debateOneWatch

W5W8W12W

SINGLE CHOICE

18

Did you see or hear all or part of the **first** nationally televised debate among the seven party leaders that was held on April 2nd?

Did you see or hear all or part of the nationally televised debate between Boris Johnson and Jeremy Corbyn that was held on 19th November on ITV? W18

- ¹ o Yes
- ° 0 No
- 99 O Don't know

debateTwoWatch

debateTwoWatch

SINGLE CHOICE W5W8W12

W18

Did you see or hear all or part of the **second** nationally televised debate among the five party leaders that was held on April 16th? W5

Did you see or hear all or part of the nationally televised Question Time Leaders Special debate between Boris Johnson, Jeremy Corbyn, Jo Swinson and Nicola Sturgeon that was held on 22nd November on the BBC? W18

- ¹ o Yes
- ° o No
- 99 O Don't know

1	0	Yes
0	0	No
99 99	0	Don't know

Did you see or hear all or part of the nationally televised debate on climate change between Jeremy Corbyn, Jo Swinson, Nicola Sturgeon, Adam Price and Sian Berry that was held on 28th November on

debateThreeWatch

debateClimateWatch

Channel 4?

debateThreeWatch

SINGLE CHOICE W5W8W12

SINGLE CHOICE

W18

Did you see or hear all or part of the nationally televised interviews with the three party leaders (David Cameron, Ed Miliband and Nick Clegg) that was broadcast on April 30th?

1	0	Yes
0	0	No
		Don't know

debateFourWatch

de	bateFourWa	tch	
\mathbf{u}	Dutel oul vva		

SINGLE CHOICE

W18

Did you see or hear all or part of the nationally televised debate between Rishi Sunak, Richard Burgon, Jo Swinson, Nicola Sturgeon, Adam Price, Sian Berry and Nigel Farage that was held on 1st December on ITV?

1	0	Yes

° o No

99 O Don't know

debateSixWatch

debateSixWatch

SINGLE CHOICE

W18

Did you see or hear all or part of the nationally televised debate between Boris Johnson and Jeremy Corbyn that was held on 6th November on the BBC?

¹ o Yes

° o No

99 O Don't know

polPrefer DYNGRID W5W6W18

How much do you agree or disagree with the following statement?

Rowo	rder	randomize	
ROWS polPreferToFight		•	ticians in the UK are more concerned with fighting each other than the public interest.
COLU	MNS		
1	0		Strongly disagree
2	0		Disagree
3	0		Neither agree nor disagree
4	0		Agree

Strongly agree

Don't know

9999

campaignTone

DYNGRID

W5W6W12W18

In their campaigns political parties can focus on criticising the policies and personalities of other parties, or they can focus on putting forward their own policies and personalities. What is, in your view, the focus of the campaign of each of the following parties?

Roworder randomize

ROWS

conTone Conservatives

labTone Labour

IdTone Liberal Democrats

snpTone SNP if country==2

pcTone Plaid Cymru if country==3

ukipTone UKIP

grnTone Greens

brexitTone Brexit Party/Reform UK

COLUMNS

- 1 O 1 Focuses mainly on criticising other parties
- 2 0 2
- 3 0 3
- 4 0 4
- 5 O 5 Focuses mainly on putting forward their own policies and personalities
- 9999 O Don't know

bringTogether SINGLE W18

Do you think that the election campaign will bring together people who have different political views or will it drive them apart?

COLUMNS

- ¹ O Bring people together
- o Drive them apart
- 99 O Don't know

campaignGoing

GRID

W18

How well do you think each of the following parties' election campaigns are going?

Roworder

randomize

ROWS

conCampaignGoing Conservatives

labCampaignGoing Labour

IdCampaignGoing Liberal Democrats

brexitCampaignGoing Brexit Party/Reform UK

COLUMNS

Very badly

o Badly

Neither well nor badly

o Well

o Very well

9999 O Don't know

Module: postvote

postalapply

postalapply

SINGLE CHOICE W5W8W12W17

It is possible to vote by post in UK general elections. Have you applied for a postal vote for the upcoming general election on May 7^{th} ? W5W8W12

It is possible to vote by post in UK general elections. Have you applied for a postal vote for the upcoming general election on December 12th? W17

- ¹ o Yes
- ° o No
- 99 O Don't know

postalTurnout

Postalapply if postalapply==1

SINGLE CHOICE

W5W8W12W17

And have you already voted (by post)?

- ¹ O Yes
- 99 O Don't know

general Election Vote Post

generalElectionVotePost if postalTurnout==1

SINGLE CHOICE W5W12W17

Which party did you vote for?

•	0	I	would	not	vote

- ¹ O Conservative
- ² O Labour
- ³ O Liberal Democrat
- Scottish National Party (SNP)

Show if country==2

o Plaid Cymru

Show if country==3

- United Kingdom Independence Party (UKIP)
- ⁷ O Green Party
- 8 O British National Party (BNP)
- O Other (open [generalElectionVoteOth1])
- o Brexit Party/Reform UK W17
- An independent candidate (open [generalElectionVotePostInd]) W17
- 99 O Don't know

Module: partyldmod

partyld

partyld SINGLE CHOICE ALL WAVES

Generally speaking, do you think of yourself as Labour, Conservative, Liberal Democrat or what?

- ¹ O Conservative
- ² O Labour
- 3 O Liberal Democrat
- Scottish National Party (SNP) if country==2

Show if country==2

O Plaid Cymru if country==3

Show if country==3

- United Kingdom Independence Party (UKIP)
 W1W2W3W4W5W6W7W8W9W10W11W12W13W14W15W16W17W18W19
- ⁷ O Green Party
- British National Party (BNP)
 W1W2W3W4W5W6
- O Change UK The Independent Group W16
- ¹² O Brexit Party W16W17W18W19W20
- o Reform UK W21W22W23W24W25
- Other party (open [partyldOth1])
- ¹⁰ O No None
- 99 O Don't know

partyldTIG

Don't know

partyld1TIG W15 SINGLE CHOICE Generally speaking, do you think of yourself as Labour, Conservative, Liberal Democrat or what? o Conservative o Labour o Liberal Democrat Scottish National Party (SNP) Show if country==2 o Plaid Cymru Show if country==3 United Kingdom Independence Party (UKIP) o Green Party o The Independent Group Other party (open [partyIdOth1TIG]) o No-None

partyIdANES if pidversion ==1

SINGLE CHOICE

W16

Generally speaking, do you usually think of yourself as Conservative, Labour, an independent, or what?

Conservative

Labour

Liberal Democrat

Show if country==2

Plaid Cymru
Show if country==3

United Kingdom Independence Party (UKIP)

Green Party

Change UK – The Independent Group

Brexit Party/Reform UK

Other

No preference
An independent

pic	aany	/CSES if pidversion==2	SINGLE CHOICE	W16
Do	you	u usually think of yourself as close to a	ny particular party?	
_				
1	0	Yes		
2	0	No		
99 99	0	Don't know		

pidsqueezeBSA if pidanyBSA in [2,99]

SINGLE CHOICE

W16

Do you think of yourself as a little closer to one political party than to the others?

- o Yes
- ² o No
- 99 99 O Don't know

partyIdBSA if pidanyBSA==1
or pidsqueezeBSA==1

SINGLE CHOICE

W16

Which party is that?

- ¹ O Conservative
- ² O Labour
- o Liberal Democrat
- O Scottish National Party (SNP)

Show if country==2

o Plaid Cymru

Show if country==3

- O United Kingdom Independence Party (UKIP)
- ⁷ O Green Party
- ¹¹ O Change UK The Independent Group
- ¹² O Brexit Party/Reform UK
- 9 O Other party (open [partyIdOth1])
- ¹⁰ O No None
- 99 O Don't know

partyldCSES if	
pidanyCSES==1 or	
pidsqueezeCSES==1]	

SINGLE CHOICE

W16

Which party do you feel closest to?

- ¹ o Conservative
- ² O Labour
- ³ O Liberal Democrat
- O Scottish National Party (SNP)

Show if country==2

⁵ O Plaid Cymru

Show if country==3

- ⁶ O United Kingdom Independence Party (UKIP)
- ⁷ O Green Party
- O Change UK The Independent Group
- ¹² O Brexit Party/Reform UK
- O Other party (open [partyldOth1])
- ¹⁰ O No party None
- 99 O Don't know

French version partyld4pt if pidversion ==4

SINGLE CHOICE

W16

Even if you don't always support them in every election, which party do you feel closest to?

Conservative
Labour
Labour

Liberal Democrat

Scottish National Party (SNP)

Plaid Cymru

No green Party

Change UK – The Independent Group

Practice of the party (Other party (Open [partyIdOth1])

No party – None

Don't know

German version partyld5pt if pidversion==5

Don't know

SINGLE CHOICE

W16

Many people in Britain feel close to a particular political party for a longer period of time even if they occasionally vote for another party. What about you? In general terms, do you feel attached to a particular political party? And if so, which one?

1	0	Conservative	
2	0	Labour	
3	0	Liberal Democrat	
4	0	Scottish National Party (SNP)	Show if country==2
5	0	Plaid Cymru	Show if country==3
6	0	United Kingdom Independence Party (UKIP)	
7	0	Green Party	
11	0	Change UK – The Independent Group W16	
12	0	Brexit Party/Reform UK W16W17	
9	0	Other party (open [partyldOth1])	
10	0	No – None	

partyIdSqueeze

o No – None

Don't know

partyldSqueeze- Show if partyld in [10,9999] **SINGLE** CHOICE **WAVES** Do you generally think of yourself as a little closer to one of the parties than the others? If yes, which party? Conservative o Labour o Liberal Democrat Scottish National Party (SNP) Show if country==2 o Plaid Cymru Show if country==3 United Kingdom Independence Party (UKIP) W1W2W3W4W5W6W7W8W9W10W11W12W13W14W15W16W17W18W19 o Green Party British National Party (BNP) W1W2W3W4W5W6 Change UK – The Independent Group (W16) o Brexit Party (W16W17W18W19W20) o Reform UK W21W22W23W24W25 Other (open [partyldSqueezeOth1])

ALL

partyldSqueeze1TIG

Other (open [partyldSqueezeOth1TIG])

o No – None

Don't know

partyldSqueeze1TIG- Show if partyldTIG in **SINGLE** [10,9999] CHOICE Do you generally think of yourself as a little closer to one of the parties than the others? If yes, which party? o Conservative o Labour o Liberal Democrat Scottish National Party (SNP) Show if country==2 Show if country==3 o Plaid Cymru United Kingdom Independence Party (UKIP) o Green Party The Independent Group

W

15

pidsqueezeCSES if	
pidanyCSES in [2,99]]	

SINGLE CHOICE

W16

Do you feel yourself a little closer to one of the political parties than the others?

- ¹ o Yes
- ² O No
- 99 O Don't know

partyldStrength

partyldStrength- Show if (partyld in [1,2,3,4,5,6,7,9, 11, 12] or partyldSqueeze in [1,2,3,4,5,6,7,9, 11,12])

SINGLE CHOICE

ALL WAVES

Would you call yourself very strong, fairly strong, or not very strong \$party?

- ¹ O Very strong
- ² o Fairly strong
- 3 O Not very strong
- 99 O Don't know

pidstrengthANES - Show if (partyldANES in [1,2,3,4,5,6,7,11, 12]

SINGLE CHOICE

W 16

Would you call yourself strong \$partyANES or not very strong \$partyANES?

- o Strong
- Not very strong
- Don't know

pidstrengthCSES if partyIdCSES in [1,2,3,4,5,6,7,8,9,11,12]

SINGLE CHOICE

Do you feel very close to this party, somewhat close, or not very close?

- o Very close
- Somewhat close
- Not very close
- 99 O Don't know

16

pidstrengthBSA if partyIdBSA in [1,2,3,4,5,6,7,8,9,11,12]

SINGLE CHOICE

W 16

Would you call yourself very strong \$partyBSA, fairly strong, or not very strong?

- Very strong \$partyBSA
- o Fairly strong
- Not very strong
- Don't know

French version

W

pidstrength4 if partyld4pt in [1,2,3,4,5,6,7,8,9,11,12]

SINGLE CHOICE

16

Would you say that you are usually very close, fairly close, not very close, or not close at all to this party?

- o Very close
- Fairly close
- Not very close
- Not close at all
- Don't know

German version

pidstrength5 if partyId5pt in [1,2,3,4,5,6,7,8,9,11,12]

SINGLE CHOICE

W 16

All in all, how strongly or weakly attached are you to this party?

- ⁵ O Very strongly
- ⁴ o Strongly
- Moderately
- ² o Weakly
- ¹ O Very weakly
- 99 O Don't know

electionInterest

electionInterest

W4W5W6W11W12W13W17W

SINGLE CHOICE

18

How interested are you in the General Election that will be held on May 7th this year? (W4W5) How interested were you in the General Election that was held on May 7th this year? (W6) How interested are you in the General Election that will be held on December 12th this year? (W17W18)

- 4 o Very interested
- ³ o Somewhat interested
- Not very interested
- O Not at all interested
- 99 O Don't know

German election study version interest5pt if interestversion==1

SINGLE CHOICE

W 16

In general terms, how interested in politics are you?

- o Extremely interested
- Very interested
- Moderately interested
- o Slightly interested
- Not interested at all
- Don't know

BES FSF Version interest4pt if interestversion==2

SINGLE CHOICE

How interested would you say you are in politics? Would you say you are...

- Very interested
- Fairly interested
- Not very interested
- Not at all interested
- 99 O Don't know

W

16

Butler and Stokes version interest3pt if interestversion==3 How much interest do you generally have in what's going on in politics?

- ³ O A good deal
- ² o Some
- ¹ O Not much
- 99 O Don't know

Canadian version attention3ptCA if interestversion==4

SINGLE CHOICE

W 16

Generally, would you say that you follow politics very closely, fairly closely or not much at all?

- ³ O Very closely
- ² o Fairly closely
- ¹ O Not much at all
- 99 O Don't know

Netherlands version

interest7pta if interestversion==5

SCALE

W 16

Can you indicate your degree of interest in politics

max 7 (Very much interested)
min 1 (Not at all interested)

dk_text Don't know

dk 9999

polAttention

polAttention W1W2W3W4W6W7W8W10W11W13W14W15W16W17W19W

SCALE 20W21W22W23W25

How much attention do you generally pay to politics?

 \max 10 dk 1

dk_text Don't know

min C

trustMPs

trustMPs W1W2W3W4W6W7W9W10W12W15W16W17W18W1

SCALE 9W20W21W23W25

How much trust do you have in Members of Parliament in general?

max 7 (A great deal of trust)

min 1 (No trust)
dk_text Don't know

dk 9999

trustYourMP SCALE W1W2W3W4W16W17

How much trust do you have in the MP in your local constituency?

max 7 (A great deal of trust)

min 1 (No trust) dk_text Don't know

dk 9999

trustParliamentScale

trustParliamentRespons

e SCALE W17

How much do you trust the Parliament at Westminster?

max 7 (Trust a great deal)
min 1 (Do not trust at all)

dk_text Don't know

dk 9999

trustCourtsScale

trustParliamentRespons

SCALE W17

How much do you trust British Courts?

max 7 (Trust a great deal)
min 1 (Do not trust at all)

dk_text Don't know

dk 9999

trustWestminster

SINGLE CHOICE

W19 W20

How much of the time do you think you can trust the government in Westminster to do what is right?

- ¹ O Hardly ever
- ² O Some of the time
- ³ O Most of the time
- 4 O Just about always
- 99 O Don't know

trustScotGovt if country==2

SINGLE CHOICE

W19

How about the Scottish government? How much of the time do you think you can trust the Scottish government to do what is right?

- ¹ O Hardly ever
- ² o Some of the time
- ³ O Most of the time
- ⁴ O Just about always
- 99 O Don't know

trustWelshGovt if country==3

SINGLE CHOICE

W19

How about the Welsh government? How much of the time do you think you can trust the Welsh government to do what is right?

- ¹ o Hardly ever
- ² o Some of the time
- ³ O Most of the time
- 4 O Just about always
- 99 O Don't know

representMayDealGrid

DYNAMIC GRID

W16

Recently, Parliament voted three times on the deal negotiated by the Conservative government to leave the European Union under certain arrangements. The Prime Minister's deal would allow for reciprocity between all UK citizens currently in the EU and all EU citizens currently in the UK, would arrange to settle all accounts between the UK and the EU, and would prevent a "closed" or "hard" border between the UK and Northern Ireland.

ROWS

representMayDealSelf Do you support or oppose the Prime Minister's proposal?

representMayDeal1 Parliament first voted on January 15th. Do you think your

member of Parliament voted...

representMayDeal2 In the second vote on March 12th, do you think your member

of Parliament voted

representMayDeal3 In the third vote on March 29th, do you think your member of

Parliament voted

COLUMNS

² O Oppose

¹ O Support

99 O Don't know

representSecondRefGrid

DYNAMIC GRID

W16

On the 14th March, Parliament voted on a proposal to hold a second referendum on Brexit (that is to leave the European Union or to remain).

ROWS

representSecondRefSelf Do you support or oppose this proposal to hold **a second

referendum** on Brexit?

representSecondRef Do you think your member of Parliament voted

COLUMNS

² O Oppose

¹ O Support

99 O Don't know

representNoDealGrid

DYNAMIC GRID

W16

On March 13th, Parliament voted on a proposal to leave the European Union without approving any negotiated deals, also called no-deal Brexit.

ROWS

representNoDealSelf Do you support or oppose this proposal to have a no-deal

Brexit?

representNoDeal Do you think your member of Parliament voted...

COLUMNS

o Oppose

¹ O Support

99 O Don't know

automation if getsHuddy==1

W

SINGLE CHOICE

16

How likely do you think it is that in the next 30 years robots and computers will do much of the work currently done by humans?

- o Very likely
- ⁴ O Fairly likely
- ³ O Neither likely nor unlikely
- o Fairly unlikely
- ¹ O Very unlikely
- 99 O Don't know

automationEffects if getsHuddy==1

W

DYNGRID

16

And do you think robots and computers doing more of the work currently done by humans would be good or bad for...

automationEffectsSelf: you personally

automationEffectsCountry: the country as a whole

- ⁵ o Very good
- 4 o Good
- ³ O Neither good nor bad
- ² o Bad
- ¹ O Very bad
- 99 O Don't know

labourpeoplesvote2

SINGLE

W 16

There has been a lot of recent speculation about whether Labour would back a second referendum or 'people's vote'. Following a Labour Party meeting that took place on April 30th a Labour MP tweeted that the Labour manifesto would "not contain a pledge" to hold a referendum.

br/>Do you agree or disagree with Labour's position on whether or not to hold another referendum on Brexit?

- ⁵ Strongly agree
- ⁴ o Agree
- Neither agree nor disagree
- ² o Disagree
- O Strongly disagree
- 99 O Don't know

leaderLike

leaderLike GRID ALL WAVES

How much do you like or dislike each of the following party leaders?

roworder randomize

ROWS

likeCameron	David Cameron	W1W2W3W4W5W6W7W8W9
likeMay	Theresa May	W9W10W11W12W13W14W15W16
likeJohnson	Boris Johnson	W20W21W22W23
likeJohnsonFormer	Boris Johnson	W24W25
likeTrussFormer	LizTruss	W24W25
likeSunak	Rishi Sunak	W24W25
likeMiliband	Ed Miliband	W1W2W3W4W5W6
likeCorbyn	Jeremy Corbyn	W7W8W9W10W11W12W13W14W15W16W17W18W19
likeCorbynFormer	Jeremy Corbyn	W25
likeStarmer	Keir	W20W21W22W23W24W25
	Starmer	
likeClegg	Nick Clegg	W1W2W3W4W5W6
likeClegg likeFarron	Nick	W1W2W3W4W5W6 W7W8W9W10W11W12W13
	Nick Clegg Tim	
likeFarron	Nick Clegg Tim Farron Vince Cable	W7W8W9W10W11W12W13
likeFarron likeCable	Nick Clegg Tim Farron Vince Cable	W7W8W9W10W11W12W13 W14W15W16

likeSturgeon- Show if country==2	Nicola Sturgeon	W4W5W6W7W8W9W10W11W12W13W14W15W16W17W18W19W 20W21W22W23
likeSturgeonForme r- Show if country==2	Nicola Sturgeon	W25
likeYousaf Show if country==2	Humza Yousaf	W25
likeWood- Show if country==3	Leanne Wood	W1W2W3W4W5W6W7W8W9W10W11W12W13W14
likeFarage	Nigel Farage	W1W2W3W4W5W6W7W8W9W10W11W15W16W17W18W19W20
likeNuttall	Paul Nuttall	W11W12W13
likeBatten	Gerard Batten	W14W15W16
likeAllen	Heidi Allen	W16
likeTice	Richard Tice	W21W22W23W25
likeBennett	Natalie Bennett	W4W5W6W7W8W9
likeLucas	Caroline Lucas	W10W11W12W13W14
likePrice- Show if country==3	Adam Price	W15W16W17W18W19W20W21W22W23W25
likeBartley	Jonathan Bartley	W15W16W17W18W19W20W21
likeBerry	Siân Berry	W15W16W17W18W19W20W21

likeRamsay Adrian W22W23W25 Ramsay likeDenyer Carla W22W23W25 Denyer likeHarvie- Show if Patrick W23W25 country==2 Harvie likeSlater- Show if Lorna W23W25 country==2 Slater

COLUMNS

- ° o 0- Strongly dislike
- ¹ 0 1
- 2 0 2
- ³ 0 3
- 4 0 4
- 5 0 5
- 6 0 6
- ⁷ o 7
- 8 0 8
- 9 0 9
- ¹⁰ O 10 Strongly like
- 99 O Don't know

pmGrid GRID W1

Thinking about past Prime Ministers, do you think these Prime Ministers were good or bad for Britain?

ROWS

thatcherGood Margaret Thatcher

blairGood Tony Blair

COLUMNS

- O Bad for Britain
- ² O Good for Britain
- ³ O Neither
- 99 O Don't know

good Time Purchase

goodTimePurchase

W1W2W3W4W6W7W9W10W11W14W15W16W17W

SINGLE CHOICE

20

Do you think now is a good or a bad time for people to buy major household items (furniture, kitchen appliances, televisions, and things like that)?

- O Good time to buy
- Bad time to buy
- Neither good nor bad time to buy
- 99 O Don't know

mpLooks After Const Interest

mpLooksAfterConstInterest

SINGLE CHOICE

W4 W16

Please tell me how far you agree or disagree with the following statement:

My member of parliament tries hard to look after the interests of people who live in my constituency.

How much do you agree or disagree with the following statement:

Ny Member of Parliament tries hard to look after the interests of people who live in my constituency. W16

- o Strongly disagree
- ² o Disagree
- ³ O Neither agree nor disagree
- ⁴ o Agree
- o Strongly agree
- 99 O Don't know

mpLooksAfterConstituencyInteres ts

SINGLE CHOICE

W16

How much do you agree or disagree with the following statement:

Hor/>My Member of Parliament tries hard to look after the interests of people who live in my constituency.

- O Strongly disagree
- ² o Disagree
- Neither agree nor disagree
- ⁴ o Agree
- ⁵ Strongly agree
- 99 O Don't know

winConstituencyPlacement

winConstituencyPlaceme nt

W10W11W12W16W17W

PLACEMENT W4W5 18

How likely is it that each of these parties will win the General Election in **your local constituency**? Please drag and drop each item either onto the scale or into the "Not sure" box in order to continue with the

roworder randomize

ROWS

winConstituencyCon Conservatives

winConstituencyLab Labour

winConstituencyLD Liberal Democrats

winConstituencyUKIP UKIP

winConstituencyTIG Change UK – The

Independent Group

W16W17

winConstituencyBrexit Brexit Party/Reform UK

W16W17W18

winConstituencyInd An independent

candidate W17W18

winConstituencyGreen Greens

winConstituencySNP- Show if

country==2

SNP

winConstituencyPC- Show if country==3 Plaid Cymru

COLUMNS

- ° o 0- Very unlikely to win
- $_{0}^{10}$ \circ 100- Very likely to win
- 99 O Not sure

winConstituencyPlacement_2

winConstituencyPlacement

2

PLACEMENT

W18

Roughly what percentage of the vote do you think each of these parties will get in Great Britain as a whole at the upcoming election?

roworder randomize

ROWS

voteShareCon Conservatives

voteShareLab Labour

voteShareLD Liberal Democrats

voteShareBrexit Brexit Party/Reform UK

voteShareGreen Greens

voteShareSNP SNP

voteSharePC Plaid Cymru

voteShareOther Other

COLUMNS

° o 0% of votes

o 100% of votes

99 O Not sure

winConstituencyConstPlacement _2

winConstituencyConstPlacement _2

PLACEMENT

W18

And roughly what percentage of the vote do you think each of these parties will get in your constituency at the upcoming election?

roworder randomize

ROWS

voteShareConstCon Conservatives

voteShareConstLab Labour

voteShareConstLD Liberal Democrats

voteShareConstBrexit Brexit Party/Reform UK

voteShareConstGreen Greens

voteShareConstSNP if country==2 SNP

voteShareConstPC if country==3 Plaid Cymru

voteShareConstOther Other

COLUMNS

o 0% of votes

o 100% of votes

99 O Not sure

winConstituencyPlacementExp

winConstituencyPlacementExp

PLACEMENT

W18

How likely is it that each of these parties would win the General Election in *this constituency*?

roworder randomize

ROWS

winConstituencyConExp Conservatives

winConstituencyLabExp Labour

winConstituencyLDExp Liberal Democrats

winConstituencyBrexitExp Brexit Party/Reform UK

winConstituencyGreenExp Greens

winConstituencySNPExp if country==2 SNP

winConstituencyPCExp if country==3 Plaid Cymru

winConstituencyUKIPExp UKIP

winConstituencyIndExp Other

COLUMNS

O Very unlikely to win

¹⁰ O Very likely to win

99 O Not sure

generalElectionExp

SINGLE

W18

Which party do you think you would most likely vote for if you lived in this constituency?

- o I would not vote
- ¹ O Conservatives
- o Labour
- ³ o Liberal Democrats
- o Brexit Party/Reform UK
- o Greens
- o SNP
- ⁵ O Plaid Cymru
- 6 O UKIP
- o An independent candidate
- ⁹ O Other
- 9999 o Don't know

Which party won in your constituency in the 2017 General Election?

- ¹ O Conservatives
- o Labour
- Liberal Democrats
- o SNP if country==2
- ⁵ O Plaid Cymru if country==3
- 6 O UKIP
- o Green
- ⁹ O Other
- o Don't know

partySecond2017 if getsTT==1

SINGLE

W18

And which party came second in your constituency in the 2017 General Election?

- o Conservatives
- ² O Labour
- ³ O Liberal Democrats
- ⁴ O SNP if country==2
- ⁵ O Plaid Cymru if country==3
- 6 O UKIP
- o Green
- ⁹ O Other
- 9999 o Don't know

constituencyWinReaso ns

W17W MULTIPLE 18

In the previous question, on what information did you base your opinion about how likely each party is to win in your constituency? *Tick all that apply*

constituencyWinReasons1	2017 result (or by-election)
-------------------------	------------------------------

constituencyWinReasons2 Local election results

constituencyWinReasons3 National Opinion polls

constituencyWinReasons4 Coverage in local

newspapers

constituencyWinReasons5 Coverage in national

newspapers

constituencyWinReasons6 Talking to people locally

constituencyWinReasons7 Tactical voting websites

constituencyWinReasons8 The internet

constituencyWinReasons9 Coverage on TV or radio

constituencyWinReasons10 Canvassers from political parties

constituencyWinReasons11 Leaflets from political parties

constituencyWinReasons12 Social media post from political parties (e.g.

Facebook, Twitter)

constituencyWinReasons13 Other reason [conwinreasonopen] {open prompt =

"please specify"}

constituencyWinReasons111 None of these

electionOutcomePrefsrank

electionOutcomePrefsra nk

RANK W4W5 W10

Please rank these election outcomes from your most preferred outcome to least preferred outcome:

roworder randomize

ROWS

preferConCoalition Conservative led coalition

preferLabCoalition Labour led coalition

preferConMajority Conservative Majority

preferLabMajority Labour Majority

preferOtherGov Other government

COLUMNS

- 1 O Ranked first
- 2 o Ranked second
- 3 O Ranked third
- ^⁴ o Ranked fourth
- ⁵ Ranked fifth
- 99 O Not sure

noChanceCoalition

noChanceCoalition

W17W

MULTIPLE

W4W5 18

Which of these parties do you think has **no real chance** of being part of the next UK government (either forming a government by itself or as part of a coalition)? Tick all that apply

roworder

randomize

Options

noChanceCoalitionLab

Labour

noChanceCoalitionCon

Conservatives

noChanceCoalitionLD

Liberal Democrats

noChanceCoalitionSNP

SNP

noChanceCoalitionPC

Plaid Cymru

noChanceCoalitionGrn

Green Party

noChanceCoalitionBrexit

Brexit Party/Reform UK (W17W18)

noChanceCoalitionUKIP

United Kingdom Independence Party (UKIP) W4W5

noChanceCoalitionDUP

Democratic Unionist Party (DUP)

noChanceCoalitionNone

All parties have a chance

Responses

0 o No

1 o Yes

99

Don't know

labCoalitionPartners

labCoalitionPartners

GRID

W4W5W11W17W18

Which of the following parties do you think would be willing to join a coalition with the Labour party?

roworder randomize

ROWS

labPartnerLD Liberal Democrats

labPartnerSNP If country==2 SNP

labPartnerPC If country==3 Plaid Cymru

labPartnerGreen Green Party

labPartnerUKIP United Kingdom Independence Party (UKIP)

W4W5W11

labPartnerBrexit Brexit Party/Reform UK (W17W18)

COLUMNS

0 O Would not join Labour

1 O Would join Labour

99 O Don't know

conCoalitionPartners

conCoalitionPartners

GRID

W4W5W11W17W18

Which of the following parties do you think would be willing to join a coalition with the Labour party?

roworder randomize

ROWS

conPartnerLD Liberal Democrats

conPartnerSNP If country==2 SNP

conPartnerPC If country==3 Plaid Cymru

conPartnerGreen Green Party

conPartnerUKIP United Kingdom Independence Party (UKIP)

W4W5W11

conPartnerBrexit Brexit Party/Reform UK (W17W18)

COLUMNS

- 0 O Would not join Conservatives
- 1 O Would join Conservatives
- 99 O Don't know

majorityParty

m	najo	rityParty		GRID	W4W5	18	
				these parties will win mo a government on its own		of the seats in the	
row	orde	r rando	omize				
ROV							
m	ajori	tyPartyCon		Conservatives			
m	ajori	tyPartyLab		Labour			
majorityPartyLD		Liberal Democrats W17W18					
m	ajori	tyPartyBrexit		Brexit Party/Reform UK	W17W18		
COL	.UMN	١S					
0	0	0 – Very unlikely					
1	0	1					
2	0	2					
3	0	3					
4	0	4					
5	0	5					
6	0	6					
7	0	7					
8	0	8					
9	0	9					
1 0	0	10- Very likely					
99 99	0	Don't know					

hungParliament hungParliamentRespon se

SCALE W17 W18

How likely do you think it is that there will be a hung parliament, that is, no party wins more than half the seats in the General Election?

COLUMNS

0	0	0 –	Very	unlikely
---	---	-----	------	----------

1 0 1

2 0 2

3 0 3

4 0 4

5 0 5

6 0 6

7 0 7

8 0 8

9 0 9

1 O 10- Very likely

0

99 O Don't know

immigrationLevel

immigrationLevel

SINGLE CHOICE

W4W6

Do you think the number of immigrants from foreign countries who are permitted to come to the United Kingdom to live should be increased, decreased, or left the same as it is now?

- ¹ O Decreased a lot
- ² O Decreased a little
- ³ O Left the same as it is now
- ⁴ o Increased a little
- ⁵ O Increased a lot
- 99 O Don't know

deficitReduce

deficitReduce

SINGLE CHOICE

W4W6W10W11W15W17W 20W21W23W25

How necessary do you think it is for the UK Government to eliminate the deficit over the next 3 years – that is close the gap between what the government spends and what it raises in taxes?

- ⁴ O It is completely necessary
- ³ O It is important but not absolutely necessary
- o It is not necessary but it would be desirable
- ¹ O It is completely unnecessary
- 99 O Don't know

howToReduceDeficit

howToReduceDeficit

W4W6W10W11W15W1

SINGLE CHOICE

7

If the government does cut the deficit over the next 3 years, should it do so mainly by increasing taxes, by cutting public spending, or by a mixture of both?

- Only by increasing taxes
- O Mainly by increasing taxes, but also by cutting spending
- ³ O An equal balance of spending cuts and tax increases
- Mainly by cutting spending, but with some tax increases
- Only by cutting spending
- 99 O Don't know

racismAmount

racismAmount

SINGLE CHOICE

Λ/Λ

Do you think there is a lot of racial prejudice in Britain nowadays, a little or hardly any?

- 3 o Alot
- o A little
- ³ O Hardly any
- 99 O Don't know

voteMakesDifference

voteMakesDifference

GRID

W4W11

How likely is it that **your** vote will make a difference in terms of which party wins the election in **your** local constituency?

COLUMNS

- o 0 − Very unlikely
- ¹ 0 1
- ² o 2
- ³ 0 3
- 4 0 4
- ⁵ 0 5
- 6 0 6
- ⁷ o 7
- 8 0 8
- 9 0 0
- ¹⁰ o 10 Very likely
- 99 O Don't know

prPreference

prPreference

W4W6W9W11W13W15W16 W19

Thinking about the outcomes of general elections, which of these statements is more important to you? (Please tick the statement you prefer)

SINGLE CHOICE

- ¹ O That one party get more than half the seats in parliament so it can govern on its own
- That every party's percentage of seats in parliament is the same as their percentage of the vote
- 99 O Don't know

tryReduceImmig

tryReduceImmig

SINGLE CHOICE

W4

Do you think any of the following political parties would try – if elected – to reduce the level of immigration in Britain?

OPTIONS

tryReduceImmigCon Conservative

tryReduceImmigLab Labour

tryReduceImmigLD Liberal Democrat

tryReduceImmigSNP Scottish National Party (SNP) if

country==2

tryReduceImmigPC Plaid Cymru if country==3

tryReduceImmigGrn Green Party

tryReduceImmigBNP British National Party (BNP)

tryReduceImmigNon None of these

е

tryReduceImmiDK Don't know

RESPONSES

0 o No

1 o Yes

99 O Don't know

achieveReduceImmig

achieveReduceImmig

SINGLE W7

W7W9W10W11W12W14W15W16W17W18W

CHOICE W4 20W21

Would any of the following political parties be successful – if elected – in reducing the level of immigration?

Would any of the following political parties be successful - if they were in government - in reducing the level of immigration? W15W16W17W18W20W21

OPTIONS

achieveReduceImmigCon Conservative

achieveReduceImmigLab Labour

achieveReduceImmigLD Liberal Democrat

achieveReduceImmigSNP Scottish National Party (SNP) if country==2

achieveReduceImmigPC Plaid Cymru if country==3

achieveReduceImmigGrn Green Party

achieveReduceImmigBNP British National Party (BNP)

achieveReduceImmigUKIP United Kingdom Independence Party (UKIP)

achieveReduceImmigTIG The Independent Group W15W16

achieveReduceImmigBrexit The Brexit Party/Reform UK W15W16W17W18W20

achieveReduceImmigBrexit Reform UK W21

achieveReduceImmigNone None of these

Don't know

RESPONSES

0 o No

1 o Yes

99 O Don't know

tryReduceInequality

tryReduceInequality

SINGLE CHOICE

W4

Do you think any of the following political parties would try – if elected – to reduce inequalities between those on very high incomes and those on very low incomes?

OPTIONS

tryReduceInequalityCon Con

Conservative

tryReduceInequalityLab

Labour

tryReduceInequalityLD

Liberal Democrat

tryReduceInequalitySNP

Scottish National Party (SNP) if country==2

tryReduceInequalityPC

Plaid Cymru if country==3

tryReduceInequalityGrn

Green Party

tryReduceInequalityBNP

British National Party (BNP)

tryReduceInequalityNone

None of these

tryReduceInequalityDK

Don't know

RESPONSES

0 o No

1 o Yes

99

Don't know

successReduceInequality

successReduceInequality

SINGLE CHOICE

W4W12

Would any of the following political parties be successful – if elected – in reducing income inequalities?

OPTIONS

successReduceInequalityCon Conservative

successReduceInequalityLab Labour

successReduceInequalityLD Liberal Democrat

successReduceInequalitySNP Scottish National Party (SNP) if country==2

successReduceInequalityPC Plaid Cymru if country==3

successReduceInequalityGrn Green Party

successReduceInequalityBNP British National Party (BNP)

successReduceInequalityNone None of these

successReduceInequalityDK Don't know

RESPONSES

0 o No

1 o Yes

99 O Don't know

enviroGrowth

Don't know

enviroGrowth W4W6W7W16W17W20W23 SCALE

W25

Some believe that protecting the environment should have priority even if that reduces economic growth. Others believe that economic growth should have priority even if that hinders protecting the environment What is your oninion?

0 (0	0 – Economic growth should have priority
1 (0	1
2	0	2
3 (0	3
4	0	4
5 (0	5
6	0	6
7	0	7
8 (0	8
9 (0	9
10 (0	10 – Protecting the environment change should have priority

er	vir	oGrowth	GRID		W1			
An	And where would you place the political parties on this scale?							
en	viro(GrowthCon		Conservatives				
en	viro(GrowthLab		Labour				
en	viro(GrowthLD		Liberal Democrats				
en	viro(GrowthSNP		SNP				
en	viro(GrowthPC		Plaid Cymru				
en	viro(GrowthGreen		Greens				
en	viro(GrowthBrexit		Brexit Party/Reform UK				
0 1 2	0 0	0 – Economic growth should have priority 1	re					
3	0	3						
4	0	4						
5	0	5						
6	0	6						
7	0	7						
8	0	8						
9	0	9						
10	0	10 – Protecting the environment	t change :	should have priority				

99 O Don't know

partyEmotions

partyEmotions

	ning about the feelings you have towards each of the parties. Which it each of the parties? Tick all that apply
roworder randomize	
ROWS	
conEmotion	Conservatives
labEmotion	Labour
IdEmotion	Lib Dems
snpEmotion	SNP if country==2
pcEmotion	Plaid Cymru if country==3
ukipEmotion	UKIP
grnEmotion	Green
COLUMNS	
0 □ Angry	
1 D Hopeful	
2 🗆 Afraid	
3 □ Proud	
0 None of these	
999 □ Don't know 9	

GRID-CHECK

W4W6

W14

infoLevel

infoLevel if getsNewPlayground==1

GRID

W18

In the past 7 days, how much election news or information have you heard about ...

InfoNational		National politics, parties and candidates
infoLocal		My constituency's local constituency politics, parties, and candidates
0	0	No information
1	0	1
2	0	2
3	0	3
4	0	4
5	0	5
6	0	6
7	0	7
8	0	8
9	0	9
10	0	A lot of information
9999	0	Don't know

tacticalVoteWebsite

W18

During the campaign, have you visited any websites advising you how to vote tactically?

0 o No

1 o Yes

9999 o Don't know

partyAgree if (partyId1 in [1,2,3,4,5,12,7,6,9] or partyIdSqueeze1 in [1,2,3,4,5,12,7,6,9]) and (getsTT==1)]

PLACEMENT W17W18

Thinking of the people you discuss politics with, what proportion do you think support \$partyPlural?

0 O None of them support this party

100 O All of them support this party

9999 o Don't know

During the last seven days, did anyone you know, for example, a friend, a member of your family, or someone at work, try to convince you how to vote in the general election?

- ¹ O Yes, a friend or friends
- ² o Yes, family
- ³ Yes, at work
- ⁴ o Yes, other
- ⁰ O No
- 99 O Don't know

partiesConvinced_grid if tryConvince.has_any([1,2,3,4])]

GRID-CHECK W18

Which party or parties did they ask you to vote for? *Tick all that apply**Please select all that apply.*

convinceFriends if 1 in tryConvince Friends

convinceFamily if 2 in tryConvince Family

convinceWork if 3 in tryConvince People at work

convinceOther if 4 in tryConvince Other people

- ¹ O Conservative
- o Labour
- ³ O Liberal Democrat
- ⁴ o SNP if country==2
- ⁵ O Plaid Cymru if country==3
- 6 O UKIP
- ⁷ O Green Party
- ¹² O Brexit Party/Reform UK
- ¹³ O An independent candidate
- 99 O Don't know

personalContact_grid if tryConvince.has_any([1,2,3,4])

GRID-CHECK

W18

How did they to try to convince you? *Tick all that apply*

methodFriends if 1 in tryConvince Friends

methodFamily if 2 in tryConvince Family

methodWork if 3 in tryConvince People at work

methodOther if 4 in tryConvince Other people

¹ O In person, face to face

- ² O By mail
- ³ O By telephone
- O By text message or SMS
- ⁵ By email
- O Through a social network site or other web-based method
- o None of these
- 99 O Don't know

MappingQsForAll

mapdefined

MULTIPLE CHOICE W3

For the next set of questions, weíd like you to picture in your mind what you think of as our local community.

This can be as large or small an area as you like, and you can imagine one or multiple areas that make up your local community.

The next questions refer to this local community.

What were you thinking about as you were imagining your local community? Please tick all that apply.

mapdefined_1	0	People like you
mapdefined_2	0	People you see on a regular basis
mapdefined_3	0	What you see in newspapers, on television, or on the internet
mapdefined_4	0	Your workplace or school
mapdefined_5	0	Family and friends
mapdefined_6	0	People or places you think about when you may vote in an election
mapdefined_7	0	Your grocery store, library, post office, church, or other places you visit on a regular basis
mapdefined_8	0	Your neighbourhood
mapdefined_dk	0	Don't know

ma	pBelong SINGLE CHOICE	W
Plea	se tell me how strongly you feel you belong to your local community.	
1	O Nichard all attenue als	
	Not at all strongly	
2	Not very strongly	
3	o Fairly strongly	
4	o Very strongly	
9999	o Don't know	
ma	pBelong SINGLE CHOICE	W
Plea	se tell me how strongly you feel you belong to your local community.	
•		
1	Not at all strongly	
2	Not very strongly	
3	Fairly strongly	
4	 Very strongly 	
9999	o Don't know	

mapRepresent W3W21

How much do you think the interests and views of people in your local community are listened to when important decisions affecting them are made by national government?

4 o A great deal

3 o Somewhat

2 O Not very much

1 O Not at all

99 O Don't know

mapLiveWork

SINGLE CHOICE

W3

Do you currently live and work in the local community you drew?

O I live and work there

o I just live there

³ O I just work there

o I neither live nor work there

9999 o Prefer not to answer

mapLiveTime if mapLiveWork in [1,2]

SINGLE CHOICE

W3

How long have you lived in this <<i>your local community</i>>?

- O I live and work there
- ² O I just live there
- ³ O I just work there
- o I neither live nor work there
- 9999 o Prefer not to answer

mapNames

OPEN INTRANGE 0-10000

W3

Roughly how many people would you say you know by name in your local community? Please enter the number of people (using numbers not words) in the box. It does not have to be exact.

mapEcon

SINGLE CHOICE

W3

Thinking about <<i>your local community, how do you think the general economic situation has changed over the last 12 months? Has it:

- o Got a lot worse
- o Got a little worse
- ³ O Stayed the same
- o Got a little better
- ⁵ Got a lot better
- o Prefer not to answer

mapInequality

W3

How large are the differences in income in your local community? Please give your best guess by choosing a point on the following scale.

- o 0 − Differences in income are very small
- ¹ 0 1
- ² o 2
- ³ 0 3
- ⁴ 0 4
- ⁵ 0 5
- ⁶ 0 6
- ⁷ o 7 Differences in income are very large
- 99 O Don't know

mapTurnout

RULE

W3

What percentage of the people inyour local community do you think usually vote in general elections? Please give your best guess by moving the marker on the following scale.

Left 0 – Nobody votes

Right 100 – Everybody votes

dk 9999

PLACEMENT	W3
	PLACEMENT

What percentage of people in your local community do you think usually vote for the following political parties? Please give your best guess by dragging and dropping the party names onto positions on this scale (the numbers do not have to add up to 100):

ROWS

mapCon Conservatives

mapLab Labour

mapLD Liberal Democrats

mapUKIP UKIP

mapGreen Greens

COLUMNS

- ^o O No one supports this party
- o 100- Everyone supports this party

o Don't know

mapClass PLACEMENT W3

What percentage of people in your local community belong to the following groups? Please give your best guess by dragging and dropping the labels onto positions on this scale (the numbers do not have to add up to 100):

ROWS

mapWorkingClass Working class

mapMiddleClass Middle class

COLUMNS

○ 0 - 0% of people are from this group

o 100- 100% of people are from this group

9999 o Don't know

mapEthnic

What percentage of people in your local community belong to the following groups? Please give your best guess by dragging and dropping the labels onto positions on this scale (the numbers do not have to add up to 100):

PLACEMENT

W3

ROWS

mapBlack Black

mapAsian Asian

mapWhite White

COLUMNS

- ° 0 0% of people are from this group
- o 100- 100% of people are from this group

9999 O Don't know

mapTurnout RULE W3

What percentage of the people in your local community do you think were not born in the UK? Please give your best guess by moving the marker on the following scale.

Left 0-0% of people are from this group

Right 100 - 100% of people are from this group

dk 9999

diversityChange

SINGLE CHOICE

W3

Has the mix of people from different ethnic groups in your local community become more or less diverse in the last five years? Is it:

- o Much less diverse
- ² o Somewhat less diverse
- o About the same
- o Somewhat more diverse
- o Much more diverse

⁹⁹⁹⁹ O Prefer not to answer

mapHouse W21

Where would you place your **own household** in relation to the rest of the UK, where 0 means *among the poorest*, and 100 means *among the richest*?

0 o Poorest

100 o Richest

9999 O Don't know

amenities W21

How well served is your local community by local services and amenities (e.g. hospitals, libraries, transport, shops, entertainment, schools, parks)?

5 o Very well

4 o Fairly well

3 O Neither well nor poorly

2 o Fairly poorly

1 O Very poorly

99 O Don't know

areaRichPoor W21

Where would you place your **local community** in relation to the rest of the UK, where 0 means among the *poorest areas*, and 100 means among the *richest areas*?

0 o Poorest

100 o Richest

9999 o Don't know

areaCrime

W21

Where would you place your **local community** in relation to the rest of the UK, where 0 means it has the *lowest level of crime*, and 100 means it has the *highest level of crime*?

0 O Lowest Crime

100 O Highest Crime

9999 o Don't know

areaCrime

W21

Where would you place your **local community** in relation to the rest of the UK, where 0 means it has the *lowest level of crime*, and 100 means it has the *highest level of crime*?

0 O Lowest Crime

100 O Highest Crime

99999 o Don't know

mapUnemployment_a

W21

What percentage of the people in 1) <<i>your local community</i>>> and 2) <<i>the UK as a whole</i>>>, do you think are unemployed? Please give your best guess.

localUnemployment a local unemployment nationalUnemployment_a

UK employment

0

100 100 0

Don't know 0

risksEcon

risksEcon

W1W2W3W4W6W8W9W10W11W14W15W16W17W

DYNAMIC GRID

20W21W22W23W25

During the next 12 months, how likely or unlikely is it that...

ROWS

riskPoverty There will be times when you don't have enough money to cover

your day to day living costs

riskUnemployment You will be out of a job and looking for work

COLUMNS

- Very unlikely
- Fairly unlikely
- Neither likely nor unlikely
- Fairly likely
- Very likely
- Don't know

econPersonalRetro

econPersonalRetro

CHOICE

SINGLE W1W2W3W4W6W7W8W10W11W12W13W14W15W16W17W 20W21W22W23W24W25

Now, a few questions about economic conditions. How does the *financial situation of your household* now compare with what it was 12 months ago? Has it:

- o Got a lot worse
- o Got a little worse
- Stayed the same
- o Got a little better
- o Got a lot better
- Don't know

econGenRetro

econGenRetro

SINGLE W1W2W3W4W6W7W8W10W11W12W13W14W15W16W17W CHOICE 20W21W22W23W24W25

How do you think the *general economic situation in this country* has changed over the *last 12 months*? Has it:

- o Got a lot worse
- o Got a little worse
- o Stayed the same
- Got a little better
- o Got a lot better
- Don't know

govtrust GRID W5

How much would you expect each of the following political parties to do a good job or a bad job if they are in government after the General Election (either by themselves or as part of a coalition)?

DO	ı١.	۸	C
Nυ	v	١V	2

conGovTrust Conservatives

labGovTrust Labour

IdGovTrust Liberal Democrats

snpGovTrust – Show if country==2 SNP

pcGovTrust – Show if country==3 Plaid Cymru

ukipGovTrust United Kingdom Independence Party (UKIP)

grnGovTrust Green Party

COLUMNS

- ¹ 0 1 Would do a bad job
- ² 0 2
- ³ 0 3
- 4 0 4
- 5 0 5
- ⁶ 0 6
- ⁷ o 7 Would do a good job
- 99 O Don't know

economyResponsible

SINGLE CHOICE

W17

How much is the UK government responsible for how the nation's economy has changed over the past 12 months?

- ¹ O Not at all
- o A little
- ³ O A moderate amount
- 4 o A lot
- ⁵ A great deal
- 99 O Don't know

inequalityLevel

SINGLE CHOICE

W25

Do you think the difference in incomes between rich people and poor people in the UK today is too high, too low or about right?

- O Much too high
- ² O Too high
- ³ O About right
- ⁴ o Too low
- ^⁵ o Much too low
- 99 O Don't know

partyLike

partyLikeGrid1

(Like/PTV randomised W1-W6)

GRID

ALL WAVES

How much do you like or dislike each of the following parties?

ROWS

likeCon Conservatives

likeLab Labour

likeLD Liberal Democrats

likeSNP- Show if country==2 SNP All countries in second half of wave 5 and

wave 6

likePC- Show if country==3 Plaid Cymru

partyLikeGrid2

(Like/PTV randomised W1-W6)

GRID

ALL WAVES

And how much do you like or dislike each of the following parties?

ROWS

likeUKIP UKIP

W1W2W3W4W5W6W7W8W9W10W11W12W13W14W15W16W17W

18

likeGrn Greens

likeTIG The Independent Group W15W16

likeBNP BNP W1W2W3W4W5W6

likeDUP Democratic Unionist Party (DUP) W15

likeBrexitParty The Brexit Party/Reform UK W15W16W17W18W19W20

likeBrexitParty Reform UK W21W22W23W25

COLUMNS

0	0	0	Strongly dislike
1	0	1	
2	0	2	
3	0	3	
4	0	4	
5	0	5	
6	0	6	
7	0	7	
8	0	8	
9	0	9	
10	0	10	Strongly like
99 99	0	Don't know	

PTVGrid1

PTVGrid1 (Like/PTV randomised W1-W6)

W1W2W3W4W5W6W7W8W9W10W11W12W13W15W16W17W18 GRID W20W21W22W23W25

How likely is it that you would ever vote for each of the following parties?

ROWS

ptvCon Conservatives

ptvLab Labour

ptvLD Liberal Democrats

ptvSNP- Show if country==2 SNP

ptvPC- Show if country==3 Plaid Cymru

PTVGrid2

PTVGrid2

(Like/PTV randomised W1-W6)

W1W2W3W4W5W6W7W9W10W 15W16W17W18W20W25

GRID

How likely is it that you would ever vote for each of the following parties?

ROV	VS					
pt	vUKI	P		UKIP W1W2W3W4W5W6W7W8W9W10W11W12W13W14W15W16W1 7W18		
pt	vGrr	1		Greens		
pt	vBN	Р		BNP W1W2W3W4W5W6		
pt	vTIG			The Independent Group W15W16		
pt	vBre	xitParty		Brexit Party/Reform UK W15W16W17W18W20W21W22W23W25		
pt	vAlb	a if country=	=2	Alba Party W21		
COL	UMN	IS				
0	0	0	Very unlikely			
1	0	1				
2	0	2				
3	0	3				
4	0	4				
5	0	5				
6	0	6				
7	0	7				
8	0	8				
9	0	9				
10	0	10	Very likely			
99 99	0	Don't know				

knowparties if getsBrandenburg= =1

multiple order=randomize columns=2

W16

Which of the following political parties in Britain have you heard of *please tick all that apply*?

knowpartiesgrid_1 The Remain Party

knowpartiesgrid_2 The Leave Means Leave Party

knowpartiesgrid_3 The Men's Equality Party

knowpartiesgrid_4 The Pro Business Alliance

knowpartiesgrid_5 Friends of the Environment

knowpartiesgrid_6 Change UK – The Independent Group

knowpartiesgrid_7 The Brext Party

knowpartiesgrid_8 The Scottish National Party

knowpartiesgrid_9 Plaid Cymru

knowpartiesgrid_10 The Official Monster Raving Loony Party

knowpartiesgrid_11 The Women's Equality Party

knowpartiesgrid_12 The Pirate Party

¹ Have heard of this party

² Have not heard of this party

Module: cutsAndDebt

responsible Debt

responsible Debt

MULTIPLE CHOICE W1W2W3W4

In your opinion, who is responsible for the size of Britain's national debt? *Please tick all that apply.*

$responsible {\tt DebtConservatives}$	☐ The Conservatives in the UK government	•
responsibleDebtLiberalDemocrats	☐ The Liberal Democrats in the UK government	
responsibleDebtLabour	☐ The previous UK Labour government	
responsibleDebtUKBanks	□ British banks	
responsibleDebtGlobalBanks	☐ Global financial institutions	
responsibleDebtTradeUnions	□ Trade unions	
responsibleDebtEU	☐ The European Union	
responsibleDebtOther	□ Other	
responsibleDebtNone	□ None of these	Exclude other punches
responsibleDebtDontKnow	□ Don't know	Exclude other punches

goneTooFarServiceGrid

goneTooFarServiceGrid

W1W2W3W4W6W7W12W14W18W 20W21W25

DYNGRID

Do you think that each of these has gone too far or not far enough?

roworder randomize

ROWS

cutsTooFarNational Cuts to public spending in general

W1W2W3W4W6W7W12W14W18W20W25

cutsTooFarNHS Cuts to NHS spending*

W1W2W3W4W6W7W12W14W18W20W25

cutsTooFarLocal Cuts to local services in my area

W1W2W3W4W6W7W12W14W18W20W21W25

privatTooFar Private companies running public services

W1W2W3W4W6W7W12W18W25

enviroProtection Measures to protect the environment

W1W2W3W4W6W7W12W14W18W25

tuitionFeesTooFar Increases in tuition fees for University students (W613)

COLUMNS

- O Not gone nearly far enough
- ² O Not gone far enough
- ³ O About right
- ⁴ O Gone too far
- ⁵ Gone much too far
- 99 O Don't know

^{*}The wording for this item is randomized between "Cuts to NHS spending" and "Cuts to NHS services".

													п	
•			Δ I		0	ᆸᆿ	73	er	7	6	10	Γ	ы	"
~	u		ŒΙ	u	u	T-			WΙ	U -	7.0		•	_
o		-	J										_	

DYNGRID

W21

Do you think that each of these went too far or did not go far enough?

roworder

randomize

ROWS

closeSchoolTooFar

Closing schools to prevent coronavirus infections

COLUMNS

- ¹ O Did not go nearly far enough
- o Did not go far enough
- ³ O About right
- ⁴ O Went too far
- ⁵ O Went much too far
- 99 O Don't know

Module: accountability

changeIssue1

changelssue1

W1W2W3W W7W8W9W10W11W12W14W15W16W17W

GRID 4 18W20W21W22W23W25

Do you think that each of the following are getting better, getting worse or staying about the same?

roworder randomize

ROWS

changeEconomy The economy

W9W10W11W12W14W15W16W17W18W20W21W22W23W25

changeNHS The NHS

changeEducation Schools (not W20W22W23)

changeCorona The coronavirus crisis W20W21W22W23

COLUMNS

o Getting a lot worse

o Getting a little worse

³ O Staying about the same

o Getting a little better

^⁵ ○ Getting a lot better

99 O Don't know

changeIssue2

changelssue2

W1W2W3W W7W8W10W11W14W15W16W

GRID 4 17W25

Do you think that each of the following are getting higher, getting lower or staying about the same?

roworder randomize

ROWS

changeCostLive The cost of living

changeImmig The level of immigration

changeCrime The level of crime

COLUMNS

o Getting a lot lower

² O Getting a little lower

³ O Staying about the same

O Getting a little higher

⁵ ○ Getting a lot higher

99 O Don't know

responsibleGrid

responsibleGrid- Show if changeEconomy in [1,2,3,4,5] or changeNHS in [1,2,3,4,5] or changeEducation in [1,2,3,4,5] or changeCostLive in [1,2,3,4,5] or changeImmig in [1,2,3,4,5] or changeCrime in [1,2,3,4,5]

GRID-CHEC

K

W1W2W3W4

Thinking about the changes you just described. Who do you think these are the result of? *Please tick all that apply for each issue.*

ROWS

responsibleEcon- Show if changeEconomy in [1,2,3,4,5]
The economy \$economy_text

responsibleNHS- Show if changeNHS in [1,2,3,4,5]
The NHS \$NHS_text

responsibleEducation- Show if changeEducation in [1,2,3,4,5]
Schools \$education_text

responsibleCostLive- Show if changeCostLive in [1,2,3,4,5]
The cost of living \$costlive_text

responsibleImmig- Show if changeImmig in [1,2,3,4,5]
Immigration \$immig_text

responsibleCrime- Show if changeCrime in [1,2,3,4,5]
Crime \$crime_text

COLUMNS

_	Conservatives in UK Government	
2	Liberal Democrats in UK government	
3	The last Labour UK government	
4	The Scottish government	Show if country==2
5	The Welsh government	Show if country==3
0	None of these	Exclude other punches
99 99	Don't know	Exclude other punches

responsibleGrid W20

□ Don't know

responsibleGrid-Show if changeEconomy in [1,2,3,4,5] GRID-CHEC Κ W20W21 Thinking about the changes you just described. Who do you think these are the result of? *Please tick all that apply for each issue.* **ROWS** responsibleEcon- Show if changeEconomy in [1,2,3,4,5] The economy \$economy_text W20W21 responsibleNHS- Show if changeNHS in [1,2,3,4,5] W20 The NHS \$NHS_text **COLUMNS** □ The UK Government ☐ The European Union □ The coronavirus crisis ☐ The Scottish government Show if country==2 Show if country==3 □ The Welsh government □ British businesses □ Brexit W21 □ Other □ None of these

Exclude other punches

responsible Grid Corona

responsibleGridCorona if changeCorona in [1,2,3,4,5] and getsNewPlayground==1

GRID-CHEC K

W20W21

Thinking about the changes you just described for the coronavirus crisis. Who do you think these are the result of? *Please tick all that apply.*

ROW re:		sibleCorona if changeCorona in [1,2,3,4,5]	The coronavirus crisis \$corona_text
COL	UMN	IS	
1		The UK Government	
2		The European Union	
4		The Scottish government	Show if country==2
5		The Welsh government	Show if country==3
6		Expert advisors	
7		The British public	
8		The NHS	
19		Other	
11		Brexit	
12		Scientists/vaccine manufacturers	
0		None of these	
99 99		Don't know	

changelssueLab1

changelssueLab1

W1W2W3W4W10W11W12W W17W18W2

GRID 14 0W21

If there were a *Labour* UK government today, do you think that each of the following would be getting better, getting worse or staying about the same?

roworder

randomize

ROWS

changeEconomyLab

The economy

changeNHSLab

The NHS

changeEducationLab

Schools W1W2W3W4W7W10W12W18

COLUMNS

- o Getting a lot worse
- ² O Getting a little worse
- ³ O Staying about the same
- 4 O Getting a little better
- o Getting a lot better
- 99 O Don't know

changeIssueLab2

changeIssueLab2

W1W2W3W4W7W

GRID

If there were a *Labour* UK government today, do you think that each of the following would be getting higher, getting lower or staying about the same?

roworder randomize

ROWS

changeCostLiveLab The cost of living

changeImmigLab The level of immigration

changeCrimeLab The level of crime

COLUMNS

O Getting a lot lower

² O Getting a little lower

³ O Staying about the same

⁴ ○ Getting a little higher

⁵ ○ Getting a lot higher

99 O Don't know

econImpactPlacement

econImpactPlacement

PLACEMENT

W23W25

How much impact do you think each of the following are having on Britain's economy?

ROWS

brexitEconImpact Brexit

ukraineEconImpact Invasion of Ukraine

pandemicEconImpact COVID pandemic

globalEconomyEconImpact Global economy

ukGovtEconImpact UK government

COLUMNS

° 0 - Large negative impact

o 100- Large positive impact

9999 o Don't know

Module: euroVote

euroTurnoutRetro

euroTurnoutRetro if youngPerson!=1

SINGLE CHOICE

W2 W16

A lot of people didn't manage to vote in the European Elections on the 22nd May. How about you? Did you manage to vote in the European Elections? (W2)

A lot of people didn't manage to vote in the European Elections on the 23rd May.
 >> How about you? Did you manage to vote in the European Elections? (W16)

- ¹ o Yes, I voted
- ° O No, I did not vote
- 99 O Don't know

euroElectionVoteYoung

euroElectionVoteYoun;	g if
youngPerson==1	

SINGLE CHOICE

W2

Which party would you have voted for in the European Elections if you had been old enough to vote?

0	0	I would not have voted	
1	0	Conservative	
2	0	Labour	
3	0	Liberal Democrat	
4	0	Scottish National Party (SNP)	Show if country==2
5	0	Plaid Cymru	Show if country==3
6	0	United Kingdom Independence Party (UKIP)	
7	0	Green Party	
8	0	British National Party (BNP)	
9	0	Other (open [euroElectionVoteYoungOth])	
9999	0	Don't know	

euroTurnout

euroTurnout

SINGLE CHOICE W1

Many people don't vote in elections these days. \$euroturnoutQtext

- o Very likely that I \$turnoutWillWould vote
- ⁴ o Fairly likely
- ³ O Neither likely nor unlikely
- ² O Fairly unlikely
- O Very unlikely that I \$turnoutWillWould vote
- 99 O Don't know

euroElectionVote

		l ectionVote oteText	SINGLE CHOICE	W1
0	0	I \$turnoutWillWould not vote		
1	0	Conservative		
2	0	Labour		
3	0	Liberal Democrat		
4	0	Scottish National Party (SNP)		Show if country==2
5	0	Plaid Cymru		Show if country==3
6	0	United Kingdom Independence Party (UKIP)		
7	0	Green Party		
8	0	British National Party (BNP)		
9	0	Other (open [euroElectionVoteOth])		
9999	0	Don't know		

euroElectionVote (retrospective)

9999 o Don't know

		\ 1 /		
		lectionVote (retrospective) party did you vote for in the European Elections?	SINGLE CHOICE	W2W16
1	0	Conservative		
2	0	Labour		
3	0	Liberal Democrat		
4	0	Scottish National Party (SNP)		Show if country==2
5	0	Plaid Cymru		Show if country==3
6	0	United Kingdom Independence Party (UKIP)		
7	0	Green Party		
8	0	British National Party (BNP)		
11	0	Change UK – The Independent Group (W16)		
12	0	Brexit Party/Reform UK (W16)		
9	0	Other (open [euroElectionVoteOth])		

euroElectionVoteNonVoter if euroTurnoutRetro==0

9999 o Don't know

SINGLE CHOICE

W16

If you had voted in the European Parliament elections, which party would you probably have voted for?

1	0	Conservative	
2	0	Labour	
3	0	Liberal Democrat	
4	0	Scottish National Party (SNP)	Show if country==2
5	0	Plaid Cymru	Show if country==3
6	0	United Kingdom Independence Party (UKIP)	
7	0	Green Party	
11	0	Change UK – The Independent Group	
12	0	Brexit Party/Reform UK	
9	0	Other (open [euroElectionVoteNonVoterOth])	

euVoteReasons if
euroTurnoutRetro=
=1

grid-open W16

What was the main reason you voted for this party?

- o (open [_text])
- ² o None
- ³ O Don't know

euNonVoteReasons if euroTurnoutRetro= =0

grid-open

W16

What was the main reason why you didn't vote in the European Parliament elections?

- o (open [_text])
- ² o None
- ³ O Don't know

localTurnoutRetro

localTurnoutRetro

W8W12W14 W16W21W23

SINGLE CHOICE

W2 W25

What about the local elections on the same day? Did you manage to vote in your local election? W2

Many areas of England held local elections on May 5th. Did you vote in your local election? W8

Many areas of Britain held local and/or Mayoral elections on May 4th. Did you vote in your local or Mayoral election? W12

Many areas of England held local elections on May 3rd. Did you vote in your local election? W14

Many areas of England held local and/or Mayoral elections on May 2nd. Did you vote in your local election? W16

Many areas of Britain held local and/or mayoral elections on May 4th. We have found that a lot of people *didn't* manage to vote. Did you vote in your **local** election? W25

- o Yes, I voted
- o No, I did not vote
- ³ O There wasn't a local election in my area
- 99999 O Don't know

mayorTurnout if profile_oslaua in [108, 184, 185, 186, 187, 188, 34, 35, 36, 37, 38, 39, 40, 41, 42, 43,44, 45, 46, 47, 48, 78,70, 71, 72, 73, 74,58, 59, 60, 61, 62, 63, 64,96, 97, 99,65, 66, 67, 68, 69,97,50,45,55,39]

SINGLE CHOICE W21

Talking to people about the Mayoral Election on the 6th May, we have found that a lot of people *didn't* manage to vote. Did you vote in the Mayoral Election in your area? W21

- o Yes, voted
- ⁰ O No, did not vote
- There wasn't a Mayoral Election in my area
- 99999 o Don't know

localTurnout

localTurnout	SINGLE CHOICE	W7
	SHINGLE CHOICE	VV /

How likely is it that you will vote in the local elections on May 5th?

- o Very likely that I will vote
- ^⁴ o Fairly likely
- Neither likely nor unlikely
- ² O Fairly unlikely
- O Very unlikely that I will vote
- 99 O Don't know

localElectionVote

localElectionVote if localTurnoutRetro==1

SINGLE CHOICE

W6W7W8W14W W2 16W21W23W25

Which party did you vote for in the local elections?

- o Conservative
- ² O Labour
- ³ o Liberal Democrat
- O Scottish National Party (SNP)

Show if country==2

⁵ O Plaid Cymru

Show if country==3

- O United Kingdom Independence Party (UKIP)
- ⁷ O Green Party
- 8 O British National Party (BNP)
- Other (open [localElectionVoteOth])
- o Reform UK W21W23W25
- 9999 o Don't know

localElectionVoteScot

localElectionScotRank1

localElectionVoteScot if localTurnoutRetro==1 and country==2

RANKED CHOICE

W23

Which party did you vote for in the local elections?

loca	alEle	ctionScotRank				
loca	ocalElectionScotRank3					
loca	alEle	ctionScotRank4				
loca	alEle	ctionScotRank5				
loca	alEle	ctionScotRank6				
loca	alEle	ctionScotRank7				
1	0	Conservative				
2	0	Labour				
3	0	Liberal Democrat				
4	0	Scottish National Party (SNP)				
7	0	Green Party				
12	0	Reform UK				
9	0	Other (open [localElectionVoteOth])				
9999	0	Don't know				

bedfordMayor if localTurnoutRetro==1 and oslaua in [110]

grid W16

Which candidates did you choose for your first and second preference in the Bedford Mayoral Election?

bedfordFirstChoice

bedfordSecondChoice

bearoraseconachoice		
0	O Did not choose a candidate	
1	Giovanni Carafano (Conservative)	
2	○ Jenni Jackson (Labour)	
3	Dave Hodgson (Liberal Democrat)	
6	Adrian Haynes (UKIP)	
7	Adrian Spurrell (Green Party)	
9999	O Don't Know	

bedfordMayor if mayorTurnout==1 and oslaua in [110]

grid W25

Which candidate did you vote for in the Bedford Mayoral Election?

- 0 O Did not choose a candidate
- Tom Wootton (Conservative)
- ² O Saqhib Ali (Labour)
- Dave Hodgson (Liberal Democrat)
- Adrian Spurrell (Green Party)
- 8 O Alberto Thomas (Heritage Party)
- o Don't Know

leicesterMayor if mayorTurnout==1 and oslaua in [89]

grid W25

Which candidate did you vote for in the Leicester Mayoral Election?

- 0 O Did not choose a candidate
- Sanjay Modhwadia (Conservative)
- Peter Soulsby (Labour)
- ³ Permit Singh Gill (Liberal Democrat)
- O Mags Lewis (Green Party)
- Steve Score (TUSC)
- O Rita Patel (Independent)
- 99999 O Don't Know

mansfieldMayor if mayorTurnout==1 and oslaua in [324]

grid W25

Which candidate did you vote for in the Bedford* Mayoral Election?

- 0 O Did not choose a candidate
- Andre Camilleri (Conservative)
- ² Andy Abrahams (Labour)
- Mick Barton (Mansfield Independent)
- 8 O Karen Seymour (TUSC)
- ¹⁵ O Julie Margaret Tasker-Love-Birks (Independent)
- 9999 O Don't Know

^{*}Question mentioned Bedford in error.

middlesbroughMayor if mayorTurnout==1 and oslaua in [71]

grid W25

Which candidate did you vote for in the Middlesbrough Mayoral Election?

- 0 O Did not choose a candidate
- John Henry Cooper (Conservative)
- ² O Chris Cooke (Labour)
- ¹³ O Andy Preston (Independent)
- ¹⁴ O Jon Rathmell (Independent)
- 99999 O Don't Know

csplLocals

W25

How fairly do you think the recent local elections in England were conducted?

goo	dConductLocals	Local elections were conducted fairly Local elections were conducted unfairly
1	0	Conducted fairly
2		2
3	0	3
4	0	4
5	0	Conducted unfairly
9999	0	Don't know

voterIDSupport

single W25

Do you support or oppose requiring people to show photo identification before they can vote?

- Strongly oppose
- o Oppose
- Neither support nor oppose
- ⁴ O Support
- Strongly support
- 9999 o Don't know

voterIDViews if getsHuddy==1

dyngrid W25

At the next general election, all UK voters will be required to present photo identification at polling stations such as a passport, driving licence, or a free voter authority certificate. How much do you agree or disagree with the following statements about voter identification?

voterIDConfident Voter ID makes me more confident in election

results

voterIDFraud Voter ID prevents fraud

voterIDVote Voter ID makes me less likely to vote

voterIDDifficult Voter ID makes voting more difficult

Strongly disagree

² o Disagree

Neither agree nor disagree

⁴ • Agree

Strongly agree

9999 O Don't know

copelandMayor if localTurnoutRetro==1 and oslaua [192]

grid W16

Which candidates did you choose for your first and second preference in the Copeland Mayoral Election?

copelandFirstChoice

copelandSecondChoice

0	O Did not choose a candidate
1	 Chris Whiteside (Conservative)
2	Steve Gibbons (Labour)

Mike Starkie (Independent)

o Don't Know

leicesterMayor if localTurnoutRetro==1 and oslaua in [89]

grid W16

Which candidates did you choose for your first and second preference in the Leicester Mayoral Election?

leicesterFirstChoice

leicesterSecondChoice

0	O Did not choose a candidate
1	Sandip Verma (Conservative)
2	Peter Soulsby (Labour)
3	Nigel Porter (Liberal Democrat)
6	Stuart Young (UKIP)
7	Mags Lewis (Green Party)
9	Sanjay Gogia (Independent)
13	Stephen Score (Socialist Alternative)
9999	O Don't Know

mansfieldMayor if localTurnoutRetro==1 and oslaua in [324]

grid W16

Which candidates did you choose for your first and second preference in the Mansfield Mayoral Election?

mansfieldFirstChoice

mansfieldSecondChoice

0	Did not choose a candidate
1	George Jabbour (Conservative)
2	Andy Abrahams (Labour)
9	Kate Allsop (Mansfield Independent)
13	Steve Garner (Independent)
14	Phillip Shields (Independent)
9999	O Don't Know

middlesbroughMayor if localTurnoutRetro==1 and oslaua in [71]

grid W16

Which candidates did you choose for your first and second preference in the Middlesbrough Mayoral Election?

middlesbroughFirstChoice	
middlesbroughSecondChoi ce	
0	O Did not choose a candidate
1	 Ken Hall (Conservative)
2	Mick Thompson (Labour)
9	Peter Longstaff (Independent)
13	Andy Preston (Independent)
9999	O Don't Know

northOfTyneMayor if localTurnoutRetro==1 and oslaua in [54,55,76]]

grid W16

Which candidates did you choose for your first and second preference in the North of Tyne Mayoral Mayoral Election?

northOfTyneFirstChoice		
northOfTyneSecondChoic e		
0	0	Did not choose a candidate
1	0	Charlie Hoult (Conservative)
2	0	Jamie Driscoll (Labour)
3	0	John Appleby (Liberal Democrats)
6	0	Hugh Jackson (UKIP)
9	0	John McCabe (Independent)
9999	0	Don't Know

mayorTurnout if profile_oslaua in [108, 184, 185, 186, 187, 188, 34, 35, 36, 37, 38, 39, 40, 41, 42, 43,44, 45, 46, 47, 48, 78,70, 71, 72, 73, 74,58, 59, 60, 61, 62, 63, 64,96, 97, 99,65, 66, 67, 68, 69,97,50,45,55,39]

SINGLE CHOICE W21

Talking to people about the Mayoral Election on the 6th May, we have found that a lot of people *didn't* manage to vote. Did you vote in the Mayoral Election in your area? W21

- ¹ O Yes, voted
- ° O No, did not vote
- There wasn't a Mayoral Election in my area
- 9999 O Don't know

mayorTurnout if profile_oslaua in [49,50,51,52,8,12,23,25,30,259]

SINGLE CHOICE W23

Talking to people about the Mayoral Election on the 6th May, we have found that a lot of people *didn't* manage to vote. Did you vote in the Mayoral Election in your area? W23

- o Yes, voted
- ° O No, did not vote
- ³ O There wasn't a Mayoral Election in my area
- 9999 o Don't know

mayorTurnout if profile_oslaua in [110,89,324,71]

SINGLE CHOICE W25

Did you vote in the **mayoral** election in your area?

- o Yes, voted
- ° O No, did not vote
- There wasn't a Mayoral Election in my area

9999 o Don't know

cambridgeMayor if mayorTurnout==1 and oslaua in [108, 184, 185, 186, 187, 188]

grid W21

Which candidates did you choose for your first and second preference in the Cambridgeshire and Peterborough Mayoral Election?

cambridgeFirstChoice	First choice	
cambridgeSecondChoice	Second choice	
0	O Did not choose a candidate	
1	James Palmer (Conservative)	
2	Nik Johnson (Labour)	
3	Aidan Van de Weyer (Liberal Democrat)	
9999	O Don't Know	

gmMayor if mayorTurnout==1 and oslaua in [34, 35, 36, 37, 38, 39, 40, 41, 42, 43]

grid W21

Which candidates did you choose for your first and second preference in the Greater Manchester Mayoral Election?

gmFirstChoice		First choice
gmSecondChoice		Second choice
0	0	Did not choose a candidate
1	0	Laura Evans (Conservative)
2	0	Andy Burnham (Labour)
3	0	Simon Lepori (Liberal Democrat)
7	0	Melanie Horrocks (Green Party)
12	0	Nick Buckley (Reform UK)
13	0	Stephen Morris (English Democrats)
14	0	Marcus Farmer (Independent)
15	0	Alex Marvel (Independent)
16	0	David Sutcliffe (Independent)
9999	0	Don't Know

liverpoolRegionMayor if mayorTurnout==1 and oslaua in [44, 45, 46, 47, 48, 78]

grid W21

Which candidates did you choose for your first and second preference in the Liverpool City Region Mayoral Election?

liverpoolRegionFirstChoic e		First choice
liverpoolRegionSecondCh oice		Second choice
0	0	Did not choose a candidate
1	0	Jade Marsden (Conservative)
2	0	Steve Rotheram (Labour)
3	0	David Newman (Liberal Democrat)
7	0	Gary Cargill (Green Party)
9999	0	Don't Know

teesRegionMayor if mayorTurnout==1 and oslaua in [70, 71, 72, 73, 74]

grid W21

Which candidates did you choose for your first and second preference in the Tees Valley Mayoral Election?

teesRegionFirstChoice	•••••	First choice
teesSecondChoice		Second choice
0	0	Did not choose a candidate
1	0	Ben Houchen (Conservative)
2	0	Jessie Joe Jacobs (Labour)
9999	0	Don't Know

westMidMayor if mayorTurnout==1 and oslaua in [58, 59, 60, 61, 62, 63, 64]

grid W21

Which candidates did you choose for your first and second preference in the West Midlands Mayoral Election?

westMidFirstChoice		First choice
westMidSecondChoice		Second choice
0	0	Did not choose a candidate
1	0	Andy Street (Conservative)
2	0	Liam Byrne (Labour)
3	0	Jenny Wilkinson Democrat)
7	0	Steve Caudwell (Green Party)
12	0	Pete Durnell (Reform UK)
9999	0	Don't Know

westEngMayor if mayorTurnout==1 and oslaua in [96, 97, 99]

grid W21

Which candidates did you choose for your first and second preference in the West of England Mayoral Election?

westEngFirstChoice		First choice
westEngSecondChoice		Second choice
0	0	Did not choose a candidate
1	0	Samuel Williams (Conservative)
2	0	Dan Norris (Labour)
3	0	Stephen Williams Democrat)
7	0	Jerome Thomas (Green Party)
9999	0	Don't Know

westYorkMayor if mayorTurnout==1 and oslaua in [65, 66, 67, 68, 69]

grid W21

Which candidates did you choose for your first and second preference in the West Yorkshire Mayoral Election?

westYorkFirstChoice		First choice
westYorkSecondChoice		Second choice
0	0	Did not choose a candidate
1	0	Matt Robinson (Conservative)
2	0	Tracy Brabin (Labour)
3	0	Stewart Golton Democrat)
7	0	Andrew Cooper (Green Party)
12	0	Waj Ali (Reform UK)
13	0	Therese Hirst (English Democrats)
14	0	Bob Buxton (Yorkshire Party)
9999	0	Don't Know

bristolMayor if mayorTurnout==1 and oslaua in [97]

grid W21

Which candidates did you choose for your first and second preference in the Bristol Mayoral Election?

bristolFirstChoice		First choice
bristolSecondChoice		Second choice
0	0	Did not choose a candidate
1	0	Alastair Watson (Conservative)
2	0	Marvin Rees (Labour)
3	0	Caroline Gooch Democrat)
7	0	Sandy Hore-Ruthven (Green Party)
12	0	Robert Clarke (Reform UK)
13	0	Tom Baldwin (Trade Unionist and Socialist Coalition)
14	0	Sean Donnelly (Independent)
15	0	John Langley (Independent)
16	0	Oska Shaw (Independent)
9999	0	Don't Know

doncasterMayor if mayorTurnout==1 and oslaua in [50]

grid W21

Which candidates did you choose for your first and second preference in the Doncaster Mayoral Election?

doncasterFirstChoice		First choice
doncasterSecondChoice		Second choice
0	0	Did not choose a candidate
1	0	James Hart (Conservative)
2	0	Ros Jones (Labour)
7	0	Warren Draper (Green Party)
12	0	Surjit Duhre (Reform UK)
14	0	Andy Budden (Yorkshire Party)
15	0	Joan Briggs (Independent)
16	0	Frank Calladine (Independent)
9999	0	Don't Know

liverpoolMayor if mayorTurnout==1 and oslaua in [45]

grid W21

Which candidates did you choose for your first and second preference in the Liverpool Mayoral Election?

liverpoolFirstChoice		First choice
liverpoolSecondChoice		Second choice
0	0	Did not choose a candidate
1	0	Katie Burgess (Conservative)
2	0	Joanne Anderson (Labour)
3	0	Richard Kemp (Liberal Democrats)
7	0	Tom Crone (Green Party)
13	0	Roger Bannister (Trade Union and Socialist Coalition)
14	0	Steve Radford (Liberal Party)
15	0	Stephen Yip (Independent)
9999	0	Don't Know

northOfTyneMayor if mayorTurnout==1 and oslaua in [55]

grid W21

Which candidates did you choose for your first and second preference in the North Tyneside Mayoral Election?

northOfTyneFirstChoice		First choice
northOfTyneSecondChoic e		Second choice
0	0	Did not choose a candidate
1	0	Steve Robinson (Conservative)
2	0	Norma Redfearn (Labour)
3	0	John Appleby (Liberal Democrats)
6	0	Jack Thomson (UKIP)
9999	0	Don't Know

salfordMayor if mayorTurnout==1 and oslaua in [39]

grid W21

Which candidates did you choose for your first and second preference in the Salford Mayoral Election?

salfordFirstChoice		First choice
salfordSecondChoice		Second choice
0	0	Did not choose a candidate
1	0	Arnie Saunders (Conservative)
2	0	Paul Dennett (Labour)
3	0	Jake Overend (Liberal Democrats)
7	0	Wendy Olsen (Green Party)
13	0	Stephen Ord (Independent)
14	0	Stuart Cremins (Independent)
9999	0	Don't Know

southYorksMayor if mayorTurnout==1 and oslaua in [49,50,51,52]

grid W23

Which candidates did you choose for your first and second preference in the South Yorkshire Mayoral Election?

southYorksFirstChoice		First choice
southYorksSecondChoice		Second choice
0	0	Did not choose a candidate
1	0	Clive Watkinson (Conservative)
2	0	Oliver Coppard (Labour)
3	0	Joe Otten (Liberal Democrats)
7	0	Bex Whyman (Green Party)
13	0	David Bettney (Social Democratic Party)
14	0	Simon Biltcliffe (Yorkshire Party)
9999	0	Don't Know

croydonMayor if mayorTurnout==1 and oslaua in [8]

grid W23

Which candidates did you choose for your first and second preference in the Croydon Mayoral Election?

croydonFirstChoice		First choice
croydonSecondChoice		Second choice
0	0	Did not choose a candidate
1	0	Jason Perry (Conservative)
2	0	Val Shawcross (Labour)
3	0	Richard Michael Howard (Liberal Democrats)
7	0	Peter Underwood (Green Party)
13	0	Farah London (Taking the Initiative Party)
14	0	Winston McKenzie (Independent)
15	0	Gavin Palmer (Independent)
16	0	Andrew Pelling (Independent)
9999	0	Don't Know

hackneyMayor if mayorTurnout==1 and oslaua in [12]

grid W23

Which candidates did you choose for your first and second preference in the Hackney Mayoral Election?

hackneyFirstChoice		First choice
hackneySecondChoice		Second choice
0	0	Did not choose a candidate
1	0	Oliver Hall (Conservative)
2	0	Philip Glanville (Labour)
3	0	Helen Baxter (Liberal Democrats)
7	0	Zoë Garbett (Green Party)
13	0	Gwenton Dennis Sloleyn (People Before Profit)
9999	0	Don't Know

lewishamMayor if mayorTurnout==1 and oslaua in [23]

grid W23

Which candidates did you choose for your first and second preference in the Lewisham Mayoral Election?

lewishamFirstChoice		First choice
lewishamSecondChoice		Second choice
0	0	Did not choose a candidate
1	0	Caroline Attfield (Conservative)
2	0	Damien Egan (Labour)
3	0	Chris Maines (Liberal Democrats)
7	0	Nick Humberstone (Green Party)
13	0	Andy Beadle (Trade Union and Socialist Coalition)
14	0	Maureen Martin (Christian Peoples Alliance)
15	0	Roger NM Mighton (Independent)
9999	0	Don't Know

newhamMayor if mayorTurnout==1 and oslaua in [25]

grid W23

Which candidates did you choose for your first and second preference in the Newham Mayoral Election?

newhamFirstChoice		First choice
newhamSecondChoice		Second choice
0	0	Did not choose a candidate
1	0	Attic Rahman (Conservative)
2	0	Rokhsana Fiaz (Labour)
3	0	Saleyha Ahsan (Liberal Democrats)
7	0	Robert Alexander Callender (Green Party)
13	0	Lois Austin (Trade Union and Socialist Coalition)
14	0	Simeon Adewole Ademolake (Christian Peoples Alliance)
15	0	Mehmood Mirza (Independent)
9999	0	Don't Know

towerHamletsMayor if mayorTurnout==1 and oslaua in [30]

grid W23

Which candidates did you choose for your first and second preference in the Tower Hamlets Mayoral Election?

towerHamletsFirstChoice		First choice
towerHamletsSecondChoi ce		Second choice
0	0	Did not choose a candidate
1	0	Elliott Weaver (Conservative)
2	0	John Biggs (Labour)
3	0	Rabina Khan (Liberal Democrats)
7	0	Andrew Wood (Green Party)
13	0	Hugo Pierre (Trade Union and Socialist Coalition)
14	0	Lutfur Rahman (Aspire)
15	0	Pamela Anne Holmes (Independent))
9999	0	Don't Know

watfordMayor if mayorTurnout==1 and oslaua in [259]

grid W23

Which candidates did you choose for your first and second preference in the Watford Mayoral Election?

watfordFirstChoice		First choice
watfordSecondChoice		Second choice
0	0	Did not choose a candidate
1	0	Binita Mehta-Parmar (Conservative)
2	0	Asif Khan (Labour)
3	0	Peter Taylor (Liberal Democrats
9999	0	Don't Know

voteMethodEurope

voteMethodEurope if euroTurnoutRetro==1

W2W MULTIPLE CHOICE 16

Thinking back to Election Day on May 22nd, which of the following describes how you cast your ballot? *Tick all that apply.* (W2)

Thinking back to European Parliament Election Day on May 23rd, which of the following describes how you cast your ballot? *Tick all that apply.* (W16)

voteMethodEurope_2 O I visited the polling station on my own

voteMethodEurope_3 O I visited the polling station with another person who voted

Module: Networks

discussPol

discussPolDays

SCALE W2W4W5W6 18

W8W11W12W17W

During the last week, roughly on how many days did you talk about politics parties with other people?

- o o − I did not discuss politics last week
- ¹ 0 1
- ² 0 2
- ³ 0 3
- 4 0 4
- ⁵ 0 5
- ⁶ 0 6
- ⁷ o 7 I discussed politics every day last week
- 99 O Don't know

discussantNameGenerator

discussantNameGenerator

grid-open

W2W4

Can you think of anyone you sometimes talk to about politics? These people might or might not be relatives. *Provide up to three names starting from the top box. For example, if you only to talk to one person please fill in the top box, if you talk to two people please fill in the top two boxes, if you do not talk to anybody please skip the question.* (If you prefer, you can provide a nickname or initials)

name1 o Name 1

name2 O Name 2

name3 O Name 3

Note: the text data for names are not included in data releases to preserve anonymity. Instead name1, name2 and name3 are binary variables indicating whether a name was given.

discussants Relationship

discussantsRelationship- Show if name1[0] or name2[0] or name3[0]

GRID W2W4W

What is your relationship to each of these people?

ROWS

relationshipName1- Show if name1[0] \$name1

relationshipName2- Show if name2[0] \$name2

relationshipName3- Show if name3[0] \$name3

COLUMNS

¹ O Your spouse or partner

- ² o Another relative
- ³ O A friend
- ⁴ O A neighbour or co-worker
- ⁷ O Other

discussantsSameAddress – Show if name1[0] or name2[0] or name3[0]

MULTIPLE CHOICE W2W4W 12

Which, if any, of these people live at the same address as you? *Please tick all that apply.*

discussantsSameAddress _1	\$name1	Show if name1[0]
discussantsSameAddress _2	\$name2	Show if name2[0]
discussantsSameAddress _3	\$name3	Show if name3[0]
	None of these people live at the same address as me	Not randomized, exclude other punches
	Don't know	Exclude other punches

discussantsDays1

discussPolDaysD1- Show if name1[0]

SCALE W2W4

On how many days during the last week did you talk about politics and the political parties with \$name1?

Max 7
min 0
dk 9999

discussantsDays2

discussPolDaysD2- Show if name2[0]

SCALE W2W4

On how many days during the last week did you talk about politics and the political parties with \$name2?

discussantsDays3

discussPolDaysD3- Show if name3[0]

SCALE W2W4

On how many days during the last week did you talk about politics and the political parties with \$name3?

Max 7 min 0 dk 9999

discussantClass

discussantClass- Show if name1[0] or name2[0] or name3[0]

GRID W2

Do you ever think of each of these people as belonging to any particular class?

ROWS

discussantClassName1- Show if name1[0] \$name1

discussantClassName2- Show if name2[0] \$name2

discussantClassName3- Show if name3[0] \$name3

COLUMNS

¹ O Yes, middle class

² • Yes, working class

³ o Yes, other

999 O Don't know

discussant_Ethnicity

discussantEthnicity- Show if name1[0] or name2[0] or name3[0]

GRID W

Which of these people do you consider to be part of the same ethnic group as you?

ROWS

discussantEthnicity1- Show if name1[0] \$name1

discussantEthnicity2- Show if name2[0] \$name2

discussantEthnicity3- Show if name3[0] \$name3

COLUMNS

Same ethnicity

² O Different ethnicity

99 O Don't know

discussantVote

discussantVote- Show if name1[0] or name2[0] or name3[0]

GRID W2W4W 12

Which political party do you think each of these people usually votes for?

discussantVoteName1- Show if name1[0] \$name1

discussantVoteName2- Show if name2[0] \$name2

discussantVoteName3- Show if name3[0] \$name3

COLUMNS

¹ O Labour

² o Conservative

³ O Liberal Democrat

⁴ ○ SNP Show if country==2

⁵ O Plaid Cymru Show if country==3

6 O Greens

⁷ O UKIP

8 O BNP

⁹ O Other

¹⁰ O They do not vote

o Don't know

discussant Turnout EU

discussantTurnoutEU- Show if name1[0] or name2[0] or name3[0]

GRID

W2 W4

As far as you know, did each of these people vote in the recent European Elections?

ROWS

discussantturnoutName1- Show if name1[0] \$name1

discussantturnoutName2- Show if name2[0] \$name2

discussantturnoutName3- Show if name3[0] \$name3

COLUMNS

- O No, didn't vote
- ¹ O Yes, they voted
- 99 O Don't know
- ² O They were not eligible to vote

discussantsAskedYouToVote- Show if youngPerson and youngPerson !=1

MULTIPLE W2W1 CHOICE 2

Thinking back to the day of the elections on May 22nd, did any of these people ask you to go to vote together? *Please tick all that apply.*

askVoteDiscuss1	□ \$name1	Show if name1[0]
askVoteDiscuss2	□ \$name2	Show if name2[0]
askVoteDiscuss3	□ \$name3	Show if name3[0]
askVotePartner	□ Your partner or spouse	Show if relationshipname1 != 1 and relationshipname2 != 1 and relationshipname3 != 1
askVoteLivingWith	☐ Someone else living at the same address as you	
askVoteOther	 Any other person not mentioned above 	
	□ None of these	Exclude other punches
	□ Don't know	Exclude other punches

discussants Accompanied Vote

discussantsAccompaniedVote- Show if voteMethodEurope.has_any ([3,4])

MULTIPLE CHOICE

W2

You said earlier that you went to vote on May 22nd with someone else. Who was that?

discussantsAccompaniedVote_1	\$name1	Show if name1[0]
discussantsAccompaniedVote_2	\$name2	Show if name2[0]
discussantsAccompaniedVote_3	\$name3	Show if name3[0]
discussantsAccompaniedVote_4	Your partner or spouse	Show if relationshipname1 != 1 and relationshipname2 != 1 and relationshipname3 != 1
discussantsAccompaniedVote_5	Someone else living at the same address as you	
discussantsAccompaniedVote_6	Any other person not mentioned above and not living at your address	
discussantsAccompaniedVote_no	None of these	Exclude other punches
discussantsAccompaniedVote_dk	Don't know	Exclude other punches

discussantApprovalVote

discussantApprovalVote- Show if (youngPerson and youngPerson !=1) and (name1[0] or name2[0] or name3[0])

DYNAMIC W2W4W 12

Do you think this person cares whether or not you voted in the European Elections? (W2)

Do you think this person cares whether or not you vote in the General Election on May 7th? (W4)

ROWS

discussantApprovalVoteName1- Show if name1[0] \$name1

discussantApprovalVoteName2- Show if name2[0] \$name2

discussantApprovalVoteName3- Show if name3[0] \$name3

COLUMNS

¹ o Yes

² o No

99 O Don't know

eesEUGrid-Show if getsPTV==1

GRID W1W2W3W4W6

Some say European unification should be pushed further. Others say it has already gone too far. What is your opinion? And where would you place the following parties on this scale?

roworder randomize

ROWS

eesEUIntegrationSelf Yourself

eesEUIntegrationCon Conservatives

eesEUIntegrationLab Labour

eesEUIntegrationLD Liberal Democrats

eesEUIntegrationUKIP UKIP

eesEUIntegrationGreen Greens W2W3W4W6

eesEUIntegrationSNP- Show if country==2 SNP

eesEUIntegrationPC- Show if country==3 Plaid Cymru

COLUMNS

0	0	0	Unification has already gone too far
1	0	1	
2	0	2	
3	0	3	
4	0	4	
5	0	5	
6	0	6	
7	0	7	
8	0	8	
9	0	9	
10	0	10	Unification should be pushed further
99 99	0	Don't know	

EUIntegrationGrid

EUIntegrationGrid-Show if getsPTV==2 and getsEUTT==2

GRID

W1_W4 W6_W14 W15W16 W17W18W19W21W22W23W24W25

Some people feel that Britain should do all it can to unite fully with the European Union. Other people feel that Britain should do all it can to protect its independence from the European Union. Where would you place yourself and the political parties on this scale? W1_W4 W6_W14

Some people feel that Britain should do all it can to unite fully with the European Union. Other people feel that Britain should do all it can to protect its independence from the European Union. Where would you place **yourself** on this scale? W15W16W17W18W19W20W21W22W23W24W25

And where would you place the political parties on this scale? W15W16W17W18W19W20W21W22W23W24W25

roworder	randomize		
ROWS			
EUIntegrationSelf		Yourself	
EUIntegrationCon		Conservatives	
EUIntegrationLab		Labour	
EUIntegrationLD		Liberal Democrats	
EUIntegrationUKIP		UKIP	Not from W19
EUIntegrationGreen		Greens	Not W1
EUIntegrationSNP- S	how if country==2	SNP	
EUIntegrationPC- Sh	ow if country==3	Plaid Cymru	
EUIntegrationTIG		The Independent Group/Change UK	W15W16
EUIntegrationBrexit		Brexit Party/Reform UK	W16W17W18W19

COLUMNS		IS	
0	0	0	Unite fully with the European Union
1	0	1	
2	0	2	
3	0	3	
4	0	4	
5	0	5	
6	0	6	
7	0	7	
8	0	8	
9	0	9	
10	0	10	Protect our independence
99 99	0	Don't know	

Icalf	USTies	gric
9611	UJ I IES	giic

GRID

W19

Some people think Britain should have much closer economic ties with the United States, while other people think that Britain should protect its independence from the United States? What do you think?

ROWS selfUSTie1		ïe1 Yourself
COLU	JMN	S
0	0	0 Much closer economic ties to the US
1	0	1
2	0	2
3	0	3
4	0	4
5	0	5
6	0	6
7	0	7
8	0	8
9	0	9
10	0	10 Protect our independence from the US
999 9	0	Don't know

self EUC ertain Grid

Se	elfE	UCertainGrid	GRID	W1W2W4W6 W7		
SC	Now thinking about the scale above, some people feel very certain about their own position on this scale, while others may feel somewhat certain or not at all certain. How certain are you about your position on this scale?					
ROV se		Certain				
COL	UMN	NS				
3	0	Not at all certain				
2	0	Somewhat certain				
1	0	Very certain				
99 99	0	Don't know				

partyEUTTGrid		W1W2W4W6
(1) <u>— — — — — — — — — — — — — — — — — — —</u>	GRID	W7

And where would you place the political parties on this scale?

ROWS

EUIntegrationTTCon Conservatives

EUIntegrationTTLab Labour

EUIntegrationTTLD Liberal Democrats

EUIntegrationTTUKIP UKIP

EUIntegrationTTGreen Greens W2W4W6W7

EUIntegrationTTTIG Change UK – The Independent Group W15W16

EUIntegrationTTBrexit The Brexit Party/Reform UK W16

COLUMNS

° O Unite fully with the European Union

¹ 0 1

2 0 2

³ 0 3

4 0 4

⁵ 0 5

6 0 6

⁷ o 7

8 0 8

9 0 9

¹⁰ O 10 Protect our independence from the European Union

99 O Don't know

partyEUTTGrid

partyEUTTGrid2

GRID

W15W16W17

And where would you place the party leaders on this scale?

ROWS

EUIntegrationMay Theresa May W15W16

EUIntegrationJohnson Boris Johnson W17W18

EUIntegrationCorbyn Jeremy Corbyn

COLUMNS

° ○ 0 Unite fully with the European Union

- ¹ 0 1
- 2 0 2
- ³ 0 3
- 4 0 4
- 5 0 5
- 6 0 6
- ⁷ 0 7
- 8 0 8
- 9 0 9
- ¹⁰ O 10 Protect our independence from the European Union
- 99 O Don't know

brexitNextPref

SINGLE

W17W18W19

What do you think Britain should do next about Brexit?

- o Cancel Brexit without a referendum
- O Have a referendum on a deal
- Leave with a deal with no referendum
- Leave with no deal
- Other [brexitPrefOth] [open prompt = "please specify"]
- Don't know

cantLiveWithEU

MULTIPLE W17W18W19

And which of these next steps would be completely **unacceptable** to you? *Tick all that apply*

- Cancel Brexit without a referendum
- ² O Have a referendum on a deal
- Leave with a deal with no referendum
- Leave with no deal
- Other [brexitPrefOth] [open prompt = "please specify"]
- Don't know

ptyBrexitPref GRID W17W18

...and what do you think each of the parties would do next if it were up to them?

conBrexitPref Conservatives

labBrexitPref Labour

IdBrexitPref Liberal Democrats

snpBrexitPref if country==2 SNP

pcBrexitPref if country==3 Plaid Cyrmu

greenBrexitPref Greens

brexitBrexitPref Brexit Party/Reform UK

- ¹ o Cancel Brexit without a referendum
- ² O Have a referendum on a deal
- O Leave with a deal with no referendum
- ⁴ O Leave with no deal
- 99 O Don't know

certaintyEUTTGrid

certaintyEUTTGrid

W1W2W4W6W7W8W

GRID

14

And how certain are you of the position of the parties on the scale above?

ROWS

certaintyEUCon Conservatives

certaintyEULab Labour

certaintyEULD Liberal Democrats

certaintyEUUKIP UKIP

certaintyEUGreen Greens W2W4W6

certaintyEUSNP Show if country==2 SNP W7

certaintyEUPC Show if country==3 Plaid Cymru W7W8

W7W8

- ¹ O Not at all certain
- 2 O Somewhat certain
- ³ O Very certain
- 99 O Don't know

coalitionGrid

coalitionGrid W1W2W3W4W6W DYNAMIC GRID 11

Thinking about coalition government (when more than one party forms the government), how much do you agree or disagree with the following statements?

roworder randomize

ROWS

difficultBlameCoalition It is more difficult to know who to blame when parties govern in

coalition

singlePartyEffective Coalition governments are more effective than single party

governments W17

coalitionInTune Coalition governments are more in tune with the public than

governments formed of one party

coalitionDontDeliver Parties cannot deliver on their promises when they govern in

coalition

- ¹ O Strongly disagree
- ² o Disagree
- ³ O Neither agree nor disagree
- ⁴ o Agree
- ⁵ Strongly agree
- 99 O Don't know

immigEcon

W1W2W3W4 W8W10W11W13W14W15W16W17W

W7 20W21W22W23W24W25

Do you think immigration is good or bad for Britain's economy?

SCALE

max 7 (Good for economy)
min 1 (Bad for economy)

dk 9999

immigCultural

W8W10W11W13W14W15W16W1

SCALE W1W2W3W4W7 7W20W24

And do you think that immigration undermines or enriches Britain's cultural life?

max 7 min 1

dk 9999

voteNormsGrid

voteNormsGrid W1W2W3W4W6W12W17W DYNAMIC GRID 18

How much do you agree or disagree with the following statements?

roworder randomize

ROWS

dutyToVote2 It is every citizen's duty to vote in an election W14W15W17

socialPressureVote Most people I know usually vote in general elections

- ¹ O Strongly disagree
- ² o Disagree
- ³ O Neither agree nor disagree
- ⁴ o Agree
- ^⁵ Strongly agree
- 99 O Don't know

inequalityChange

inequalityChan ge

SINGLE CHOICE

W2W3W4

Do you think the difference in incomes between rich people and poor people in the UK today is larger, smaller, or about the same as it was 20 years ago?

- ¹ O Larger
- ² o Smaller
- ³ O About the same
- 99 O Don't know

changeInequality

SINGLE CHOICE

W21

Do you think that the level of economic inequality in Britain (the gap between rich and poor) is getting higher, lower, or staying about the same?

- O Getting much lower
- ² O Getting lower
- ³ O Staying about the same
- 6 Getting higher
- ⁵ Getting much higher
- 99 O Don't know

inequalityChangeLarger

inequalityChangeLarger- Show if inequalityChange==1 Would you say the difference in incomes is much larger or somewhat larger?			W2W3W4	
1	0	Much larger		
2		Much larger Somewhat larger		
99	0	Don't know		

$\underline{inequality Change Smaller}$

	- 9 -	iant) changesmaner			
inequalityChangeSmaller- Show if inequalityChange==2 SINGLE CHOICE W2W3W					
W	Would you say the difference in incomes is much smaller or somewhat smaller?				
1	0	Much smaller			
2	0	Somewhat smaller			
99	0	Don't know			

inequality Good Bad

inequalityGoodB ad

SINGLE CHOICE

W2W3W4

And do you think this is a good thing, a bad thing, or haven't you thought about it?

- ¹ O Good thing
- ² O Bad thing
- ³ O Haven't thought about it
- 99 O Don't know

socialCare

socialCare SCALE W13

Should social care for the elderly be paid from general taxation or from the person's own money (if necessary by selling their home)?

max 5 (Own money)
min 1 (Taxation)
dk_text Don't know

dk 9999

efficacyGrid

W1W2W3W4W6W7 W10W11W15W16W

DYNAMIC GRID

W8 17W21W23W25

How much do you agree or disagree with the following statements?

roworder

randomize

efficacyUnderstand	I have a pretty good understanding of the important political issues facing our country	W9W15W16W17W25
antiIntellectual	I'd rather put my trust in the wisdom of ordinary people than the opinions of experts	W7W8W9W10W11W15W16W17W 20W21W23
efficacyTooMuchEffort	It takes too much time and effort to be active in politics and public affairs	W9W15W16W17W25
efficacyNotUnderstand	It is often difficult for me to understand what is going on in government and politics	W9W15W16W17W21W23W25
efficacyPolCare	Politicians don't care what people like me think	W9W15W16W17W21W23W25
efficacyVoteEffort- Show if youngPerson!=1	Going to vote is a lot of effort	W2W4W6
efficacyVoteEffort	Going to vote is a lot of effort	W11W25
efficacyEnjoyVote- Show if youngPerson!=1	Voting is an enjoyable experience	W2W4W6
efficacyEnjoyVote	Voting is an enjoyable experience	W25
smallPartyWastedVote	People who vote for small parties are throwing away their vote	W4W6W11W17W25
smallVoterPref	People should vote for the party they like the most, even if it's not likely to win	W4W6W17W25
efficacyNoMatter	It doesn't matter which political party is in power	W4W6W8W9W10W11W15W16W1 7W21W23W25
efficacyEU	I have a pretty good understanding of the important issues at stake in the EU referendum	W8

- ¹ o Strongly disagree
- ² o Disagree
- ³ O Neither agree nor disagree
- 4 o Agree
- ⁵ o Strongly agree
- 99 O Don't know

redist- Show if getsTT==2 or getsEUTT==1

W1W2W3W4W6 W10W11W12W13W14W15W16W17W18W19W W7 20W21W22W23W24W25

Some people feel that government should make much greater efforts to make people's incomes more equal. Other people feel that government should be much less concerned about how equal people's incomes are. Where would you place yourself and the political parties on this scale?

roworder randomize

ROWS

redistSelf Yourself

GRID

redistCon Conservatives

redistLab Labour

redistLD Liberal Democrats

redistUKIP UKIP Not W19W20W21

W22W23W24W2

5

redistSNP- Show if country==2 SNP

redistPC- Show if country==3 Plaid Cymru

redistGreen Greens W2W3W4W5W6

redistTIG The Independent Group

W15W16

redistBrexit Brexit Party/Reform UK W16W17W18W1

9W20W21W22W

23W24W25

COLU	JMN	IS	
0	0	0	Government should try to make incomes equal
1	0	1	
2	0	2	
3	0	3	
4	0	4	
5	0	5	
6	0	6	
7	0	7	
8	0	8	
9	0	9	
10	0	10	Government should be less concerned about equal incomes
99 99	0	Don't know	

defenceSpendingType if getsBrandenburg==1

DYNAMIC GRID W25

Britain's military spends money on many different things. Do you think Britain's military should spend more, less, or about the same share of its budget on each of the following?

ROWS

defenceSpendHire Hiring more soldiers

defenceSpendUpgrade Upgrading equipment to match NATO standards

defenceSpendEquipment Buying new equipment such as tanks, fighter jets and submarines

defenceSpendIntelligence Making better use of satellite and electronic monitoring

defenceSpendUN Deploying troops to UN peacekeeping missions

defenceSpendNATO Joint exercises with NATO allies

defenceSpendParade Military parades

- Spend much less of its budget
- Spend a bit less of its budget
- Spend about the same as now
- Spend a bit more of its budget
- 5 O Spend much more of its budget
- 99 O Don't know

environSpendingType if getsBrandenburg==1

DYNAMIC GRID W25

The government spends money on many different things to preserve the environment. Do you think the government should spend more, less or about the same share of its *environment* budget on each of the following?

ROWS

environCountryside Keeping the countryside clean and tidy

environWindFarms Investing in more wind farms

environSolar Investing in solar energy farms

environSpecies Protecting native British species

environCarbon Slowing down carbon emissions

environFlood Investing in flood defences

environForest Protecting Britain's historic forests and woodlands

- O Spend much less of its budget
- ² O Spend a bit less of its budget
- ³ O Spend about the same as now
- ⁴ O Spend a bit more of its budget
- ^⁵ O Spend much more of its budget
- 99 O Don't know

Module: topcuTavitsRedist if getsTT==1 and getsEUTT==2

selfRedistTTGrid

selfRedistTTGrid		W1W2W4
	GRID	W6
Some people feel that government should make	e much greater efforts to make	ke people's income

equal. Other people feel that government should be much less concerned about how equal people's incomes are. Where would you place yourself on this scale?

in	com	es are. Where would you place yourself on this scale?
ROV Re		TST1_1
COL	UMN	
0	0	0 Government should try to make incomes equal
1	0	1
2	0	2
3	0	3
4	0	4
5	0	5
6	0	6
7	0	7
8	0	8
9	0	9
10	0	10 Government should be less concerned about equal incomes
99	0	Don't know

selfPriorities if getsTT==1]

MULTIPLE W17W20

Which of these issues are most important to you? *Please tick all that apply*

selfPriorities_1 The economy

selfPriorities_2 Brexit

selfPriorities_3 The NHS

selfPriorities_4 Immigration

selfPriorities_5 Crime

selfPriorities_6 The environment

selfPriorities_7 None of these

0 oNo

1 oYes

99 O Don't know

selfRedistCertainGrid

W1W2W4W6 GRID W7

Now, thinking about the scale above. Some people feel very certain about their own position on this scale, while others may feel somewhat certain or not at all certain. How certain are you about your position on this scale?

selfRedistCertain

- ³ O Not at all certain
- ² o Somewhat certain
- ¹ O Very certain
- 99 O Don't know

redistGridTT W1W2W4W6
GRID W7

And where would you place the political parties on this scale?

	\sim				-
\mathbf{r}	. 1	м	Λ	1	`

redistTTCon Conservatives

redistTTLab Labour

redistTTLD Liberal Democrats

redistTTUKIP UKIP

redistTTGreen Greens W2W4W6

COLUMNS

° o O Government should try to make incomes equal

- 0 1
- 2 0 2
- ³ 0 3
- 4 0 4
- ⁵ 0 5
- ⁶ 0 6
- ⁷ o 7
- 8 0 8
- 9 0 9
- ¹⁰ O 10 Government should be less concerned about equal incomes
- 99 O Don't know

certainty Redist TTG rid

certaintyRedistTTGrid

GRID

W1W2W4W6W7

And how certain are you of the position of the parties on the scale above?

ROWS

certaintyRedistCon Conservatives

certaintyRedistLab Labour

certaintyRedistLD Liberal Democrats

certaintyRedistUKIP UKIP

certaintyRedistGreen Greens W2W4W6W7

COLUMNS

o Not at all certain

² o Somewhat certain

³ O Very certain

99 O Don't know

monarch

	nona		o you agree or disagree with the following sta	DYNGRID	W8W25
		ideii di	o you agree or alloagree with the following see	accinent.	
Rov	worde	r	randomize		
ROWS monarch Britain should continue to have a monarch		Britain should continue to have a mona	archy		
СО	LUMN	IS			
1		0	Strongly disagree		
2		0	Disagree		
3		0	Neither agree nor disagree		
4		0	Agree		
5		0	Strongly agree		
99	999	0	Don't know		

euGovtLeaflet

euGovtLeaflet	SINGLE CHOICE	\\/7\\/8

Have you received and read the UK Government's leaflet "Why the Government believes that voting to remain in the European Union is the best decision for the UK"?

- ¹ O Yes, I received and read it
- ² O Yes, I received it but I haven't read it
- ³ O No, I haven't received it
- 99 O Don't know

handed

handed
SINGLE CHOICE W8
Are you left or right handed?

- ¹ O Left handed
- ² O Right handed
- ³ O Both/neither
- 99 O Don't know

languageSkills

la	ngu	ageSkills	SINGLE CHOICE	W8	
Do	Do you speak any language other than English to a conversational level? (Scotland and England only)				
1	0	Yes			
0	0	No			
99 99	0	Don't know			

languageSkillsWelsh

language Skins Weish				
IanguageSkillsWelsh SINGLE CHOICE W8 Do you speak any language other than English or Welsh to a conversational level? (Wales only)				
0	Yes			
0	No			
0	Don't know			
	o you	inguageSkillsWelsh o you speak any language other than English or O Yes O No	InguageSkillsWelsh SINGLE CHOICE o you speak any language other than English or Welsh to a conversational level? (W O Yes O No	

euKnow

euKnow

DYNAMIC GRID

W8W15

For each of the following statements about the EU, could you please tell me whether you think it is true or false. If you don't know, just click don't know and we will skip to the next.

ROWS

euKnow1 Each EU Member State elects the same number of representatives

to the European Parliament W15W16

euKnow2 Switzerland is a member of the EU W15W16

euKnow3 Croatia is a member of the EU W8

euKnow4 The EU spends more on agriculture than any other policy area W8

euKnow5 The European Court of Human Rights only has jurisdiction over EU

members W15W16

euKnow6 The European Union is made up of 15 member states W15W16

- ¹ O True
- ² o False
- 99 O Don't know

dealPriorities1W15W16W17WGRID20

How would you rate the importance of these different aspects of a deal to leave the European Union?

ROWS randomize

dealPriorityMarketAccess Keeping access to EU markets for British firms

dealPriorityNIUKBorder Keeping an open border between Northern Ireland and the rest of

the UK

dealPriorityNIEireBorder Keeping an open border between Northern Ireland and the country

of Ireland

dealPriorityTradeDeal Allowing Britain to make its own trade deals with other countries

dealPriorityRedTape Not having to follow rules and regulations set by the EU

dealPrioritgImmig Allowing Britain to control immigration from the EU

COLUMNS

O Not important at all

² O Not very important

³ O Somewhat important

⁴ ○ Very important

^⁵ ○ Extremely important

99 O Don't know

deliversResult

SINGLE CHOICE

W16

How much do you think that the UK government's deal would honour the result of the EU referendum?

- ⁴ o Completely
- ³ O Mostly
- ² o Somewhat
- ¹ O Not at all
- 99 O Don't know

customsUnion

SINGLE CHOICE

W16

Do you support or oppose the UK staying in a customs union with other European countries if the UK leaves the EU?

- ⁵ Strongly support
- ⁴ Support
- ³ O Neither support nor oppose
- ² O Oppose
- Strongly oppose
- 99 O Don't know

customsUnionQuiz if getsNewPlayground==1

DYNAMIC GRID W16

Which of the following statements about a customs union with the EU do you think are true?

ROWS

cuKnow1 No customs duties are paid on goods moving between members of

the customs union

cuKnow2 Being in a customs union requires the free movement of people

between members

cuKnow3 Countries in a customs union charge the same tariff for imported

goods from outside the EU

cuKnow4 Countries in a customs union are heavily restricted in making trade

deals with other countries

COLUMNS

¹ O True

² o False

99 O Don't know

leaveImpact

leaveImpact

DYNAMIC GRID

W8 W10W15

How much impact do you think that Britain leaving the EU would have on...

ROWS

leaveImpactSelf You personally

leaveImpactBritain The country as a whole

COLUMNS

¹ O No impact at all

o A small impact

³ O A moderate impact

^⁴ o A large impact

⁵ O A very large impact

99 O Don't know

livedAbroad

liv	livedAbroad SINGLE CHOICE W8					
На	Have you ever lived in a country other than the UK?					
1	0	Yes				
0	0	No				
99 99	0	Don't know				

abroad Country



friendsEU

fr	friendsEU SINGLE CHOICE W8						
Do	Do you have any friends who were born in another EU country?						
1	0	Yes					
0	0	No					
99 99	0	Don't know					

parentsForeign

pa	parentsForeign SINGLE CHOICE W8						
W	Were either of your parents born outside the United Kingdom?						
1	0	Yes					
0	0	No					
99 99	0	Don't know					

euSources

euSources	multiple	W7W8

Have you heard anything about the **EU referendum** from any of these during the last **seven days?** Please tick all that apply.

rowor			randomize	
euSources_1			Television	
euS	our	ces_2		Newspaper (including online)
euSources_3			Radio	
euS	our	ces_4		Internet (not including online newspapers)
euS	our	ces_5		Talking to other people
COLU	MNS	S		
1	0	Yes		
0	0	No		
9999	0	Don't know		

locusControl

locusControl	DYNAMIC GRID	W8
	DTINAIVILL CINID	VVO

To what extent do you agree or disagree with the following statement?

roworder	randomize

ROWS

locus1 Many times I feel that I have little influence over the things that

happen to me.W9

locus2 When I make plans, I am almost certain that I can make them

work.W9

tolUncertain1 I hate not knowing what the future holds

tolUncertain2 I strongly prefer to be certain about the outcome before making a

decision

tolUncertain3 I hate uncertainty

O Stroller disagree	1	0	Strongly	disagree
---------------------	---	---	----------	----------

- o Disagree
- Neither agree nor disagree
- ⁴ o Agree
- ⁵ Strongly agree
- 9999 o Don't know

campaign In fo Grid

cam	npaign	InfoGrid	DYNAMIC GRID	W8
To w	hat exte	nt do you agree or di	sagree with the following statements?	
roword ROWS	ler	randomize		
campaigninfoLeave		bLeave	The leave campaign has provided clear information about why would be better off leaving the European Union.	we
camp	aigninfo	oRemain	The remain campaign has provided clear information about why would be better off remaining in the European Union.	y we
COLUN	1NS			
1	0	Strongly disagree		
2	0	Disagree		
3	0	Neither agree nor o	lisagree	
4	0	Agree		
5	0	Strongly agree		
9999	0	Don't know		

controllmmig

controllmmig

W9W10W11W13W14W15W16W

SINGLE CHOICE

W8 17

How much control do you think Britain has over immigration to the UK? W8

After Britain negotiates leaving terms with the EU, how much control do you think Britain will have over immigration to the UK W9

After Britain leaves the EU, how much control do you think Britain will have over immigration to the UK? W15W16W17

- ⁵ Complete control
- ⁴ O A lot of control
- ³ O Some control
- ² O A little control
- O No control at all
- 99 O Don't know

euDominance SINGLE CHOICE W8

If the UK remains in the EU, do you think the EU will have more powers over UK laws, fewer powers, or about the same power as it has now?

- ⁵ O Many more powers
- o More powers
- ³ O About the same power as now
- o Fewer powers
- ¹ O Many fewer powers
- 99 99 O Don't know

proConRemain

proConRemain SCALE W8

Has the **remain** campaign focused more on the downsides of leaving the EU or more on the upsides of remaining?

max 7- Upsides of remaining min 1- Downsides of leaving

dk 9999

STEMS

proConRemainW8

proConLeave

proConLeave SCALE W8

Has the **leave** campaign focused more on the downsides of remaining in the EU or the upsides of leaving?

max 7- Upsides of leaving

min 1- Downsides of remaining

dk 9999

STEMS

proConLeave

immigContributeTake

SCALE

W7W8

Do you think people who come to live in Britain from other EU countries **get more in benefits and services** than they **pay in taxes**?

max 7- Pay more than they get min 1- Get more than they pay

dk 9999

STEMS

immig Contribute Take

Module: valuesWave1

nationalIdentities

nationalIdentitie

W1W2W3W4 W8W9W10W11W12W13W14W15W16W

SCALE W7 17W20W21W22W23W25

Where would you place yourself on these scales?

max 7 (Very strongly)

min 1 (Not at all)

dk 9999

STEMS

britishness

scottishness- Show if country==2

welshness- Show if country==3

englishness

europeanness W7W8W9W10W11W12W13W14W15W16W20

W21W22W23W25

subnatAttach DYNGRID W19

Please tell us whether the following statements about \$countrytext are true or false.

roworder

randomize

ROWS

subnatAttach1 When someone criticizes \$countrytext, I don't take it as a personal

insult.

subnatAttach2 I'm not very interested in what others think about \$countrytext.

subnatAttach3 When I talk about \$countrytext, I usually say "they" rather than

"we."

subnatAttach4 \$countrytext's successes are my successes.

subnatAttach5 When someone praises \$countrytext, it feels like a personal

compliment.

subnatAttach6 I act like a \$countrydesc person to a great extent.

- ¹ O True
- ² o False
- 99 O Don't know

ukAttach DYNGRID W19

Please tell us whether the following statements about Britain are true or false.

roworder	randomize	
ROWS		
ukAttach1		When someone criticizes Britain, I don't take it as a personal insult.
ukAttach2		I'm not very interested in what others think about Britain.
ukAttach3		When I talk about Britain, I usually say "they" rather than "we."
ukAttach4		Britain's successes are my successes.
ukAttach5		When someone praises Britain, it feels like a personal compliment.
ukAttach6		I act like a British person to a great extent.

- ¹ o True
- ² o False
- 99 O Don't know

morenoScot

morenoScot if country==2

W19

Which of the following statements best describes how you see yourself?

COLUMNS

- ¹ o Only Scottish
- ² O More Scottish than British
- ³ O Equally Scottish and British
- O More British than Scottish
- ⁵ Only British
- 99 O Don't know

morenoWelsh

morenoWelsh if country==3

W19

Which of the following statements best describes how you see yourself?

- ¹ o Only Welsh
- ² O More Welsh than British
- ³ O Equally Welsh and British
- ⁴ o More British than Welsh
- o Only British
- 99 O Don't know

morenoEnglish if country==1

W19

W21

Which of the following statements best describes how you see yourself?

COLUMNS

- Only English
- More English than British
- Equally English and British
- More British than English
- o Only British
- Don't know

patriotGrid

GRID

How patriotic are each of these parties?

conPatriotic Conservatives

labPatriotic Labour

- □ Not patriotic at all
- □ A little patriotic
- □ Fairly patriotic
- □ Very patriotic
- □ Don't know

values1

values1 W1W6W7W10W11W12W13W14W15W16W17W DYNAMIC GRID 20W21W22W23W24W25 W8topup

How much do you agree or disagree with the following statements?

roworder	randomize
ROWS	
lr1	Government should redistribute income from the better off to those who are less well off
lr2	Big business takes advantage of ordinary people
lr3	Ordinary working people do not get their fair share of the nation's wealth
lr4	There is one law for the rich and one for the poor
lr5	Management will always try to get the better of employees if it gets the chance

- ¹ o Strongly disagree
- ² o Disagree
- ³ O Neither agree nor disagree
- ⁴ o Agree
- o Strongly agree
- 99 O Don't know

values2

DYNAMIC GRID W1W7

W8W10W11W12W13W14W15W16W17W 20W21W22W23W24W25

How much do you agree or disagree with the following statements?

rowo	orde	r randomize	
ROW al1		Young people today don't have enough respect for traditional British values	
al2	2	For some crimes, the death penalty is the most appropriate sentence	
al3	3	Schools should teach children to obey authority	
al4		Censorship of films and magazines is necessary to uphold moral standards	
al5	5	People who break the law should be given stiffer sentences	
COLU	JMN	IS	
1	0	Strongly disagree	
2	0	Disagree	
3	0	Neither agree nor disagree	
4	0	Agree	
5	0	Strongly agree	
99 99	0	Don't know	

culturewars

dyngrid roworder=randomize

W25

How much do you agree or disagree with the following statements?

roworder randomize

ROWS

cwLanguage Too many people are easily offended these days over the

language that others use

cwStatues Statues of prominent historical figures <i>should not</i>

be taken down, even if they profited from the slave trade

cwTraining Workplaces should end mandatory diversity training

cwAuthors School and university curriculums should include fewer

white male authors and more female and non-white

authors

cwTrans Transgender women (someone who was biologically male

at birth, but now identifies as a woman) <i>should be

allowed</i> to compete in female-sex sport

cwParents BBC children's TV shows <i>should</i> portray more

families with same-sex parents

- o Strongly disagree
- o Disagree
- ³ O Neither agree nor disagree
- ⁴ o Agree
- ^⁵ O Strongly agree
- 99 O Don't know

Which answer comes closest to how you feel about each of the following statements?

roworder

randomize

ROWS

privateEnterprise Private enterprise is the best way to solve Britain's economic problems

stateOwnership Major public services and industries ought to be in state ownership

jobForAll It is the government's responsibility to provide a job for everyone who

wants one

COLUMNS

O Strongly disagree

- ² o Disagree
- ³ O Neither agree nor disagree
- ⁴ o Agree
- ^⁵ o Strongly agree
- 99 O Don't know

abortionGrid		
	DVNAMIC GRID	\//16

Do you personally think it is wrong or not wrong for ...

abortionBirthDefect a woman to have an abortion if there is a

strong chance of serious defect in the baby?

abortionLowIncome a woman to have an abortion if the family

has a very low income and cannot afford any

more children?

COLUMNS

¹ O Not wrong at all

² O Wrong only sometimes

³ O Almost always wrong

4 o Always wrong

99 O Don't know

goneTooFarGrid

goneTooFarGrid

W10W11W12W13W14W15W

DYNAMIC GRID W1W6 16W17W23

Please say whether you think these things have gone too far or have not gone far enough in Britain.

roworder randomize

ROWS

blackEquality Attempts to give equal opportunities to ethnic minorities

femaleEquality Attempts to give equal opportunities to women

gayEquality Attempts to give equal opportunities to gays and lesbians

COLUMNS

O Not gone nearly far enough

² O Not gone far enough

³ O About right

4 O Gone too far

⁵ O Gone much too far

99 O Don't know

perceptionsOfPoor

perceptionsOfPoor

DYNAMIC GRID

W1W2W3W4 W8W10W11TopupW W7 20

How much do you agree or disagree with the following statements?

roworder randomize

ROWS

reasonForUnemployment When someone is unemployed, it's usually through no fault of their own

immigrantsWelfareState Immigrants are a burden on the welfare state W8W20

govtHandouts Too many people these days like to rely on government handouts

polForTheRich Politicians only care about people with money

businessBonus In business, bonuses are a fair way to reward hard work W1W2W3W4

benefitsNotDeserved Many people who get benefits don't really deserve help W20

- O Strongly disagree
- ² o Disagree
- Neither agree nor disagree
- ⁴ o Agree
- o Strongly agree
- 99 O Don't know

leftRight

SCALE 5W7 19W20W21W22W23W25

In politics people sometimes talk of left and right. Where would you place yourself on the following scale?

 $\begin{array}{ll} \text{max} & \quad \text{10 (right)} \\ \text{min} & \quad \text{0 (left)} \\ \text{dk} & \quad \text{9999} \end{array}$



GRID

W2W3W4 W5W7W8W9W10W11W12W15W16W17W18W 20W21W22W23W25

In politics people sometimes talk of left and right. Where would you place the following parties on this scale?

roworder randomize

ROWS

IrCon- required Conservatives

IrLab- required Labour

IrLD- required Liberal Democrats

IrUKIP- required UKIP

IrSNP- Show if country==2 SNP

IrPC- Show if country==3 Plaid Cymru

Irgreens- required Greens

IrTIG Change UK - The Independent Group W15W16

IrBrexit Brexit Party/Reform UK W16W17W18W20W21W22W23W25

- ° 0 Left
- 0 1
- 0 2
- ³ 0 3
- 4 0 4
- ⁵ 0 5
- ⁶ 0 6
- ⁷ o 7
- 8 0 8
- 9 0 9
- o 10 Right
- 9999 o Don't know

participation

participation MULTIPLE W5W6 W8W18

During the last 7 days, have you done any of the following? (Choose all that apply)

During the recent election campaign, have you done any of the following? *Choose all that apply* W19

ROWS

participation_1	Done any work on behalf of a political party or action group
participation_2	Given any money to a political party, organization or cause
participation_3	Displayed an election poster
participation_4	Listened to or watched a party election broadcast
participation_5	Read a campaign leaflet/letter, text message or email from a political party
participation_6	Tried to persuade somebody which party they should vote for

COLUMNS

- o Yes
- ° o No

99 O Don't know

S1 MULTIPLE W18

Have you watched more than 15 minutes of television programmes about news, politics or current affairs on the following channels during the last 3 days? *Tick all that apply*

ROWS

- o BBC 1
- o BBC 2
- ³ O ITV
- ⁴ o Channel 4
- ^⁵ o Channel 5
- ⁶ O Sky News
- o BBC News 24
- ⁸ O None of these
- 99 O Don't know

satDem

 w1W2W3W4W6
 w8W9W10W11W13W15W16W17W

 GRID
 w7
 19W20W21W23

On the whole, how satisfied or dissatisfied are you with the way that democracy works in:

ROWS

satDemUK The UK as a whole

satDemScot- Show if country==2 Scotland (not W20)

satDemWales- Show if country==3 Wales (not W20)

satDemEng- Show if country==1 England

satDemEU The European Union W1W2W3W4W6W7W8W9W10W11W13

COLUMNS

¹ O Very dissatisfied

² O A little dissatisfied

³ O Fairly satisfied

o Very satisfied

99 O Don't know

approveEU

approveEU SINGLE CHOICE W2W7 W10

Do you approve or disapprove of the political decisions made by the EU over the past 12 months?

- ¹ O Approve
- ² o Disapprove
- 99 O Don't know

euFinancialHelp

euFinancialHe Ip

SINGLE CHOICE

N2W7

Do you agree or disagree that in times of crisis, the United Kingdom should give financial help to another EU Member State facing severe economic and financial difficulties?

- ^⁵ o Strongly agree
- ⁴ o Agree
- ³ O Neither nor disagree
- ² o Disagree
- o Strongly disagree
- 99 O Don't know

page referendumIntro (W3)

Now we would like to ask you a few questions about the recent referendum in Scotland, where Scotland voted to remain in the United Kingdom.

scotReferendumTurnout

scotReferendumTurnout- Show if country==2

W3W15W

SINGLE CHOICE

16

Many people don't vote in elections these days. Did you vote in the referendum on Scottish independence that was held on 18th September 2014?

- ¹ o Yes, I voted
- ² O No, I did not vote
- No, I was not eligible to vote
- 99 O Don't know

scotReferendumVote

scotReferendumVote- Show if scotReferendumTurnout==1

SINGLE CHOICE W3W15

And how did you vote in the independence referendum?

- ¹ O I voted "Yes" (Scotland should be an independent country)
- ^o O I voted "No" (Scotland should not be an independent country)
- 999 O Don't know

Note: Topup information on Scottish referendum recall turnout and vote is tracked in the variables: scotRefTurnout and scotRefVote

happyScotIndepResultNo

happyScotIndepResultNo

SINGLE CHOICE W3

How happy or how disappointed are you that Scotland voted to remain part of the United Kingdom?

max 10 (Extremely happy)

min 0 (Extremely disappointed)

dk 9999

certaintyScotUnion

certaintyScotUnion

SINGLE CHOICE

W3

Now that Scotland has voted to remain in the Union, how sure are you about what will happen to Scotland?

- o I am very unsure what will happen
- ² O I am quite unsure what will happen
- ³ O I am quite sure what will happen
- ⁴ O I am very sure what will happen
- 99 O Don't know

scotShareBurden

scotShareBurden- Show if country==2

W1W2

SINGLE CHOICE

W3

Should the cost of paying the government old age pension to people in Scotland come from the taxes collected across the UK as a whole, or from those collected in Scotland only?

- o Taxes collected across the UK as a whole
- ² O Taxes collected in Scotland only
- ³ O It depends
- 99 O Don't know

Module: devoRelevant

approvalRating

approvalrating

W1W2W3W4 W9W10W11W15W

GRID W7 16W17W21

Do you approve or disapprove of the job that each of the following are doing?

ROWS

approveUKGovt The UK government W1W2W3W4W7W9W10W11W14W15W16W17W21

approveScotGovt The Scottish government ==show if country 2

W1W2W3W4W7W9W10W11W14W15W16W17W21

approveWelshGovt The Welsh government ==show if country 3

W1W2W3W4W7W9W10W11W14W15W16W17W21

approveLA Your local council W7W21

approveEU The European Union W9

- ¹ O Strongly disapprove
- o Disapprove
- Neither approve nor disapprove
- ^⁴ o Approve
- ⁵ Strongly approve

scotReferendumOutside

scotReferendumOutside- Show if country in [1,3]

SINGLE CHOICE W1W2W3

As you may know, a referendum on independence will be held in Scotland on 18th September 2014. Do you think that Scotland should become an independent country or remain part of the UK?

- ¹ O Scotland should become an independent country
- O Scotland should remain part of the UK
- 99 O Don't know

scotReferendumIntention

scotReferendumIntention- Show if country==2

SINGLE CHOICE

W1W2

As you may know, a referendum on independence will be held in Scotland on 18th September 2014. Voters will be asked, "Should Scotland be an independent country?" Do you think you will vote "Yes" or "No"?

- O Will vote "Yes"
- ° o Will vote "No"
- ² o Will not vote
- 99 O Don't know

scotReferendumTurnout

scotReferendumTurnout- Show if country==2

SINGLE CHOICE

W1W2W3

Many people don't vote in elections these days. How likely is it that you will vote in the referendum on Scottish independence that will be held on 18th September 2014?

- o Very likely that I will vote
- ^⁴ o Fairly likely
- ³ O Neither likely nor unlikely
- ² o Fairly unlikely
- O Very unlikely that I will vote
- 99 O Don't know

scotIndPref if country in [1,3]

SINGLE CHOICE

W19

Regardless of whether you would be eligible to vote in a referendum on Scottish independence, would you say you are strongly in favour, somewhat in favour, somewhat against or strongly against Scotland becoming an independent country?

- ^⁴ Strongly in favour
- 3 O Somewhat in favour
- ² o Somewhat against
- ¹ O Strongly against
- 99 O Don't know

scotIndPref if country==2

SINGLE CHOICE

W19

Would you say you are strongly in favour, somewhat in favour, somewhat against or strongly against Scotland becoming an independent country?

- O Strongly in favour
- ³ O Somewhat in favour
- ² O Somewhat against
- o Strongly against
- 99 O Don't know

happyScotIndepResult

happyScotIndepResult- Show if country==2

W1W2W3W1

SCALE

1W21

How happy or how disappointed would you be if the "yes" side won the referendum?

How happy or how disappointed would you be if Scotland left the United Kingdom? W21

max 10 Extremely happy

min 0 Extremely disappointed

dk 9999

happyScotIndepResult

happyScotIndepResult

SCALE

W17

How happy or sad would you be if Scotland left the United Kingdom?

max 10 Extremely happy min 0 Extremely sad

dk 9999

happyNIIndepResult

happyNIIndepResult

SCALE

W17

How happy or sad would you be if Northern Ireland left the United Kingdom?

max 10 Extremely happy min 0 Extremely sad

dk 9999

happyWalesIndepResult

happyWalesIndepResult

SCALE

W17

How happy or sad would you be if Wales left the United Kingdom?

max 10 Extremely happy min 0 Extremely sad

dk 9999

happy ScotIndep Result No

happyScotIndepResultNo- Show if country==2

SCALE W2

And how happy or how disappointed would you be if the "No" side won the referendum?

Max 10 (Extremely happy)

min 0 (Extremely disappointed)

dk 9999

scotRefExpectation

scotRefExpectation- Show if country in [2,3]

RULE

W1W2

How likely is it that Scotland will choose to become an independent country?

Left 0 – Scotland will definitely choose to stay in UK

right 100 – Scotland will definitely choose independence

dk 9999

scotRefExpectationTurnout

scotRefExpectationTurnout- Show if country==2

RULE

W1W2

What proportion of people do you think will vote in the Scottish independence referendum?

Left 0% of people will vote

right 100% of people will vote

dk 9999

scotDevoMax- Show if country==2

W1W2W3W4W6W7W2

SINGLE CHOICE

1

If Scotland votes to remain part of the United Kingdom, *should* the Scottish Parliament have more powers than it does at present, fewer powers, or should the Parliament's powers stay about the same as they are now. (W1W2)

Should the Scottish Parliament have more powers than it does at present, fewer powers, or should the Parliament's powers stay about the same as they are now. (W3W4W6)

If Scotland remains part of the United Kingdom, *should* the Scottish Parliament have more powers than it does at present, fewer powers, or should the Parliament's powers stay about the same as they are now? W21

- ⁵ O It should have many more powers
- ⁴ O It should have some more powers
- o It should have about the same powers as it does now
- o It should have fewer powers than it does now
- o It should have many fewer powers than it does now
- 99 O Don't know

expectationDevoScot

expectationDevoScot- Show if country==2

SINGLE

CHOICE W1W2W3W4W6

And if Scotland votes to remain part of the United Kingdom, do you think that the powers devolved to the Scottish parliament *will* change? (W1W2)

And do you think that the powers devolved to the Scottish parliament *will* change? (W3W4W6)

- ⁵ O It will get many more powers
- ⁴ o It will get some more powers
- ³ O It will neither gain nor lose any powers
- ² O It will lose some powers
- o It will lose many powers
- 99 O Don't know

csplScotRef

expectGoodConductScotRef – Show if country==2

SCALE

W2

How fairly do you expect the Scottish referendum to be conducted?

Max 5 min 1

dk 9999

expectation DevoWales

expectationDevoWales- Show if country==3

SINGLE W1W2W3W4W6W7W10W CHOICE 11

How do you think that the powers devolved to the National Assembly for Wales will change over the next few years?

- ^⁵ o It will get many more powers
- ⁴ O It will get some more powers
- ³ O It will neither gain nor lose any powers
- ² O It will lose some powers
- ¹ O It will lose many powers
- 99 O Don't know

fairShareGrid

fairShareGrid

GRID

W1W2W3W4W6W21

Would you say that each of these nations gets more or less its fair share of UK government spending?

Would you say that each of these gets more or less its fair share of UK government spending? W21

ROWS

engFairShare

England

scotFairShare

Scotland

walesFairShare

Wales

localFairShare

My local community W21

regionFairShare if country in

[1,4]

®ionText W21

londonFairShare if profile_GOR London W21

!=7

COLUMNS

- Much less than its fair share
- o A little less than its fair share
- o More or less its fair share
- o A little more than its fair share
- O Much more than its fair share
- Don't know

Module: england if country==1

scotIndepGoodEng

scotIndepGoodEng

SINGLE CHOICE

W1W2

In general, how good or bad do you think it would be for England if Scotland became an independent country?

- ⁵ Very good
- 4 O Good
- Neither good nor bad
- ² o Bad
- O Very bad
- 99 O Don't know

scotIndepGoodEng (post-referendum)

scotIndepGoodEng

SINGLE CHOICE

W3

In general, how good or bad do you think it would be for England if Scotland became an independent country?

- o Very good
- 4 o Good
- ³ O Neither good nor bad
- ² o Bad
- ¹ O Very bad
- 99 O Don't know

englandGovern

englandGovern

SINGLE CHOICE

W1W2W3W4W6W7

Some UK laws only affect England because some policies are decided in Scotland and Wales. How do you think laws that only affect England should be made?

- O By the UK Parliament, with all MPs having a vote
- ² O By the UK Parliament, but with only English MPs having a vote
- ³ O By a new, separate parliament for England, but with England remaining part of the UK
- O By a new, separate parliament for England, and with England becoming independent from the rest of the UK
- 99 O Don't know

scotParties

scotParties if country==2

GRID

W6W15W18

How Scottish do you think that each of the following parties are?

roworder

randomize

ROWS

scotCon Scottish Conservatives

scotLab Scottish Labour

scotLD Scottish Liberal Democrats W15W18

scotSNP Scottish National Party (SNP)

scotGrn Scottish Greens

scotBrexit Brexit Party/Reform UK W18

COLUMNS

- ¹ 0 1 Not at all Scottish
- 2 0 2
- ³ 0 3
- 4 0 4
- ⁵ o 5
- 6 0 6
- ⁷ o 7 Very strongly Scottish
- 99 O Don't know

Module: scotland if country==2

devoResponsibleScot

devoResponsibleScot

W1W2W3W4W6W10W11W

GRID

17

Which institution do you think should make most of the important decisions for Scotland about...

roworder

randomize

ROWS

devoResponsibleScotWelfare Welfare benefits

devoResponsibleScotNHS The NHS

devoResponsibleScotSchools Schools

devoResponsibleScotDefence Defence and foreign affairs

devoResponsibleScotPolice The police

COLUMNS

- o The Scottish Parliament
- ² O The UK Parliament
- ³ O Other
- 99 O Don't know

knowDevoResp if country==2

GRID W17

And in which of the following areas do you think the Scottish Parliament is currently responsible for making most of the important decisions? *Tick all that apply*

roworder	randomize	
ROWS		
devoResponsibleSc	cotWelfare	Welfare benefits
devoResponsibleScotNHS		The NHS
devoResponsibleScotSchools		Schools
devo Responsible Scot Defence		Defence and foreign affairs
devoResponsibleScotTax		The level of taxes
devoResponsibleScotPolice		The police
COLUMNS		
¹ O		
² O		
99 O Don't kno)W	

effectsIndScot

effectsIndScot W1W2W3W10W11W15W23 DYNAMIC GRID W25

If Scotland becomes independent, how likely is it that...

ROWS

scotIndepEconomy The general economic situation in Scotland would be worse

scotIndepInequality The gap between rich and poor would become smaller W1W2W3

scotlndepVoice Scotland would have a weaker voice in the world W1W2

cooperateRUKGBP Scotland would keep using the pound W1W2

scotIndepJoinEU Scotland would be able to retain membership of the EU on the

same terms as the UK W1W2W3W10W11W15

scotIndepRejoinEU Scotland would be able to rejoin the EU W23WW25

scotIndepMeBetterOff I personally would be better off

COLUMNS

- ¹ O Very unlikely
- ² O Fairly unlikely
- ³ O Neither likely nor unlikely
- ^⁴ o Fairly likely
- o Very likely
- 99 O Don't know

effectsUnionScot2

effectsUnionScot2

DYNAMIC GRID

W3

Now that Scotland has voted to stay in the UK, how likely is it that...

ROWS

scotUnionEconomy The general economic situation in Scotland will be worse

scotUnionInequality The gap between rich and poor will become smaller

scotUnionMeBetterOff I personally will be better off

COLUMNS

O Very unlikely

² O Fairly unlikely

³ O Neither likely nor unlikely

^⁴ ○ Fairly likely

o Very likely

99 O Don't know

certaintyScotIndepUnion

GRID W1W2

How sure are you about what would happen to Scotland if it became independent or if it stayed in the United Kingdom?

roworder

randomize

ROWS

certaintyScotIndependence

If Scotland became independent

certaintyScotUnion

If Scotland stayed in the UK

COLUMNS

o I am very unsure what would happen

² O I am quite unsure what would happen

³ O I am quite sure what would happen

⁴ O I am very sure what would happen

99 O Don't know

scotElectionVoteConst

scotElectionVoteConst

W1W2W3W4W6W7W8W15W 19W21

If there was a Scottish Parliament election tomorrow, which party would you vote for to represent your local constituency?

SINGLE CHOICE

In the Scottish Parliament election, you had two votes and two separate ballot papers. One was for an individual member to represent your constituency. The other was to vote for a party list for your region. <
br/>> Thinking first about your vote for your **constituency MSP**, which party's candidate did you vote for? W21

- O Scottish Labour
- ² O Scottish Conservative
- ³ O Scottish Liberal Democrat
- O Scottish National Party (SNP)
- 6 O Scottish Green Party
- O United Kingdom Independence Party (UKIP) W1W2W3W4W6W7W8W15W19
- Other (open [scotElectionVoteConstOth])
- O Brexit Party/Reform UK W19
- O I would not vote
- O I did not use my constituency vote
- o Don't know

scotElectionVoteList

scotElectionVoteList

W3W7W8W

SINGLE CHOICE

19W21

And if there was a Scottish Parliament election tomorrow, which party would you vote for with your regional list vote?

And which party did you vote for with your **regional list** vote? W21

- ¹ O Scottish Labour
- ² O Scottish Conservative
- o Scottish Liberal Democrat
- O Scottish National Party (SNP)
- 6 O Scottish Green Party
- ⁷ O United Kingdom Independence Party (UKIP) W3W7W8W19
- Other (open [scotElectionVoteListOth])
- ¹² O Brexit Party/Reform UK (W21)
- ¹³ O Alba Party W21
- ¹⁴ O All for Unity W21
- o I would not vote W3W7W8W19
- ° I did not use my regional list vote W21
- 99 O Don't know

sovereigntyScot if country==2

DYNGRID

W19

How much do you agree or disagree with the following statements?

sovereignty1 People in Scotland should have the ultimate right to decide

for themselves how they should be governed.

sovereignty2 Because a majority of people in the UK voted to leave the

EU in the 2016 referendum, people in Scotland should

accept that decision.

- ¹ O Strongly disagree
- ² o Disagree
- ³ O Neither agree nor disagree
- ⁴ o Agree
- o Strongly Agree

 o Stron
- 99 O Don't know

referendumContact

referendumContact- Show if country==2

MULTIPLE CHOICE

W2W3

Have any of the following contacted you about the Scottish Independence Referendum in the previous four weeks? *Please tick all that apply.*

referendumContact_1	The Yes Scotland Campaign
referendumContact_2	The Better Together Campaign
referendumContact_3	Scottish National Party
referendumContact_4	Scottish Labour Party
referendumContact_5	Scottish Liberal Democrats
referendumContact_6	Scottish Conservative Party
referendumContact_7	Scottish Green Party
referendumContact_8	Any other organization campaigning *for* independence
referendumContact_9	Any other organization campaigning *against* independence
referendumContact_none	None of these
referendumContact dk	Don't know

referendumSettled

_				_	
	ere				
4-11	-14-1			3 4 4	(<u>- 1</u> •
		 	1 P		

W4W6W W9W10W11W13W14W15W16W

SINGLE CHOICE

7 17W19W21

Do you think that there should be another independence referendum within the next 10 years?

Do you think that there should be another Scottish independence referendum within the next 10 years? W15W16W17W19

Do you think that there should be another referendum on Scottish independence within the next 10 years? W21

- o Yes
- o No

Don't know

scotReferendumIntention

scotReferendumIntentio

SINGL

CE

CHOI W4W6 W9W10W11W12W13W15W16W17W18W W7 19W20W21W22W23W25

If there was another referendum on Scottish independence, how do you think you would vote?

If there were another referendum on Scottish independence, how do you think you would vote? W17W18W19W20W21W22W23W25

- I would vote "Yes" (leave the UK)
- I would vote "No" (stay in the UK)
- Would not vote
- Don't know

scotWordingBasic if scotWordRand ==1

SINGL

CHOI

CE W21

Imagine there was a referendum on the following question:

'Should Scotland be an independent country?"
br/>
How would you vote in such a referendum?

- ¹ o Yes
- o No
- Wouldn't vote
- o Don't know

scotWordingAgree if	SINGL	
scotWordRand ==2	Е	
SCOCWOI arkaila ==2	CHOI	
	CE	W21

Imagine there was a referendum on the following question:

"Do you agree that Scotland should be an independent country?"
How would you vote in such a referendum?

- ¹ o Yes
- ° o No
- Wouldn't vote
- 99 O Don't know

scotWordingRemain if scotWordRand ==3

SINGL E CHOI

CE W21

Imagine there was a referendum on the following question:

'Should Scotland remain in the United Kingdom or leave the United Kingdom?"

-How would you vote in such a referendum?

- ⁰ o Remain
- ¹ O Leave
- ² Wouldn't vote
- 99 O Don't know

sSqueeze1 if
scotWordingBasic in
[2,9999] or
scotWordingAgree in
[2,9999]

SINGL E CHOI CE W21

You have said you \$scotWord1. If you had to \$scotSq1 either 'No' or 'Yes' which would you go for?

- ¹ o Yes
- ° 0 No
- ² Wouldn't vote
- 99 O Don't know

sSqueeze2 if scotWordingRemain in [2,9999]

SINGL E CHOI

CE W21

You have said you \$scotWord1. If you had to \$scotSq1 either 'Remain' or 'Leave' which would you go for?

- ° o Remain
- ¹ o Leave
- ² Wouldn't vote
- 99 O Don't know

scotCertain1 if scotWordingBasic in [1,0] or sSqueeze1 in [1,0] or sSqueeze2 in [1,0]

W21

You have said you \$scotWord1. If you had to \$scotSq1 either 'Remain' or 'Leave' which would you go for?

- ⁰ O Not certain at all
- O Completely certain
- 99 O Don't know

welshReferendumIntention

welshReferendumIntenti on

SINGLE CHOICE

W21W22W23W25

If there were a referendum on Welsh independence, how do you think you would vote?

- o I would vote "Yes" (leave the UK)
- ° o I would vote "No" (stay in the UK)
- Would not vote
- 99 O Don't know

campaignVision

campaignVision if country==2

Neither successful or unsuccessful

o Fairly unsuccessful

Very unsuccessful

Don't know

Leaving aside how you voted, how successful would you say that each side was in putting forward a clear vision of the Scotland it wants? ROWS campaignVisionYes Yes Scotland campaignVisionNo Better Together COLS 1 O Very successful 2 O Fairly successful

campaignAssessPost

campaignAssessPost if country==2

SINGLE CHOICE

W3

To what extent do you agree or disagree with the following statements?

ROWS

refFairnessW2 Both sides of the referendum debate have had a fair

chance to present their point of view

otherSideW2 Although I was on one side of the debate, I must admit

that the other side had some strong points

COLS

o Strongly agree

² o Agree

³ O Neither agree nor disagree

^⁴ o Disagree

⁵ ○ Strongly disagree

blameScotUnion

blameScotUnion- Show if scotReferendumVote==1

MULTIPLE CHOICE

W3

Which of the following people and parties do you think is to blame for Scotland *not* becoming an independent country? *Tick all that apply*

 $blameScotUnion_Cameron \quad \ \Box \quad David \ Cameron$

blameScotUnion_con

— The Conservative Party

blameScotUnion_lab

Labour Party

blameScotUnion_clegg	Nick Clegg	
blameScotUnion_libDem	The Liberal Democrats	
blameScotUnion_darling	Alistair Darling	
blameScotUnion_salmond	Alex Salmond	
blameScotUnion_snp	Scottish National Party	
blameScotUnion_none	None of these	Exclude other punches

csplScotRef

goodConductScotRef

SCALE W3

How fairly do you think the Scottish referendum was conducted?

Max 5 (Independence referendum was conducted unfairly) min 1 (Independence referendum was conducted fairly)

dk 9999

refChoiceSure

refChoiceCertainty – Show if scotReferendumIntention in [1,111]

SCALE W2

Exclude other punches

Earlier you said that you would be most likely to vote \$scotrefintention in the upcoming referendum. How certain are you that you will vote that way?

 Max
 7

 min
 1

 dk
 1

Module: wales if country==3

scotIndepGoodWales

scotIndepGoodWales

SINGLE CHOICE

W1W2

In general, would it be good or bad for Wales if Scotland became an independent country?

- ⁵ Very good
- 4 O Good
- ³ O Neither good nor bad
- o Bad
- ¹ O Very bad
- 99 O Don't know

scotIndepGoodWales (post-referendum)

scotIndepGoodWales

SINGLE CHOICE

W3

In general, how good or bad do you think it is for Wales that Scotland will remain part of the United Kingdom?

- o Very good
- 4 o Good
- ³ O Neither good nor bad
- ² o Bad
- ¹ O Very bad
- 99 O Don't know

devoPrefWales

devoPrefWales if country==3

W1W2W3W4W6W7W11W1

SINGLE CHOICE

7

Which of these statements comes closest to your view?

- ¹ O There should be no devolved government in Wales
- ² O The National Assembly for Wales should have fewer powers
- We should leave things as they are now
- ⁴ O The National Assembly for Wales should have more powers
- ⁵ O Wales should become independent, separate from the UK
- 99 O Don't know

devoPrefWales if country==3

SINGLE CHOICE

W21

Which of these statements comes closest to your view?

- ¹ O There should be no devolved government in Wales
- ² O The Senedd should have fewer powers
- We should leave things as they are now
- ⁴ O The Senedd should have more powers
- ⁵ O Wales should become independent, separate from the UK
- 99 O Don't know

devoResponsibleWales

devoResponsibleWales

GRID

W1W2W3W4W6

Which institution do you think should make most of the important decisions for Wales about...

roworder randomize

ROWS

devoResponsibleWalesWelfare Welfare benefits

devoResponsibleWalesNHS The NHS

devoResponsibleWalesSchools Schools

devoResponsibleWalesDefence Defence and foreign affairs

devoResponsibleWalesPolice The police

devoResponsibleWalesJustice Law and justice

COLUMNS

- 1 O The Welsh Assembly
- ² O The UK Parliament
- ³ O Other
- 99 O Don't know

welshElectionVoteConst

welshElectionVoteConst

W1W2W3W4W6W7W8W15W 19W21

In elections to the National Assembly for Wales you have two votes. One is for an individual member of the Assembly – or AM – for your constituency. The second is for a party list for your region. If there were a National Assembly for Wales election tomorrow, which party would you vote for in your constituency?

SINGLE CHOICE

In elections to the Senedd (Welsh Parliament) you have two votes. One is for an individual membe the Senedd – or MS – for your constituency. The second is for a party list for your region. Which parameters and you vote for in your **constituency**? W21				
1	0	Labour		
2	0	Conservative		
3	0	Liberal Democrat		
4	0	Plaid Cymru		
6	0	Green Party		
7	0	United Kingdom Independence Party (UKIP)		
9	0	Other party (open [welshElectionVoteConstOth])		
12	0	Brexit Party/Reform UK (W21)		
14	0	Abolish the Welsh Assembly W21		
0	0	I would not vote		
99	0	Don't know		

welshElectionVoteList

welshElectionVoteList

9999

o Don't know

W1W2W3W7W8W15W 19W21

Now thinking about the regional or party vote for the National Assembly for Wales, which party list would you vote for?

SINGLE CHOICE

Now thinking about the regional or party vote for the Senedd (Welsh Parliament), which **party list** did you vote for? W21



welshParties

welshParties if country==3

GRID

W15W18

How Welsh do you think that each of the following parties are?

roworder randomize

ROWS

welshCon Welsh Conservatives

welshLab Welsh Labour

welshLD Welsh Liberal Democrats

welshPC Plaid Cymru

welshGrn Welsh Greens

welshBrexit Brexit Party/Reform UK W18

COLUMNS

- ¹ o 1 Not at all Welsh
- 2 0 2
- ³ 0 3
- 4 0 4
- ⁵ 0 5
- 6 0 6
- ⁷ o 7 Very strongly Welsh
- 99 O Don't know

FMorPM if country in [2,3]

SINGLE

W19

Which is more important to you?

COLUMNS

- O Having the First Minister of \$countrytext come from the political party I prefer
- ² O Having the Prime Minister of the United Kingdom come from the political party I prefer

999 O Don't know

nonelecParticipation

nonelecParticipation

MULTIPLE CHOICE

W6

Thinking now about how active you are in politics and community affairs, during the last 12 months, have you done any of the following?

nonelecParticipation_ 1	Contacted a politician, government or local government official?		
nonelecParticipation_ 2	Signed a petition on the Internet?		
nonelecParticipation_ 3	Signed a petition not on the internet?		
nonelecParticipation_ 4	Done any work on behalf of a political party or action group?		
nonelecParticipation_ 5	Given any money to a political party, organization or cause?		
nonelecParticipation_ 6	Taken part in a public demonstration?		
nonelecParticipation_ 7	Bought – or refused to buy – any products for polit	cical or ethical reasons?	
nonelecParticipation_ 8	Gone on strike or taken industrial action?		
0	None of these	Exclude other punches	
nonelecParticipation_ 99	Don't know	Exclude other punches	

zeroHourContract

zeroHourContract

SINGLE CHOICE

W6

Do you think it should be legal for employers to hire workers on contracts that do not give a guarantee a minimum number of paid hours per week (also known as zero-hours contracts)?

- o Should definitely be illegal
- ² O Should probably be illegal
- Should probably be legal
- ⁴ Should definitely be legal
- 99 O Don't know

ashcroft

ashcroft SINGLE CHOICE W4W5W12

Thinking specifically about your own PARLIAMENTARY constituency at the next General Election and the candidates who are likely to stand FOR ELECTION TO WESTMINSTER there, which party's candidate do you think you will vote for in your own constituency?

- ^o o I would not vote
- ¹ O Conservative
- ² o Labour
- ³ O Liberal Democrat
- Scottish National Party (SNP)
 Show if country==2
- ⁵ Plaid Cymru Show if country==3
- O United Kingdom Independence Party (UKIP)
- ⁷ O Green Party
- 8 O British National Party (BNP)
- Other (open [generalElectionVoteOth1])
- 99 O Don't know

reaskVote if secondVI ==2

SINGLE CHOICE

W12

Thinking about the next General Election, which party's candidate do you think you will vote for?

- ° I would not vote
- ¹ O Conservative
- ² o Labour
- ³ O Liberal Democrat
- Scottish National Party (SNP)
 Show if country==2
- ⁵ O Plaid Cymru Show if country==3
- O United Kingdom Independence Party (UKIP)
- ⁷ O Green Party
- Other[generalElectionVoteOth1]{open prompt = "please specify"}
- 99 O Don't know

PLAYGROUND ITEMS

Module: embes if minority==1

embesgrid

embesgrid

GRID

W4

Please tell me how far you agree or disagree with each of the following statements:

roworder

randomize

ROWS

embesExpectationsGap There is often a big gap between what people from my ethnic group expect

out of life and what we actually get.

embesDiscrimination

Non-White people don't have the same opportunities and chances in life as

White people, as they are held back by prejudice and discrimination

COLUMNS

- Strongly agree
- Agree
- Neither agree nor disagree
- Disagree
- Strongly disagree
- Don't know

mpLikelyToHelp

mpLikelyToHelp

GRID

W4

If you were to write to your MP with a problem, how likely do you think they would be to help:

- ¹ O Very unlikely
- ² o Fairly unlikely
- ³ O Neither likely nor unlikely
- ^⁴ Fairly likely
- ⁵ Very likely
- 99 O Don't know

embeshelp

embeshelp

SINGLE CHOICE

W4

Do you think it would make them more likely to help if they were of the same ethnic minority background as yourself?

- ¹ O Yes, this would make them more likely to help
- No, this would not make them more likely to help
- 99 O Don't know

Module: expectationsDevoMax if country==2

Page: expPartyInd if condition in [2,3,4,5]

Referendum polling has consistently suggested a "no" vote and so attention has turned to what might happen afterwards. According to political expert \$endorsementExpParty from Oxford University, \$expParty look likely to win the most seats in 2015. The key question is how \$expParty will respond to a no vote. Experienced journalist \$endorsementWillWont reports that \$expParty would then \$willwont transfer substantially more powers to Scotland – the so-called "devo-max" option.

expectationManipCheck

expectationManipCheck

SINGLE CHOICE

W1

If there is a "no" vote in 2014, which of the following do you think is the most likely outcome?

- A major transfer of powers from Westminster to the Scottish Parliament ("devo-max")
- Some powers will be transferred but well short of "devo-max"
- No change to the relationship between Westminster and the Scottish Parliament
- 99 O Don't know

expectationDevoDV

expectationDevoDV

SCALE

W1

Now, on a scale from 1 (should definitely stay in the union) to 7 (should definitely become independent), which number best reflects your own position on what Scotland should do?

max 7

min 1

dk 9999

STEMS

pocketBookAccurateDV2

Module: scotWave2Exp if country==2

Page: dummyScotExp

Page: treatment1 if ScotExp_randID==1

One topic of the referendum debate has been whether an independent Scotland would be a member of the European Union. According to Alistair Darling from the 'Better Together 'campaign, Scotland would have to leave the EU, reapply for membership and "negotiate its way back in". But Alex Salmond rejects this claim, saying that "Scotland is already a member of the EU and that would continue".

manipCheck1

SINGLE CHOICE

W2

Which of these best describes your own view on what would happen to Scotland if there was a 'Yes' vote?

- O Definitely remain a member of the EU
- ² O Probably remain a member of the EU
- 3 O Not at all sure
- Probably not remain a member of the EU
- Definitely not remain a member of the EU
- 99 O Don't know

Page: treatment2 if ScotExp_randID==2

One topic of the referendum debate has been the currency that would be used in an independent Scotland. According to Alistair Darling from the 'Better Together 'campaign, "it is now a simple fact that Scotland cannot keep the pound if we leave the UK". But Alex Salmond describes this as a 'scare tactic', saying that Scotland would continue to use sterling which "is as much Scotland's as the rest of the UK's".

manipCheck2

SINGLE CHOICE

W2

Which of these best describes your own view on what **would** happen to Scotland if there was a 'Yes' vote?

- Definitely continue using the pound
- ² O Probably continue using the pound
- 3 O Not at all sure
- ⁴ O Probably not continue using the pound
- Definitely not continue using the pound
- 99 O Don't know

Page: treatment3 if ScotExp_randID==3

One topic of the referendum debate has been whether Scottish households would be better or worse off under independence. According to Alistair Darling from the 'Better Together 'campaign, the security and business opportunities offered by the Union makes Scots more prosperous. But Alex Salmond says that Scotland's finances are "healthier than those of the UK as a whole" and so Scots would be better off under independence.

manipCheck3

SINGLE CHOICE

W2

Which of these best describes your own view on what would happen to Scottish households if there was a 'Yes' vote?

- O Definitely be better off
- ² O Probably be better off
- ³ O Not at all sure
- O Probably be worse off
- Definitely be worse better off
- 99 O Don't know

dv1w2Q

dv1w2 SCALE W2

Overall, on a scale from 1 (very unsure) to 7 (very sure), how sure are you about what would happen in Scotland if it became independent?

 Max
 7

 min
 1

 dk
 9999

dv2w2Q

dv2w2

Now, on a scale from 1 (should definitely stay in the union) to 7 (should definitely become independent), which number best reflects your own position on what Scotland should do?

 Max
 7

 min
 1

dk 9999

econ Prosp Grid

econProspGrid- Show if getsBrandenburg==1

W10W19W 20W21W23

GRID

W1W2W6

W25

How do you think the general economic situation in this country and the financial situation of your household will change over the next 12 months?

roworder

randomize

ROWS

econPersonalProsp

Financial situation of your household

econGenProsp

General economic situation in this country

COLUMNS

- o Get a lot worse
- ² O Get a little worse
- ³ O Stay the same
- ⁴ O Get a little better
- ⁵ Get a lot better
- 99 O Don't know

EconSecurityFuture SINGLE CHOICE

W23W25

Do you think your economic circumstances will be better, worse, or about the same *in the next 10 years*?

- ¹ O A lot better
- o A little better
- ³ O About the same
- ⁴ o A little worse
- ⁵ o A lot worse
- 99 O Don't know

govtHandlingGrid

govtHandlingGrid- Show if getsOldHandling==1

W1W2W3W4W7W14 W25

GRID

How well do you think the *present government* has handled:

roworder randomize

ROWS

govtHandleCostLive The costs of living W24W25

govtHandleEcon The economy W24W25

govtHandleImmig Immigration

govtHandleNHS The NHS W24W25

govtHandleEduc Schools

govtHandleLevelCrime Crime

govtHandlePollution Air and water pollution W25

COLUMNS

- o Very badly
- ² O Fairly badly
- ³ O Neither well nor badly
- ^⁴ o Fairly well
- 5 o Very well
- 99 O Don't know

labHandlingGrid

labHandlingGrid- Show if getsOldHandling==1

W1W2W3W4W7W GRID 14W25

How well do you think *a Labour government* would handle:

ROWS

labHandleCostLive The costs of living

labHandleEcon The economy

labHandleImmig Immigration

labHandleNHS The NHS

labHandleEduc Schools

labHandleLevelCrime Crime

labHandlePollution Air and water pollution W25

COLUMNS

¹ O Very badly

² O Fairly badly

o Neither well nor badly

⁴ ○ Fairly well

^⁵ o Very well

99 O Don't know

classExperiment if getsBrandenburg==1

Suppose you were asked to choose between two local politicians. \$RV1JohnJane Simmons is a \$RV2Class who has lived in your town for 20 years. \$RV1HeShe \$RV3Educ and is a member of the \$RV4Party. Simmons has worked for the local council for the last three years, and has been endorsed by several local political organizations and newspapers. \$RV1HisHer campaign has focused on the problems facing local schools, in particular a shortage of qualified teachers. \$RV5NigelEmma Allen is a \$RV6Class who grew up in your town. \$RV5HeShe \$RV7Educ and is a member of the \$RV8Party. Allen has worked in local government for the last five years, and is widely respected in the community for \$RV5HisHer volunteer work for several prominent local charities. \$RV5HisHer campaign has stressed the importance of improving local waste management services, like sewers and rubbish collection.

classExpGrid	GRID	W2
If you had to say without knowing more, wh	ich of the two do you th	ink

ROWS

dv1ClassExp- required you would be more likely to vote for?

Dv2ClassExp- required is more left-wing?

Dv3ClassExp- required better understands the problems facing people like you?

Dv4ClassExp- required is more qualified for local office?

COLUMNS

- ¹ o Allen
- ² O Simmons
- 99 O Don't know

Module: finlit if getsNewPlayground==1

Page: implicit_page_finlit1

The next few questions are about financial capability. We are interested in your response so please just select the answer which you think seems most appropriate. If you are unsure, simply select the 'Don't know 'option.

finlit1 SINGLE CHOICE W2W4

Suppose you have £100 in a savings account with an interest rate of 2% per year. If you never withdrew any money from this account, how much do you think there would be after 5 years?

- ¹ O More than £102
- o Exactly £102
- ³ O Less than £102
- ^⁴ o Don't know
- ⁵ O Prefer not to say

finlit2

finlit2

SINGLE CHOICE

W2W4

Suppose inflation is 2% per year and you have put money into a savings account with an interest rate of 1% per year.

Assuming that you buy the same things today and in one year's time, do you think you would be able to buy more with the money in this account in one year than today, less in one year than today, or do you think you would be able to buy exactly the same things in one year as today?

- ¹ O More than today
- o Exactly the same as today
- ³ O Less than today
- ^⁴ o Don't know
- o Prefer not to say

Co. Los G

finlit3

finlit3

SINGLE CHOICE

W2W4

Which one of the following do you think is the riskier asset to invest in?

- ¹ O An individual share in a company
- ² O A portfolio of different company shares
- ³ O The risk is the same
- 4 O Don't know
- ⁵ O Prefer not to say

Module: nationalSecurity if getsNewPlayground==1

natSecuritySpending

natSecuritySpending

W4W7W23

SINGLE CHOICE

W25

Do you think the government should spend more on defence, less on defence or about the same?

- ⁵ O A lot more
- ⁴ o Somewhat more
- ³ O About the same
- ² o Somewhat less
- o A lot less
- 99 O Don't know

<u>nuclear</u>Grid

99 O Don't know

		earGrid nuch do you agree or disagree with the following statemen	GRID	W4W7W12W23
ROV	V S			
ke	epN	ukes Britain should keep its subma	rines with nuclear	weapons
•••••••				
COL	UMN	NS		
1	0	Strongly disagree		
2	0	Disagree		
3	0	Neither agree nor disagree		
4	0	Agree		
5	0	Strongly agree		

prioritis at ion Grid

prioritisationGrid- Show if getsTT==1

GRID-CHECK

W4 W20

Which of these issues do you think are most important to each of the following political parties? *Please tick all the issues that are important to each party*.

colorder		randomize		
ROWS				
conPrior	ities		Conservatives	
labPriori	ties		Labour	
IdPrioriti	es		Liberal Democrats	
ukipPrio	rities	;	UKIP W4	
greenPri	oritie	es	Greens W20	
COLUMNS				
econ		The economy		
costLive		Cost of living		
nhs		NHS		
immig		Immigration		
crime		Crime		
School		Schools		
natsec		National security		
enviro		The environment W20	0	
none		None of these		Not randomized, exclude other punches
dk		Don't know		Not randomized, exclude other punches

govtNatSecuritySuccess

govtNatSecuritySuccess

SINGLE CHOICE

W4

How successful do you think the government in Britain is nowadays in dealing with threats to Britain's national security?

- o Very successful
- 4 o Somewhat successful
- ³ O Neither successful or unsuccessful
- ² o Somewhat unsuccessful
- ¹ O Very unsuccessful
- 99 O Don't know

natSecurityGrid

natSecurityGrid

GRID

W4W7

W10

Some people feel that, in order to fight terrorism, we have to accept infringements on privacy and civil liberties, others feel that privacy and civil liberties are to be protected at all cost. Where would you place yourself and the political parties on this scale?

roworder randomize

ROWS

natSecurityCon Conservatives

natSecurityLab Labour

natSecurityLD Liberal Democrats

natSecurityUKIP UKIP

natSecurityGrn Greens

natSecuritySelf Yourself

COLUMNS

 °
 O
 O - Fight terrorism

 1
 O
 1

 2
 O
 2

 3
 O
 3

 4
 O
 4

 5
 O
 5

 6
 O
 6

 7
 O
 7

 8
 O
 8

 9
 O
 10 - Protect civil liberties

9999 o Don't know

Module: mpattributes

mpType

mpType SCALE W4

Now, thinking about your local Westminster MP, we're going to show some things people say about MPs, and we'd like you to place your MP on the scale. If you don't know, please tick not sure. How would rate them on these scales?

SCALE

mpIndependent	(1) Independent-minded (7) Party loyalist
mpLocalNational	(1) Focused on national issues (7) Focused on the constituency
mpRoots	(1) Has roots in the constituency (7) Is an outsider

mpParty

mpParty

What is the party of your MP? If you do not know, please tick don't know.

Conservative

Liberal Democrat

Scottish National Party (SNP)

Plaid Cymru

Show if country==2

Now if country==3

United Kingdom Independence Party (UKIP)

Green Party

British National Party (BNP)

Other (open [othMpParty])

mpName

o Don't know

mpName

OPEN TEXTBOX

W4

What is the name of your MP? If you do not know, please tick don't know.

contactMP

CC	onta	actMP	SINGLE CHOICE	W4
На	ive y	ou contacted your MP, or not, since the last General Elect	tion?	
1	0	Yes		
0	0	No		
99 99	0	Don't know		

contactMPSubject if contactMP==1

contactMPSubject	OPEN TEXTBOX	W4
What did you last contact them about?		

contact MPS at is faction

contactMPSatisfaction SINGLE CHOICE W4

Were you satisfied, or not, with their response?

- ⁵ O Very satisfied
- ⁴ o Somewhat satisfied
- ³ O Neither satisfied or dissatisfied
- ² o Somewhat dissatisfied
- ¹ O Very dissatisfied
- 99 O Don't know

candidateLive

candidateLive

9999 o Don't know

Thinking about the candidates of the any of them live in the constituency	e major political parties that are standing in your constituency, do?
oworder randomize	
ROWS	
conLiveConstituency	The Conservative candidate
labLiveConstituency	The Labour candidate
IdLiveConstituency	The Liberal Democrat candidate
ukipLiveConstituency	The UKIP candidate
COLUMNS	
°	
1 O Ves	

GRID

W4


localismImportance

localismImportance

SINGLE CHOICE

W4

All other things being equal, how important do you think it is that your MP lives in your constituency?



Module: miiscales if getsHuddy==1 and MII==1

handleMII

handleMII

GRID

W4W5W6W7W9W

12

Earlier you said that the single most important issue facing the country was:\$MII_text How well do you think that each of the parties is able to handle that issue?

roworder randomize ROWS handleMIICon Conservatives handleMIILab Labour handleMIILD **Liberal Democrats** handleMIIUKIP UKIP handleMIIGrn Greens handleMIISNP SNP (Scotland only W9) handleMIIPC Plaid Cymru (Wales only W9) COLUMNS o 0 – Very badly 0 1 ² 0 2 0 4 0 5 0 6 0 7 0 9 10 o 10 – Very well 9999 o Don't know

Module: media

infoSources

infoSources

W4W5W6W7W8W12W13W15W17W18W19W **GRID**

During the last seven days, on average how much time (if any) have you spent per day following news about politics or current affairs from each of these sources?

During the General Election campaign, on average how much time (if any) have you spent per day following news about politics or current affairs from each of these sources? W19

roworder randomize

ROWS

infoSourceTV Television

Newspaper (including online) infoSourcePaper

infoSourceRadio Radio

infoSourceInternet Internet (not including online newspapers)

Talking to other people W4W5W6W7W8W13 infoSourcePeople

COLUMNS

- O None, no time at all
- O Less than ½ hour
- o ½ hour to 1 hour
- o 1 to 2 hours
- o More than 2 hours

9999 o Don't know

tvWatch

tvWatch grid-open W4W5W8

What are the most important TV programmes you watch for information about politics and the election? List up to three programmes or click next if there are no programmes you can think of

tv1 O First TV programme

tv2 O Second TV programme

tv3 O Third TV programme

radioListen

radioListen grid-open W4W5W8

What are the most important Radio programmes you listen to for information about politics and the election? List up to three programmes or click next if there are no programmes you can think of

radio1 O First radio programme

radio2 O Second radio programme

radio3 O Third radio programme

paperRead

paperRead grid-open W4W5W8

What are the most important newspapers (not including online) you read for information about politics and the election? List up to three newspapers or click next if there are no newspapers you can think of.

paper1 O First newspaper

paper2 O Second newspaper

paper3 O Third newspaper

internetRead

grid-open W4W5W8

What are the most important Internet sources (including online newspapers) you read for information about politics and the election? List up to three websites or click next if there are no websites you can think of.

internet o First website

internet o Second website

internet o Third website

twitterUse

tw	itt	erUse	SINGLE CHOICE	W4W5W6W12W 18	
		use Twitter?			
1	0	Yes			
0	0	No			
	J	NO			
99 99	0	Don't know			

twitterInfo

twitterInfoW4W5W12WMULTIPLE CHOICE18

In the last 4 weeks, have you read news or found information about the upcoming general election or politics more generally that was tweeted by any of the following people or organisations? Tick all that apply

In the last 7 days, have you read news or found information about the upcoming general election or politics more generally that was tweeted by any of the following people or organisations? *Tick all that apply* W18

OPTIONS

twitterInfo_1 o Candidates or parties on Twitter

twitterInfo_2 O Someone you know personally on Twitter

twitterInfo_3 O Other people on Twitter e.g. commentators, journalists, activists



- 1 o Yes
- ° o No
- Don't follow politics on Twitter
- 99 O Don't know

fbUse

fbUse		W4W5W6W12W
	SINGLE CHOICE	18
Do you use Facebook?		

- 1 o Yes
- ° o No
- 99 99 O Don't know

fbInfo

fbInfo W4W5W12W MULTIPLE CHOICE 18

In the last 4 weeks, have you read news or found information about the upcoming general election or politics more generally that was posted on Facebook by any of the following people or organisations? Tick all that apply

In the last 7 days, have you read news or found information about the upcoming general election or politics more generally that was posted on Facebook by any of the following people or organisations? *Tick all that apply*

OPTIONS

fbInfo_1 o Candidates or parties on Facebook

fbInfo_2 o Someone you know personally on Facebook

fblnfo_3 Other people on Facebook e.g. commentators, journalists, activists

CODING

- 1 o Yes
- ° o No
- Don't follow politics on Facebook
- 99 O Don't know

socMediaUse	SINGLE CHOICE	W19
Do you ever use social media?		
¹ o Yes		
° o No		
99 99 O Don't know		
polSocMedia if socMediaUse==1		
	SINGLE CHOICE	
During the 2019 General Election campaign, have y	ou posted anything politica	l on your social
1		
¹ o Yes		
° o No		
99 O Don't know		
avoidSocMedia if socMediaUse==1	SINGLE SHOUSE	14/40
Are you ever reluctant to post about politics on soc	SINGLE CHOICE	W19
Are you ever relactant to post about pointes on soc	cial inicala for real of a riega	tive response:
¹ o Yes		
° o No		
99 O Don't know		

harassedSocMedia if socMediaUse==1

SINGLE CHOICE W19

Have you ever been harassed or intimidated in response to something you have posted on social media?

- o Yes
- o No
- 99 O Don't know

harassedReason if harassedSocMedia ==1

MULTIPLE

W19

If so, did you feel targeted because of your... *Tick any that apply*

- o Gender
- Ethnicity
- Sexuality
- o Class
- o Age
- None of these

visitPartySite

visitPartySite

SINGLE CHOICE

W4W5

Other than on Twitter and Facebook, have you visited the website of a candidate or party in the last 4 weeks?

- 1 o Yes
- ° 0 No
- 99 O Don't know

partySiteName if visitPartySite==1 or 1 in fbInfo or 1 in twitterInfo

partySiteName

MULTIPLE

W4W5

Which candidate or party websites, Facebook page or Twitter feed did you visit/read in the last 4 weeks?

partySiteCon O Conservative party or candidate

partySiteLab O Labour party or candidate

partySiteLD o Liberal Democrat party or candidate

partySiteSNP o SNP party or candidate Show if country==2

partySitePC o Plaid Cymru party or candidate Show if country==3

partySiteUKIP o UKIP party or candidate

partySiteGrn o Green party or candidate

partySiteOth o Another party or candidate

CODING

- 1 o Yes
- ° o No
- 99 O Don't know

sharedContentOnline

sharedContentOnline

MULTIPLE W4W5W12

During the last 4 weeks have you personally posted or shared any political content online e.g. through Facebook, Twitter, email or instant messaging? *Tick all that apply*

- sharedContentOnline_1
 O
 Conservative party or candidate
- sharedContentOnline_2 O Labour party or candidate
- sharedContentOnline_4 o SNP party or candidate Show if country==2
- sharedContentOnline_5
 O Plaid Cymru party or candidate
 Show if country==3

CODING

- 1 o Yes
- ° No
- 99 O Don't know

sharedContentOnline

sharedContentOnline

W4W5W12W

MULTIPLE

18

During the last 4 weeks have you personally posted or shared any political content online e.g. through Facebook, Twitter, email or instant messaging? *Tick all that apply*

During the last 7 days have you personally posted or shared any political content online e.g. through Facebook, Twitter, email or instant messaging? *Tick all that apply* W18

sharedContentOnline_1 O On Facebook

sharedContentOnline_2 o On Twitter

sharedContentOnline_3 O Through email

sharedContentOnline_4 o Through instant messaging

sharedContentOnline_5
O Through another

website/online platform

CODING

- 1 o Yes
- ° o No

99 O Don't know

coverYourself	SINGLE	W18
	JIIVULL	AATC

Has anything happened in the last few days that has changed your view of any of the main political parties?

CODING

- 1 o Yes
- ° o No
- 99 O Don't know

WeMissedThis if coverYourself==1

SINGLE

W18

And, what was that? (Please write in)

open rows=6 cols=60

coverYourselfPost

SINGLE

W19

Did anything happen during the election campaign that changed your view of any of the main political parties?

CODING

- 1 o Yes
- ° o No
- 99 O Don't know

WeMissedThisPost if coverYourselfPost==1 W19 And, what was that? (Please write in) open rows=6 cols=60

signedUpParty if visitPartySite==1

signedUpParty

SINGLE CHOICE W4W5

Have you signed up or officially registered online to help a party or candidate in their campaign?

- 1 o Yes
- o No
- 99 O Don't know

whichPartySigned if signedUpParty==1

o Don't know

whichPartySigned SINGLE CHOICE W4W5 Which party is that? o Conservative o Labour o Liberal Democrat Scottish National Party (SNP) Show if country==2 o Plaid Cymru Show if country==3 United Kingdom Independence Party (UKIP) o Green Party British National Party (BNP) o Other (open [generalElectionVoteOth1])

Module: wrightChoiceExp if country == 3 or ScotExp_randID in [4,5] or getsNewPlayground==1

HOW DO YOU WANT THE GOVERNMENT TO SPEND YOUR MONEY? The government spends public monies on many things in various areas, such as health, pensions, environment, and employment. In order to make sure that government spending is reasonable and provides value for money to society, it is important to understand how the general public feel about government spending on different areas. To do so, for the next part of the survey you will be presented with a number of different areas of government spending. We will then ask you to choose an area that you believe that the government should spend the **least** in.

wrightGrid1

wrightGrid1 GRID

In your opinion, which one of the following areas should the government spend the *most* in and which area should the government spend the *least* in.

W2W3

ROWS

spendMost1- required Should spend the **most** in

spendLeast1- required Should spend the **least** in

- Infrastructure: Roads and Public Transport
- ² o Health
- 3 O Social Security
- O Research and Development
- ⁵ O Environmental Policy
- 99 O Don't know

wright Grid 2

wrightGrid2 GRID W2W3

In your opinion, which one of the following areas should the government spend the *most* in and which area should the government spend the *least* in.

ROWS

spendMost2- required Should spend the **most** in

spendLeast2- required Should spend the **least** in

COLUMNS

o Social Security

² O Research and Development

³ O Pensions

4 o Defence

⁵ O Foreign Aid

99 O Don't know

wrightGrid3 GRID W2W3

In your opinion, which one of the following areas should the government spend the *most* in and which area should the government spend the *least* in.

ROWS

spendMost3- required Should spend the **most** in

spendLeast3- required Should spend the **least** in

COLUMNS

¹ o Health

- ² o Pensions
- o Infrastructure: Roads and Public Transport
- ⁴ O Environmental Policy
- ^⁵ o Defence
- 99 O Don't know

wrightGrid4 GRID W2W3

In your opinion, which one of the following areas should the government spend the *most* in and which area should the government spend the *least* in.

ROWS

spendMost4- required Should spend the **most** in

spendLeast4- required Should spend the **least** in

- ¹ o Pensions
- ² O Environmental Policy
- ³ O Foreign Aid
- ^⁴ o Education
- ^⁵ O Research and Development
- 99 O Don't know

wrightGrid5 GRID W2W3

In your opinion, which one of the following areas should the government spend the *most* in and which area should the government spend the *least* in.

ROWS

spendMost5- required Should spend the **most** in

spendLeast5- required Should spend the **least** in

COLUMNS

¹ O Foreign Aid

 O Infrastructure: Roads and Public Transport

- ³ O Research and Development
- ⁴ o Health
- ^⁵ o Education
- 99 O Don't know

wrightGrid6 GRID W2W3

In your opinion, which one of the following areas should the government spend the *most* in and which area should the government spend the *least* in.

ROWS

spendMost6- required Should spend the **most** in

spendLeast6- required Should spend the **least** in

COLUMNS

¹ O Environmental Policy

o Defence

³ O Education

⁴ o Pensions

o Social Security

o Social

99 O Don't know

Module: welfareRealityAndPerception if getsHuddy==1

Page welfarelevels if getsHuddy==1

minIncomeWellOff

OPEN INTEGER TEXTBOX

W1W2W3W4W6

What do you think is the minimum monthly income (after taxes) that a family of two parents with two children require in order to be "well off"? Please give an amount per month:

-7: Don't know

minIncomeGetBy

OPEN INTEGER TEXTBOX

W1W2W3W4W6

What do you think is the minimum monthly income (after taxes) that a family of two parents with two children require in order to "get by"? Please give an amount per month:

-7: Don't know

incomeWelfare

OPEN INTEGER TEXTBOX

W1W2W3W4W6

On average, what do you think is the monthly amount that a family of two parents with two children receive from the government, if both parents are out of work? Please give an amount per month:

-7: Don't know

welfarePreference

1110			- 4	-	-	-	
wel	Hal	 277	211	ρr	er	1C	-

W2W3W4W6W7W11W14W

SINGLE CHOICE

17

Do you think that the amount of money families on welfare receive is too high or too low?

- o Much too high
- ² O Too high
- ³ O About right
- ⁴ o Too low
- ^⁵ Much too low
- 99 O Don't know

NOTE: waves 2-6 are part of a question ordering experiment. Users should be careful in using this item in those waves.

Module: cspl if getsHuddy==1

cspl Conduct Public Officials

csplConductPublicOfficia ls

SINGLE CHOICE

W2

Overall, how would you rate the standards of conduct of public office holders in the United Kingdom?

- o Very low
- ² O Quite low
- ³ O Neither high nor low
- ^⁴ Quite High
- o Very high

9999 o Don't know

csplStandards

csplStandards

DYNAMIC GRID W2W21W23

How confident do you feel that...

ROWS

csplImproveStandar authorities in the United Kingdom are committed to improving standards

ds in public life? W2

csplUncoverWrongs authorities will generally uncover wrongdoing by people in public life?

W2W21W23

when people in public life are caught doing wrong, the authorities will csplPunishWrongs

punish them? W2

COLUMNS

Not at all confident

- Not very confident
- Fairly confident
- Very confident
- Don't know

csplGeneralElec

expectGoodConductGeneral

W2W11W13W17W

SCALE 1

Thinking of the general election for the Westminster Parliament that will take place in May 2015, how fairly do you expect it to be conducted?

Thinking of the General Election for the Westminster Parliament that will take place on December 12th, how fairly do you expect it to be conducted? W17

Thinking of the general election for the Westminster Parliament that took place on December 12th 2019, how fairly do you think it was conducted? W19

Max 5

min 1

dk 9999

Module: pidHuddy

pidGrid1

pidGrid1- Show if (partyld in [1,2,3,4,5,6,7,8,9] or partyldSqueeze in [1,2,3,4,5,6,7,8,9]) and getsHuddy==1

W1W3W4 W9W10W11W13W14W15W16W
GRID W7 17W20W21W22W23W25

Earlier you said that you tend to identify as \$party. Thinking about this party, how much do you agree with these statements?

ROWS

pidWeThey When I speak about this party, I usually say "we" instead of "they".

pidInterestedOthers I am interested in what other people think about this party.

pidCriticiseParty When people criticize this party, it feels like a personal insult.

pidCommonParty I have a lot in common with other supporters of this party.

- O Strongly disagree
- ² o Disagree
- ³ o Agree
- o Strongly agree
- 99 O Don't know

pidGrid2

pidGrid2 W9W10W11W13W15W16W GRID W1W3W4W7 17W20W21W22W23W25

And thinking about \$partyPlural, how much do you agree with these statements?

ROWS

pidRuinDay If this party does badly in opinion polls, my day is ruined (not after

W20)

pidConnected When I meet someone who supports this party, I feel connected

with this person

pidMyParty When I speak about this party, I refer to them as "my party" (not

after W20)

pidPraiseGood When people praise this party, it makes me feel good

COLUMNS

O Strongly disagree

o Disagree

³ O Agree

o Strongly agree

9999 O Don't know

pidGrid1b

module pidHuddyb if (((partyld1 in [1,2,3,4,5,12,7,6,9] or partyldSqueeze1 in

[1,2,3,4,5,12,7,6,9])) and getsHuddy==1 and pidtype==2)

pidGrid1b GRID W21W22W23W25

Earlier you said that you tend to identify as \$party. Thinking about this party, how much do you agree with these statements?

ROWS

pidWeTheyb When I speak about this party, I usually say "we" instead of "they".

pidInterestedOthersb I am interested in what other people think about this party.

pidCriticisePartyb When people criticize this party, it feels like a personal insult.

pidCommonPartyb I have a lot in common with other supporters of this party.

COLUMNS

- O Strongly disagree
- o Disagree
- ³ O Agree
- Strongly agree

9999 o Don't know

pidGrid2b if (partyld1 in [1,2,3,4,5,12,7,6,9] or partyldSqueeze1 in [1,2,3,4,5,12,7,6,9])

pidGrid2b GRID W21W22W23W25

And thinking about \$partyPlural, how much do you agree with these statements?

ROWS

pidConnectedb When I meet someone who supports this party, I feel connected

with this person.

pidPraiseGoodb When people praise this party, it makes me feel good.

COLUMNS

O Strongly disagree

o Disagree

³ o Agree

Strongly agree

9999 o Don't know

Module: HudsonResourceGen if getsHuddy==1

page hudsonIntro

The following questions are about people you know yourself. These people might be family members, friends or acquaintances, but not people you may only have heard of, or do not know personally. The questions will ask if you currently know someone with a particular skill or occupation and how you would be able to reach that person.

resourceAccess1

DYNGRI

D W3W20

Do you personally know anyone who knows a lot about the following things and who you could reach on short notice, say within a week? And how would you reach that person, via the internet (such as email, Twitter, Facebook) or in other ways (such as in person or over the phone)? Please answer all these questions, even if you would not need to get someone to do these kinds of things for you. Do you personally know someone who...?

Do you personally know anyone who knows a lot about the following things and who you could reach on short notice, say within a week? <
br/>>Do you personally know someone who...? *Tick all that apply* W20

ROWS

accessReliableTradesman is a reliable tradesman (e.g. plumber, electrician, car-repairman)

accessFluentSpeaker can speak another language fluently

accessFixComputer knows how to fix problems with computers

accessGovtRegulator knows a lot about government regulations

accessMedia has good contacts with the local newspaper radio or TV

accessHealth knows a lot about health and fitness

resourceAccess1_111 None of these

- No, I do not know any such person
- Yes, I know such a person and could reach them by the internet
- Yes, I know such a person and could reach them in other ways
- O Yes, I know such a person and could reach them by internet and in other ways
- o Don't know

resourceAccess2

DYNGRI

D W3W20

Do you personally know anyone with the following occupations that you could reach on short notice, say within a week? And how would you reach that person, via the internet or in any other way? Do you personally know someone who...?

ROWS

accessCouncilWorker Works for your local council

accessCouncillor Is a local councillor

accessEmployer Is in a position to hire other people

accessProfessional Has a profession such as a lawyer, teacher or accountant?

resourceAccess2_111 None of these

COLUMNS

No, I do not know any such person

- ² O Yes, I know such a person and could reach them by the internet
- ³ Yes, I know such a person and could reach them in other ways
- 4 O Yes, I know such a person and could reach them by internet and in other ways
- 99 O Don't know

resourceAccess3

DYNGRI

D W3W20

If you need help on short notice in the following areas, would you personally know someone who would be able to help you out within one week? And how would you reach that person, via the internet or in any other way? Please answer all these questions, even if you have never needed to ask for help in these areas.

Do you personally know someone who would...?

If you needed help on short notice in the following areas, would you personally know someone who would be able to help you out within one week? Do you personally know someone who would...?
Tick all that would help you even if you have never needed to ask for help in these areas. W20

ROWS

accessWorkAdvice	give you sound advice on your work (e.g. career, other problems)
accessSmallJobs	help you with small jobs around the house (e.g. DIY, gardening, disposing of bulky items)
accessShoppingHelp	do your shopping if you are ill or look after your home or pets if you go away
accessSmallLoan	lend you money (e.g. to pay a month's rent/mortgage)
accessDiscussPolitics	discuss politics with you
accessLegalAdvice	give you sound advice on legal or money matters
accessJobReference	give you a good reference for a job
accessNewHome	help you to find somewhere to live if you had to move home
resourceAccess3_111	None of these

- No, I do not know any such person
- ² O Yes, I know such a person and could reach them by the internet
- Yes, I know such a person and could reach them in other ways
- Yes, I know such a person and could reach them by internet and in other ways
- 99 O Don't know

Module: pledges if getsBrandenburg==1

promises

promises- Show if pledgeRand==2

GRID W1

Before the 2010 General Election, the following promises were made by one or both of the parties that afterwards formed the government. For each of these, do you think the promise was fully kept, partially kept, or not kept at all?

ROWS

promiseHealth A promise to increase health spending in real terms every year

promiseIDCards A promise to scrap ID cards and the next generation of biometric

passports

promiseMigration A promise to reduce net migration to less than 100,000 per year.

promiseRetire A promise to scrap compulsory retirement ages

promiseTaxAllowance A promise to raise the tax-free personal allowance to £10,000 for

the start of the financial year 2011-2012

promiseTuition A promise to scrap University tuition fees

- o Not kept
- O Partially kept
- ² O Fully kept
- 99 O Don't know

proposals

proposals- Show if pledgeRand==1

GRID W1

The following policy proposals were made in 2010. For each of these, do you think the proposal was fully, partially or not adopted at all?

ROWS

proposalHealth A proposal to increase health spending in real terms every year

proposalIDCards A proposal to scrap ID cards and the next generation of biometric

passports

proposalMigration A proposal to reduce net migration to less than 100,000 per year.

proposalRetire A proposal to scrap compulsory retirement ages

proposalTaxAllowance A proposal to raise the tax-free personal allowance to £10,000 for

the start of the financial year 2011-2012

proposalTuition A proposal to scrap University tuition fees

- Not adopted
- ¹ O Partially adopted
- ² o Fully adopted
- 99 O Don't know

prioritis at ion Grid

prioritisationGrid- Show if getsTT==1

W1W2W3W4W6

GRID-CHECK

W9

Which of these issues do you think are most important to each of the following political parties? *Please tick all the issues that are important to each party*.

C	olorder		randomize		
R	OWS				
	conPrioriti	es		Conservatives	
	labPrioritie	es		Labour	
	IdPriorities			Liberal Democrats	
	ukipPriorit	ies		UKIP W1W2W3W4W6W9	
	brexitPrior	ities		Brexit Party/Reform UK W1	7
C	OLUMNS	•••••			
_	econ		The economy		
	brexit		Brexit W17		
	costLive		Cost of living		
	nhs		NHS		
	immig		Immigration		
	crime		Crime		
	environme nt		The environment	W17	
	school		Schools W1W2W	3W4W6W9	
	none		None of these		Not randomized, exclude other punches
	dk		Don't know		Not randomized, exclude other punches

Module: Hicks if getsTT==1

bes1a if bessplit==1

bes1a SINGLE CHOICE W2

Now thinking about the British economy...

Over the last year, it is estimated that the incomes of British taxpayers grew by an average of 2%. This means that for every £1000 in income that a person earned a year ago, they are now earning £1020 (after taking inflation into account).

- O Very aware
- ² O Fairly aware
- ³ O Not very aware
- O Not aware at all
- ⁵ Don't know

bes2a if bessplit==2

bes2a SINGLE CHOICE W2

Now thinking about the British economy...

Over the last year, it is estimated that the incomes of British taxpayers grew by an average of 2%. This means that for every £1000 in income that a person earned a year ago, they are now earning £1020 (after taking inflation into account).

Not everyone in Britain has seen their income grow by the same amount. The graph below shows how incomes have changed for people of different incomes.

The graph divides the population up into four groups based on income. Each group contains one quarter (25%) of the population. In the graph, we can see how much incomes have gone up or down for individuals in the poorest quarter, the lower-middle quarter, the upper-middle quarter, and the richest quarter of the population.

- O Very aware
- ² O Fairly aware
- ³ O Not very aware
- O Not aware at all
- o Don't know

bes3a if bessplit==3

bes3a

SINGLE CHOICE

W2

Now thinking about the British economy...

Over the last year, it is estimated that the incomes of British taxpayers grew by an average of 2%. This means that for every £1000 in income that a person earned a year ago, they are now earning £1020 (after taking inflation into account).

Not everyone in Britain has seen their income grow by the same amount. The graph below shows how incomes have changed for people of different incomes.

The graph divides the population up into four groups based on income. Each group contains one quarter (25%) of the population. In the graph, we can see how much incomes have gone up or down for individuals in the poorest quarter, the lower-middle quarter, the upper-middle quarter, and the richest quarter of the population. The graph also shows how much money individuals in each group earn.

- O Very aware
- ² o Fairly aware
- ³ O Not very aware
- O Not aware at all
- ⁵ O Don't know

bes4a if bessplit==4

bes4a

SINGLE CHOICE

W2

Now thinking about the British economy...

Over the last year, it is estimated that the incomes of British taxpayers grew by an average of 2%. This means that for every £1000 in income that a person earned a year ago, they are now earning £1020 (after taking inflation into account).

Not everyone in Britain has seen their income grow by the same amount. The graph below shows how incomes have changed for people of different incomes.

The graph divides the population up into four groups based on income. Each group contains one quarter (25%) of the population. In the graph, we can see how much incomes have gone up or down for individuals in the poorest quarter, the lower-middle quarter, the upper-middle quarter, and the richest quarter of the population. The graph also shows how much money individuals in each group earn.

Please tell us which of the groups in this graph you are in. If you are unsure, please just make your best guess.

- O Poorest quarter (personal income less than £15,200 per year)
- Lower-middle quarter (personal income £15,200 to £22,200 per year)
- ³ O Upper-middle quarter (personal income £22,200 to £34,500 per year)
- Richest quarter (personal income more than £34,500 per year)

bes4b if bessplit==4

bes4b SINGLE CHOICE W2

- ¹ O Very aware
- ² O Fairly aware
- ³ O Not very aware
- ⁴ O Not aware at all
- 5 O Don't know

Module: reintroductions if country in [1,3]

partyContact1new

partyContact1new

SINGLE W1W2W3W4W5W6W7W8W11W12W13W14W16W17W18W CHOICE 19W21W23W25

Have any of the political parties contacted you during the past four weeks?

Did any of the political parties contact you during the European Parliament election campaign? W16

Have any of the political parties contacted you during the past seven days? W18

Have any of the political parties contacted you during the recent General Election campaign? W19

- ¹ O Yes, they have
- O No, they have not
- 99 O Don't know

partyContact2new

partyContact2new-Show if partyContact1new==1

MULTIP

LE W1W2W3W4W5W6W7W8W11W12W13W14W16W17W18W CHOICE 19W21W23W25

Please indicate all the political parties that have contacted you during the past four weeks.

Please tick all that apply.

Please indicate all the political parties that have contacted you during the European Parliament election campaign. *Please tick all that apply.* W16

Please indicate all the political parties that have contacted you during the past seven days. *Please tick all that apply.* W18

Please indicate all the political parties that contacted you during the General Election campaign. *Please tick all that apply.* W19

partyContactCon	Conservative		
partyContactLab	Labour		
partyContactLD	Liberal Democrat		
partyContactSNP	Scottish National Party (SNP)	Show if country==2	
partyContactPC	Plaid Cymru Show if country		
partyContactUKIP	United Kingdom Independence Party (UKIP)		
partyContactTIG	Change UK – The Independent Group W16		
partyContactBrexit	Brexit Party/Reform UK W16W17W18W19		
partyContactBrexit	Reform UK W21W23W25		
indContact	An independent candidate W17W18W19		
othContact	Someone from another party W17W18W19		
partyContactOtherPar ty	Someone for another party (open [othContact])		
partyContactStrongerI n	Stronger in W7W8		
partyContactVoteLeav e	Vote Leave W7W8		
partyContactOthLeave	Another organisation campaigning to leave the EU W7W8		
partyContactOthRema in	Another organisation campaigning to remain in the	e EU W7W8	
partyContactNone	Nobody from a political party has contacted me Exclude other punche		
partyContactDK	Don't know Exclude other punches		

partyContact3new if partyContact2new.has_any([1, 2,3,4,5])

CHECK

GRID- W1W2W3W4W5W6W7W8W11W12W13W14 W16W17W18W19W21W23W25

Please indicate all the ways you have been contacted.

Please select all that apply.

colorder randomize

roworder randomize

ROWS

partyContactCon- Show if 1 in partyContact2new Conservative partyContactLab- Show if 2 in partyContact2new Labour partyContactLD- Show if 3 in partyContact2new Liberal Democrat partyContactSNP- Show if 4 in partyContact2new SNP partyContactPC- Show if 5 in partyContact2new Plaid Cymru partyContactUKIP- Show if 6 in partyContact2new **UKIP** partyContactGreen- Show if 9 in partyContact2new Green partyContactTIG- Show if 11 in partyContact2new Change UK W16 partyContactBrexit- Show if 12 in partyContact2new Brexit Party/Reform UK W16W17W18W19 partyContactBrexit- Show if 12 in partyContact2new Reform UK W21W23W25 partyContactInd if 13 in partyContact2new Independent Candidate W17W18W19 partyContactOther- Show if 7 in partyContact2new Someone for another party

1	Telephone call	
2	A leaflet/letter delivered to your home	
3	A visit to your home	
4	Contact in the street	
5	Email	
6	Text message (SMS) (W1-W8)	
	Social media (e.g. Facebook, Twitter) (W11-)	
7	Other ways	Not randomized
99 99	Don't know	Not randomized

con	Can	tact	tFred
COII	CUII	Lau	гыеч

W21

How many times, if any, has the **Conservative Party** contacted you in the last 4 weeks, in each of the following ways?

NO	/S		
contactConF2F			Face-to-face (e.g. at your home, in the street)
СО	ntac	tConPhone	By phone or in writing (including election leaflets & letters)
contactConElectronic			By social media, email or text
0		None	
1		1	
2		2	
3		3	
4		4 or more	
99 99		Don't know	

		nta		
112		112		Y
ı rə				
	\sim	1	7	_

W21

How many times, if any, has the **Labour Party** contacted you in the last 4 weeks, in each of the following ways?

NO	/S		
contactLabF2F			Face-to-face (e.g. at your home, in the street)
СО	ntac	tLabPhone	By phone or in writing (including election leaflets & letters)
contactLabElectronic			By social media, email or text
0		None	
1		1	
2		2	
3		3	
4		4 or more	
99 99		Don't know	

IldContactFreq	Ild	Co	nta	ctl	Freq	
----------------	-----	----	-----	-----	------	--

W21

How many times, if any, has the **Liberal Democrats** contacted you in the last 4 weeks, in each of the following ways?

OW	'S		
contactLDF2F			Face-to-face (e.g. at your home, in the street)
COI	ntact	tLDPhone	By phone or in writing (including election leaflets & letters)
contactLDElectronic			By social media, email or text
0		None	
1		1	
2		2	
3		3	
4		4 or more	
99 99		Don't know	

grnConta	HQUE (40

W21

How many times, if any, has the **Green Party** contacted you in the last 4 weeks, in each of the following ways?

OV	/S				
СО	ntac	tGrnF2F	Face-to-face (e.g. at your home, in the street)		
СО	ntac	tGrnPhone	By phone or in writing (including election leaflets & letters)		
СО	ntac	tGrnElectronic	By social media, email or text		
0		None			
1		1			
2		2			
3		3			
4		4 or more			
99 99		Don't know			

pContactEday

pContactEday if partyContact2new.has_any([1,2,3,4,5,6,7,9]

MULTIP LE

W13W19

Thinking about those parties that contacted you, did any of them do so on the day of the election? *Please tick all the parties that contacted you on election day.*

ROWS

pContactEday_1 - Show if 1 in partyContact2new	Conservative
pContactEday_2 - Show if 2 in partyContact2new	Labour
pContactEday_3 - Show if 3 in partyContact2new	Liberal Democrat
pContactEday_4 - Show if 4 in partyContact2new	Scottish National Party (SNP)
pContactEday_5 - Show if 5 in partyContact2new	Plaid Cymru
pContactEday_6 - Show if 6 in partyContact2new	United Kingdom Independence Party (UKIP)
pContactEday_9 - Show if 9 in partyContact2new	Green Party
pContactEday_12 - Show if 12 in partyContact2new	Brexit Party/Reform UK W19
pContactEday_13 - Show if 13 in partyContact2new	An independent candidate W19
pContactEday_7 - Show if 7 in partyContact2new	Someone for another party
pContactEday_10 - Show if 0 in partyContact2new	None of these parties contacted me on election day

	pa	pe	rLastThreeDays	SINGLE
	Ha	ve y	ou read any newspaper (including online) ir	the last three days?
R	OW	S		
C	OLU	JMN	S	
	0		No	
	1		Yes	

99 □ Don't know

W18

Not randomized

papersLastThree_multiple if paperLastThreeDays==1

MULTIPLE

Which newspaper have you read (including online) in the past three days? *Tick all that apply*

1	The Express
2	Daily Mail/Sunday Mail
3	The Mirror/Daily Record
4	If country==2 Daily Record/Sunday Mail
5	The Daily Star
6	The Sun
7	If profile_GOR==7 Evening Standard
8	The Daily Telegraph
9	The Financial Times
10	Guardian/Observer
11	The i
12	Independent
13	The Times
14	The Metro
15	If country==2 The Scotsman
16	If country==2 The Herald (Glasgow)
17	If country==3 The Western Mail/Wales on Sunday
18	Other local daily morning newspaper
19	Other Newspaper
20	None

W18

99	П	Don't	know
----	---	-------	------

W 18

MULTIPLE

On which days did you read these newspapers *Please select all that apply.*

paperDays 1 if 1 in papersLastThree multiple The Express paperDays 2 if 2 in papersLastThree multiple Daily Mail/Sunday Mail paperDays 3 if 3 in papersLastThree multiple The Mirror/Daily Record paperDays_4 if 4 in papersLastThree_multiple Daily Record/Sunday Mail paperDays 5 if 5 in papersLastThree multiple The Daily Star paperDays 6 if 6 in papersLastThree multiple The Sun paperDays 7 if 7 in papersLastThree multiple Evening Standard paperDays 8 if 8 in papersLastThree multiple The Daily Telegraph paperDays 9 if 9 in papersLastThree multiple The Financial Times paperDays 10 if 10 in papersLastThree multiple Guardian/Observer paperDays_11 if 11 in papersLastThree_multiple The i paperDays 12 if 12 in papersLastThree multiple Independent paperDays 13 if 13 in papersLastThree multiple The Times paperDays 14 if 14 in papersLastThree multiple The Metro paperDays 15 if 15 in papersLastThree multiple The Scotsman paperDays 16 if 16 in papersLastThree multiple The Herald (Glasgow) paperDays 17 if 17 in papersLastThree multiple The Western Mail/Wales on Sunday paperDays_18 if 18 in papersLastThree_multiple Other local daily morning newspaper

Today
Yesterday
Day Before Yesterday

999 □ Don't know

o □ None of these

paperDays_19 if 19 in papersLastThree_multiple Other Newspaper

unitedGrid

unitedGrid-Show if country in [1,3]

W1W2W3W4W6W7W8W9W10W11W12W13W14W15W16W17W18 GRID W20W21W22W23W25

How united or divided are each of these parties?

ROWS

conUnited Conservatives W20W21W22W23W25

labUnited Labour W20W21W22W23W25

IdUnited Liberal Democrats

snpUnited – Show if country==2 SNP W20W21W22W23W25

pcUnited- Show if country==3 Plaid Cymru

ukipUnited UKIP

tigUnited Change UK - The Independent Group W15W16

brexitUnited Brexit Party/Reform UK W16W17W18

COLUMNS

- ¹ O Very divided
- ² O Fairly divided
- 3 O Neither united nor divided
- ^⁴ Fairly united
- ⁵ Very united
- 99 O Don't know

policySupport	DYNGRID	W17W19
How much would you support or oppose the following policies?		

fourDayWeek Introducing a four day working week W17

abolishPrivateSchool Getting rid of private education W17

votesAt16 Lowering the voting age to 16 for all UK elections

W19

COLUMNS

¹ O Strongly oppose

² O Oppose

³ o Neither support nor oppose

⁴ O Support

⁵ O Strongly support

99 99 O Don't know

statusTopBottom

SINGLE

W21

In our society there are groups which tend to be towards the top and groups which tend to be towards the bottom. Below is a scale that runs from top to bottom. Where would you put yourself on this scale?

- ¹ O 1 Bottom
- ² 0 2
- ³ 0 3
- 4 0 4
- 5 0 5
- ⁶ 0 6
- ⁷ 0 7
- 8 0 8
- 9 0 9
- ¹⁰ O 10 Top
- 99 O Don't know

st	atu	sGrid	DYNGRID	W21
Н	ow n	nuch would you support or oppose th	ne following policies?	
ro	wor	der=randomize		
sta	atus'	Wealth	Wealth	
sta	atusl	Education	Education	
sta	atusl	Earnings	Earnings	
sta	atus.	JobRespect	Respect towards your job	
sta	atusl	Respect	Respect from other people	
1	0	1 Bottom		
2	0	2		
3	0	3		
4	0	4		
5	0	5		
6	0	6		
7	0	7		
8	0	8		
9	0	9		
10	0	10 Тор		

99 O Don't know

DEMOGRAPHIC AND BACKGROUND ITEMS

currentUnionMember

currentUnionMemb er

SINGLE W2W3W4W7W9W10W11W12W15W16W17W19W CHOICE 20W21W22W23W25 Topup

Are you a member of a trade union?

- ¹ o Yes
- o No
- 99 O Don't know

everUnionMember

everUnionMember-Show if

currentUnionMember in [0,9999]

CHOICE

SINGLE W2W3W4W7W9W10W11W TopupW15W16W17W19W

20W21W22W23W25

Have you *ever* been a member of a trade union?

- o Yes
- o No
- 99 O Don't know

subjClass

subjClass

W2W9W10W11W12W15W16W17W19W 20W21W22W23W25

Topup

Do you ever think of yourself as belonging to any particular class?

SINGLE CHOICE

- ¹ O Yes, middle class
- ² O Yes, working class
- ³ O Yes, other (open [othSubjClass])
- 4 0 No
- 99 O Don't know

subjClassSqueeze if subjClass in [3,4,9999]

SINGLE CHOICE

W19W21W22W23W25

Topup

Most people say they belong either to the middle class or to the working class. If you had to make a choice, would you call yourself middle class or working class?

- ¹ O Middle class
- 2 O Working class
- 99 O Don't know

Module: politicalKnowledge

knowMP

knowMP

SINGLE CHOICE

W1W2W3

Which of the following people is the MP in your UK parliamentary constituency?

order

randomize

- o John Robertson
- ² o Mary Davies
- ³ O Susan Stewart
- ⁴ O David Johnston
- o [respondent's MP name inserted here]
- ⁶ O Salaam Fadhil
- 7 Other (open [knowMPOth])

Not randomized

99 O Don't know

Not randomized

polKnow

polKnow W8W9W1
DYNAMIC GRID W1 0Topup

Please match the following people to their jobs

colorder randomize

roworder randomize

ROWS

polKnowMiliband Ed Miliband

polKnowClegg Nick Clegg

polKnowOsborne George Osborne

polKnowMay Theresa May

polKnowBercow John Bercow

COLUMNS

- ¹ O Chancellor of the Exchequer
- ² O Deputy Prime Minister
- ³ O Leader of the Labour Party
- O Home secretary
- Speaker of the House of Commons

polKnow

polKnow DYNAMIC GRID W22

Please match the following people to their jobs

colorder randomize

roworder randomize

ROWS

polKnowStarmer Keir Starmer

polKnowRaab Dominic Raab

polKnowSunak Rishi Sunak

polKnowPatel Priti Patel

polKnowHoyle Lindsay Hoyle

COLUMNS

- ¹ O Chancellor of the Exchequer
- ² O Deputy Prime Minister
- O Leader of the Labour Party
- O Home secretary
- Speaker of the House of Commons

polKnowPage1

polKnowFore	ign1	DYNAMIC GRID	W2W9W10	Topup
Please match the	following people to their jobs			
colorder	randomize			
roworder	randomize			
ROWS				
polKnowKerry				
polKnowHollande				
polKnowNetanyal	าน			

COLUMNS

- O United States Secretary of State
- o President of France
- ³ O Prime Minister of Israel
- Secretary General of the United Nations
- ⁵ O Prime Minister of Canada

polKnowPage2

o Prime Minister of Italy

President of Turkey

⁴ o President of Syria

99 O Don't know

p	olKr	nowForeign2	DYNAMIC GRID	W2W5W9W10	Topup
Pl	ease	match the following people to their jobs			
	rder orde				
ROV		i randonnize			
рс	olKno	pwPutin			
ро	olKno	owMerkel			
рс	lKnc	pwAssad			
COL	UMN	NS			
1	0	President of Russia			
2	0	Chancellor of Germany			

Not randomized

registered

registered- Show if postcode_hidden

SINGLE CHOICE

W2W3W4W6 W8W11W13W17W W7 19W22W23W25

As far as you know, is your name on the electoral register, that is, the official list of people entitled to vote, either at this address or somewhere else?

- ¹ O Yes at \$postcode_hidden
- ² o Yes another address
- ⁰ O No
- 99 O Don't know

registeredOther

registeredOther- Show if registered == 2

OPEN TEXTBOX

W2W3W4 W6W25

Where is the other address where your name is on the electoral register? Please enter the postcode.

registered Up To Date

registeredUpToDate	- Shov	v if registered==2	and
registeredOther !="_	_DK_		

CHOICE

SINGLE W2W3W4W6W7W

Is \$registeredOther the postcode of your current address?

o Yes

Don't know

reason Not Registered

reasonNotRegistered- Show if registered==0

MULTIPLE CHOICE

W2W3W4W6W7 W8

What are the main reasons you are not on the electoral register? *Please tick all that apply.*

reasonNotRegistered_1	I"m not entitled to vote	
reasonNotRegistered_2	I got left off by mistake	
reasonNotRegistered_3	I didn't know how to register	
reasonNotRegistered_4	I didn't want other people knowing my details	
reasonNotRegistered_5	I'm not interested in elections	
reasonNotRegistered_6	I never received the application form	
reasonNotRegistered_7	I have recently moved	
reasonNotRegistered_8	I just couldn't be bothered	
reasonNotRegistered_none	None of these reasons	Exclude other punches
reasonNotRegistered_dk	Don't know	Exclude other punches

mpBackgrounds if getsBrandenburg==1

DYNAMIC GRID

W6

To what extent do you believe that more or fewer MPs in Parliament should come from the following backgrounds? To what extent do you believe that Parliament should have more or fewer MPs with the following background?

ROWS

preferMPLocal People who come from the area they represent

preferMPWorkClass Working-class people

preferMPWomen Women

preferMPDisabled People with disabilities

preferMPYoung Young people

preferMPEthnic Ethnic minorities

preferMPChrist Christians

preferMPLGBT Gay, lesbian, bisexual or, transgender people

preferMPMuslim Muslims

preferMPDegree People with university degrees

COLUMNS

5 o A lot more

o Slightly more

3 O Same as currently

2 O Slightly fewer

o A lot fewer

allSourceIncome

allSourceIncome	MULTIPLE CHOICE	\\/6\\/11

Do you get income from any of these sources (and your wife / husband / partner) at present? * Tick all that apply *

allSourceIncome_1	Earnings from employment (own or spouse / par	tner's)
allSourceIncome_2	Occupational pension(s) – from previous employ	er(s)
allSourceIncome_3	State retirement or widow's pension(s)	
allSourceIncome_4	Jobseeker's Allowance / Unemployment benefit	
allSourceIncome_5	Income Support or family credit	
allSourceIncome_6	Invalidity, sickness or disabled pension or benefit	c(s)
allSourceIncome_7	Other state benefit	
allSourceIncome_8	Interest from savings or investments	
allSourceIncome_9	Student grant or loan	
allSourceIncome_10	Dependent on parents/other relatives	
allSourceIncome_11	Other source	
allSourceIncome_99	Don't know	Exclude other punches

partyHelp

During the election campaign, did you help any of the political parties with their campaigning activities? 1 O Yes 0 No 9999 O Don't know

whichPartiesHelped

whichPartiesHelped	if	partyHelp==1	MULTIPLE CH	OICE	W6
Which political party(ies) d	lid y	ou assist *tick all that apply*			***
whichPartiesHelped_1		Conservative Party			
whichPartiesHelped_2		Labour Party			
whichPartiesHelped_3		Liberal Democrats			
whichPartiesHelped_4		Scottish national Party			
whichPartiesHelped_5		Plaid Cymru			
whichPartiesHelped_6		UKIP			
whichPartiesHelped_7		The Green Party			
whichPartiesHelped_8		Other party [whichPartiesHelpOth]			
0		None of these		Exclude other punc	hes
whichPartiesHelped_99		Don't know		Exclude other punc	hes

partyHelpMethod

partyHelpMethod if	ра	rtyHelp==1	MULTIPLE CHOICE	W6
Which political party(ies) did you assist *tick all that apply*				
partyHelpMethod_1		Delivering Leaflets		
partyHelpMethod_2		Telephoning Electors		
partyHelpMethod_3		Taking Numbers at Polling Stations	5	
partyHelpMethod_4		Doorstep Canvassing		
partyHelpMethod_5		Helping Out at the Campaign Office	е	
0		None of these	Exclude other pun	ches
partyHelpMethod_99		Don't know	Exclude other pun	ches

fbInfof2f

fbInfof2f SINGLE CHOICE W6

During the election campaign, did you get news about politics and the election through Facebook?

- o Yes
- o No
- 99 O Don't know

twitterInfof2f

twitterInfof2f	SINGLE CHOICE	11/6

During the election campaign, did you get news about politics and the election through twitter?

- ¹ o Yes
- ⁰ o No
- 99 O Don't know

partyMember

SINGLE CHOICE SINGLE W8W10W11W12W13W14W W6 15 Are you, or have you ever been, a member of any Political party?

- o Yes, I am a member of a party
- ² O I am not a member now but I used to be
- ⁰ O No, I have never been a member
- 99 O Don't know

partyMemberOrSupporter

SINGLE CHOICE

W16W17

Are you a member or registered supporter of any political party?

- O Yes, I am a member of a party
- ² Yes, I am a registered supporter of a party
- No, I am not a member or registered supporter of any party
- 999 O Don't know

registeredSupporterNow if partyMemberOrSupporter==2

SINGLE CHOICE

W16W17

Which party are you a registered supporter of?

- ¹ O Conservative
- ² O Labour
- ³ O Liberal Democrat
- Scottish National Party (SNP)

Show if country==2

^⁵ o Plaid Cymru

Show if country==3

- ⁶ O United Kingdom Independence Party (UKIP)
- ⁷ O Green Party
- Change UK The Independent Group
- ¹² O Brexit Party/Reform UK
- Other (open [registeredSupporterNowOth])
- 999 O Don't know

partyMemberPast

partyMemberPast if partyMember==2

SINGLE CHOICE

W6

W8W10W11W12W13W14W

15

Which party were you most recently a member of?

- ¹ O Conservative
- o Labour
- ³ O Liberal Democrat
- Scottish national Party (SNP)
- ⁵ Plaid Cymru
- ⁶ United Kingdom Independence Party (UKIP)
- ⁷ Green Party
- 8 British National Party (BNP)
- Other [partyMemberPastOth]
- 99 O Don't know

partyMemberNow

partyMemberNow if partyMember==1

SINGLE CHOICE

*M*6

W8W10W11W12W13W14W15W16W 17

Which party are you a member of?

- ¹ o Conservative
- ² O Labour
- ³ O Liberal Democrat
- O Scottish national Party (SNP)
- o Plaid Cymru
- ⁶ O United Kingdom Independence Party (UKIP)
- ⁷ O Green Party
- 8 O British National Party (BNP)
- Other [partyMemberNowOth]
- O Change UK The Independent Group W17
- ¹² O Brexit Party/Reform UK W17
- 99 O Don't know

registerChange

registerChange

SINGLE CHOICE

W3

The way we register for elections is changing. Electors will be registered individually rather than by household. Some electors have already received a letter about these changes. How about you? Have you received a letter yourself about this?

- ¹ O Yes, I was told I have to re-register
- ² O Yes, I was told I do not have to do anything
- ⁰ O No, I haven't received any letter
- 99 O Don't know

reg Satisfaction

regSatisfaction

SINGLE CHOICE

W2W4W6 W8

How satisfied or dissatisfied are you with the system of registering to vote in Britain?

- O Very satisfied
- ² o Satisfied
- o Neither satisfied nor dissatisfied
- O Dissatisfied
- o Very dissatisfied
- 99999 o Don't know

howDidYouFillRegForm

howDidYouFillRegForm- Show if registered in [1,2]

SINGLE CHOICE

W2W4W6

Did you fill in the form yourself or did someone fill it in on your behalf?

- ¹ O Yes filled it in myself
- No someone else filled it in on my behalf
- ³ O I am not aware of a registration form
- 99 O Don't know

socialDes

socialDes		W8 W9
MULTIPLE CHOICE	W1	topu p
Which of these statements apply to you? *Please tick all that apply.*		

order	randomize	
socialDes_1	I always smile at people every time I meet them	
socialDes_2	I always practice what I preach	
socialDes_3	If I say to people that I will do something, I always keep my promise no matter how inconvenient it might be	
socialDes_4	I would never lie to people	
socialDes_none	None of these statements apply to me	Not randomized, exclude other punches
socialDes_dk	Don't know	Not randomized, exclude other punches

NOTE: The social desirability scale is based on this article. Initial analyses by the BES team suggest that it has limited power to detect respondents' giving misleading or false responses. We recommend undertaking a proper validation exercise before relying on it for any substantive purpose. https://ejop.psychopen.eu/index.php/ejop/article/view/417/html

riskTaking

riskTaking

SINGLE CHOICE W1W7 W8Topup

Generally speaking, how willing are you to take risks?

- O Very willing to take risks
- ³ O Somewhat willing to take risks
- O Somewhat unwilling to take risks
- ¹ O Very unwilling to take risks

country Of Birth

countryOfBirth	W1W15W16W			
	SINGLE CHOICE	17	Topup	
Where were you born?				

- ¹ O England
- ² o Scotland
- ³ o Wales
- ^⁴ Northern Ireland
- ⁵ O Republic of Ireland
- ⁶ O Other: Commonwealth member country
- Other: European Union member country
- ⁸ o Other: Rest of world
- 99 o Prefer not to answer

workingStatus

workingStatus

SINGLE W1W9W10W11W12W14W15W16W17W18W19W CHOICE 20W21W22W23W25

Topup

Which of these best describes what you were doing last week?

- Working full time (30 or more hours per week)
- ² O Working part time (8-29 hours a week)
- Working part time (less than 8 hours a week)
- Unemployed and looking for work
- ⁵ Full time university student
- ⁶ O Other full time student
- ⁷ O Retired
- 8 O Not in paid work for any other reason
- ⁹ O Other
- ¹⁰ o Furloughed W20W21

workingStatusPartner if marital in [1,2,3,4,5]

SINGLE CHOICE W20W25

Which of these best describes what your partner was doing last week?

- Working full time (30 or more hours per week)
- Working part time (8-29 hours a week)
- ³ O Working part time (less than 8 hours a week)
- O Unemployed and looking for work
- ⁵ O Full time university student
- 6 O Other full time student
- 7 O Retired
- ⁸ O Not in paid work for any other reason
- 9 Other
- ¹⁰ O Furloughed

prevJobPartner if workingStatusPartner in [4,7,8,9]

W20

W21

SINGLE CHOICE W25

Have they worked in a paid job in the past?

- Yes, they have done paid work in the past
- No, they have never done paid work
- 99 O Don't know

partnerOccStatus W20 SINGLE CHOICE W25

Are they an employee or self-employed/an independent contractor?

- ¹ O An employee
- Self-employed/an independent contractor
- 99 O Don't know

partnerOccSupervise if partnerOccStatus==1

W20 SINGLE CHOICE W25

Do they supervise or are they responsible for the work of any other people?

- ¹ o Yes
- ° o No
- 99 O Don't know

partnerOccOrgSize if partnerOccStatus==1

W20

SINGLE CHOICE

W25

How many people work for their employer at the place where they work?

- o 1 to 24 employees
- ² o 25 to 499 employees
- ³ o 500 or more employees
- 99 O Don't know

partnerOccEmployees if partnerOccStatus==0

W20 SINGLE CHOICE W25

Do they work on their own or do they have employees?

- ¹ O They have employees
- O They do not have employees
- 99 O Don't know

partnerNumEmployees if partnerOccEmployees==1

W20 SINGLE CHOICE W25

How many people do they employ at the place they work?

- 1 0 1 to 24 employees
- ² o 25 to 499 employees
- ³ o 500 or more employees
- 99 O Don't know

{module lastOccupationPartner if prevJobPartner==1}

partnerOccStatusLast

W20

W25

SINGLE CHOICE

Were they an employee or self-employed/an independent contractor?

- An employee
- Self-employed/an independent contractor
- Don't know

partnerOccSuperviseLast if partnerOccStatusLast==1

W20

SINGLE CHOICE W25

Did they supervise or were they responsible for the work of any other people?

- o Yes
- Don't know

partnerOccOrgSizeLast if partnerOccStatusLast==1

W20

SINGLE CHOICE W25

How many people worked for their employer at the place where they worked most recently?

- o 1 to 24 employees
- o 25 to 499 employees
- o 500 or more employees
- Don't know

partnerOccEmployeesLast if partnerOccStatusLast=0

W20 SINGLE CHOICE W25

Did they work on their own or did they have employees?

- o They have employees
- They do not have employees
- Don't know

partnerNumEmployeesLast if partnerOccEmployeesLast==1

W20

SINGLE CHOICE W25

How many people did they employ at the place they worked?

- o 1 to 24 employees
- o 25 to 499 employees
- o 500 or more employees
- Don't know

ParentOccStatus

SINGLE CHOICE W22W23

Was your \$parenttitle an employee or self-employed/an independent contractor?

- An employee
- o Self-employed/an independent contractor
- o Don't know

ParentOccSupervise if ParentOccStatus==1

SINGLE CHOICE W22W23

Did your \$parenttitle supervise or was \$parentpronoun responsible for the work of any other people?

1	0	Yes

o No

99 O Don't know

ParentOccOrgSize if ParentOccStatus==1

SINGLE CHOICE W22W23

About how many people worked for \$parentposessive employer at the place where \$parentpronoun worked?

- ¹ o 1 to 24 employees
- o 25 to 499 employees
- ³ o 500 or more employees
- 99 O Don't know

ParentOccEmployees if ParentOccStatus==111

SINGLE CHOICE W22W23

Did \$parentpronoun work on \$parentposessive own or did \$parentpronoun have employees?

- o They have employees
- O They do not have employees
- 99 O Don't know

ParentNumEmployees if ParentOccEmployees==1

SINGLE CHOICE W22W23

How many people did \$parentpronoun employ at the place \$parentpronoun worked?

- ¹ 0 1 to 24 employees
- o 25 to 499 employees
- ³ o 500 or more employees
- 99 O Don't know

prevJob

prevJob- Show if workingStatus in [4,7,8,9]

SINGLE W W8W9W10W11W12W14TopupW15W16W17W18W19W CHOICE 1 20W21W22W23W25

Have you worked in a paid job in the past?

- ¹ O Yes, I have done paid work in the past
- ^o O No, I have never done paid work
- 99 O Don't know

Module: currentOccupation if workingStatus in [1,2,3]

SelfOcc

Please tell us about your current job. *Please give enough information to give a clear picture of what you do.selfOcc

W1W10W

OPEN 20W21W2

TEXTBOX 2W23 topup

What is your job title?

cols 50 dk 1 rows 1

selfOrg

selfOrg	OPEN TEXTBOX	W1W20W21	topup
What does the firm or organisation you wo	ork at mainly make or do?)	

cols 50 dk 1 rows 1

selfOccStatus

SINGLE CHOICE

W1W9W10W11W12W15W16W17W18W19W
20W21W22W23W25 topup

W7 Are you an employee or self-employed/an independent contractor?

O An employee

Self-employed/an independent contractor

Don't know

Please tell us about their current job. *Please give enough information to give a clear picture of what they do.*

OPEN

TEXTBOX 20

What is their job title?

cols 50 dk 1 rows 1

partnerOrgPartner		
	OPEN TEXTBOX	W20
What does the firm or organisation they work	at mainly make or do?	

cols 50 dk 1 rows 1

Please tell us about their last job. *Please give enough information to give a clear picture of what they did.*

partnerOccLast

OPEN TEXTBOX

20

What was their job title?

cols 50

dk 1

rows 1

partnerOrgLast

OPEN TEXTBOX

W20

What did the firm or organisation they worked at mainly make or do?

cols 50

dk 1

rows 1

selfOccSupervise

selfOccSupervise- Show if selfOccStatus==1

SINGLE W1W9W10W11W12W15W16W17W18W19W CHOICE 20W21W22W23W25 topup

Do you supervise or are you responsible for the work of any other people?

- ¹ o Yes
- ° o No
- 99 O Don't know

selfOccOrgSize

selfOccOrgSize- Show if selfOccSupervise==1

SINGLE W1W9W10W11W12W15W16W17W18W19W topu CHOICE 20W21W22W23W25 p

How many people work for your employer at the place where you work?

- ¹ o 1 to 24 employees
- o 25 to 499 employees
- ³ o 500 or more employees
- 99 O Don't know

selfOccEmployees

selfOccEmployees- Show if selfOccStatus==0

SINGLE W1W9W10W11W12W15W16W17W18W19W top CHOICE 20W21W22W23W25

Do you work on your own or do you have employees?

- o I do not have employees
- ¹ o I have employees
- 99 O Don't know

selfNumEmployees

selfNumEmployees-Show if selfOccEmployees==1

SINGLE W W8W9W10W11W12topupW15W16W17W18W19W CHOICE 1 20W21W22W23W25

How many people do you employ at the place you work?

- ¹ o 1 to 24 employees
- ² o 25 to 499 employees
- ³ o 500 or more employees
- 99 O Don't know

occCheck if (workingStatus in [1,2,3] or prevJob==1) and not 1 in Occupation_dk

SINGLE CHOICE

W16W17W18W 20W21W22W23 W25

How well do you think that job you chose in the previous question describes what you do?

- ¹ O Very badly
- ² O Fairly badly
- ³ O Neither well nor badly
- ⁴ Fairly well
- ^⁵ o Very well
- 99 O Don't know

occCheckPartner if (workingStatusPartner in [1,2,3,10] or prevJobPartner==1) and not 1 in Occupation_dkPartner

SINGLE CHOICE

W20 W25

How well do you think that the job you chose in the previous question describes what your partner does, or most recently did?

- ¹ O Very badly
- o Fairly badly
- ³ O Neither well nor badly
- ⁴ Fairly well
- ⁵ o Very well
- 99 O Don't know

occCheckParent if (headHouseholdPast in [1,2]) and not 1 in Occupation_dkParent

SINGLE CHOICE W22W23W25

How well do you think that the job you chose in the previous question describes what your \$parenttitle did?



Module: lastOccupation if prevJob==1

Page: lastOccSelf_page

Please tell us about your last job.

Please give enough information to give a clear picture of what you did.

selfOccLast

selfOccLast		W1W17W18W19W	
	OPEN TEXTBOX	20W21W22W23	topup
What was your job title?			

cols 50

dk 1

rows 1

selfOrgLast

selfOrgLast	OPEN TEXTBOX	W1W17W18W19W20 W21W22W23W25	topup
What did the firm or organisation you worked at mainly make or do?			

cols 50

dk 1

rows 1

selfOccStatusLast

S	el	П		C	\sim	Ta	tι	IS	12	Q
-	ч.		u		w	ца	τι			ь1

W1W10W11W12W15W16W17W18W19W 20W21W22W23W25

topup

Were you an employee or self-employed/an independent contractor?

SINGLE CHOICE

- o An employee
- Self-employed/an independent contractor
- 99 O Don't know

selfOccSuperviseLast

selfOccSuperviseLast- Show if selfOccStatusLast==1

SINGLE W1W10W11W12W15W16W17W18W19W topu CHOICE 20W21W22W23W25 p

Did you supervise or were you responsible for the work of any other people?

- ¹ o Yes
- 0 No
- 99 O Don't know

sector SINGLE CHOICE W19W20W21

Which of the types of organisation do you work or did you work for in your current or most recent job?

- Private sector firm of company *including, for example, limited companies and PLCS*
- Nationalised industry or public corporation *including, for example, the Post Office and the BBC*
- Other public sector employer *Incl eg: Central govt/ Civil Service/ Govt Agency Local authority/ Local Educ Auth/schools- Universities Health Authority / NHS hospitals / NHS Trusts/ GP surgeries Police / Armed forces*
- 4 o *Charity/voluntary sector* Including, for example, charitable companies, churches, trade unions
- Other [othersector] open prompt= "please specify" 5
- 8 o Self-employed
- 9 Own your own business / company

999 o

9

sectorPartner if (workingStatusPartner in [1,2,3,10] or prevJobPartner==1)

SINGLE CHOICE W20W25

Which of the types of organisation do they work or did they work for in their current or most recent job?

- Private sector firm of company *including, for example, limited companies and PLCS*
- Nationalised industry or public corporation *including, for example, the Post Office and the BBC*
- Other public sector employer *Incl eg: Central govt/ Civil Service/ Govt Agency Local authority/ Local Educ Auth/schools- Universities Health Authority / NHS hospitals / NHS Trusts/ GP surgeries Police / Armed forces*
- 4 o *Charity/voluntary sector* Including, for example, charitable companies, churches, trade unions
- 5 O Other [othersector] { open prompt= "please specify" }
- 8 o Self-employed
- 9 Own your own business / company

999 o

sectorParent if headHouseholdPast in [1,2]

SINGLE CHOICE

W22W23W25

Which of the types of organisation did your \$parenttitle work for when you were 14?

- Private sector firm of company *including, for example, limited companies and PLCS*
- Nationalised industry or public corporation *including, for example, the Post Office and the BBC*
- Other public sector employer *Incl eg: Central govt/ Civil Service/ Govt Agency Local authority/ Local Educ Auth/schools- Universities Health Authority / NHS hospitals / NHS Trusts/ GP surgeries Police / Armed forces*
- 4 o *Charity/voluntary sector* Including, for example, charitable companies, churches, trade unions
- 5 O Other [othersector]{open prompt= "please specify"}
- 8 o Self-employed
- 9 Own your own business / company

999 o

9

selfOccOrgSizeLast

selfOccOrgSizeLast- Show if selfOccSuperviseLast==1

SINGLE W1W10W11W12W15W16W17W18W19W topu CHOICE 20W21W25 p

How many people worked for your employer at the place where you worked most recently?

- ¹ 0 1 to 24 employees
- ² o 25 to 499 employees
- ³ o 500 or more employees
- 99 O Don't know

selfOccEmployeesLast

selfOccEmployeesLast- Show if selfOccStatusLast==0

SINGLE W1W10W11W12W15W16W17W18W19W topu CHOICE 20W21W25 p

Did you work on your own or did you have employees?

- O I did not have employees
- ¹ O I had employees
- 99 O Don't know

self Num Employees Last

selfNumEmployeesLastShow if
selfOccEmployeesLast==1

SINGLE W1W10W11W12W15W16W17W18W19W topu CHOICE 20W21W25 p

W1

How many people did you employ at the place you worked?

- o 1 to 24 employees
- o 25 to 499 employees
- ³ o 500 or more employees
- 99 O Don't know

headHouseholdPast

headHouseholdPast

SINGLE CHOICE

W8W9W10W11W13topup W15W16W22W23W25

Thinking back to when you were about 14, who was the main wage earner in your household?

- ¹ O My father
- ² O My mother
- ³ o Someone else
- O No one in my house worked
- 99 O Don't know

parentOcc

	topup
What job did your parent have? What was the name or title of his job?	

cols 50

dk 1

rows 1

parentOrg

parentOrg	OPEN TEXTBOX	W1	topup
What did the firm or organisation your parent worked at when you were 14 mainly make or do?			

cols 50

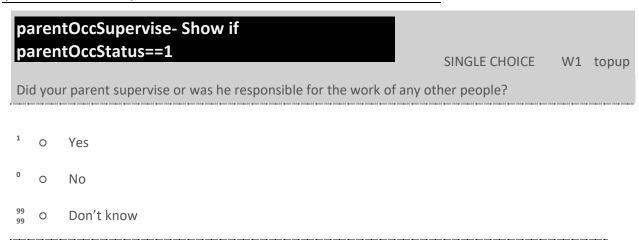
dk 1

rows 1

parentOccStatus

parentOccStatus SINGLE CHOICE W1 topup Was your parent an employee or self-employed/an independent contractor? O An employee Self-employed/an independent contractor Don't know

parentOccSupervise



parentOccOrgSize

parentOccOrgSize- Show if parentOccSupervise==1

SINGLE CHOICE W1 topup

About how many people worked for your parent's employer at the place where he worked?

- o 1 to 24 employees
- o 25 to 499 employees
- ³ o 500 or more employees
- 99 O Don't know

parentOccEmployees

parentOccEmployees- Show if parentOccStatus==0

SINGLE CHOICE W1 topup

Did your parent work on his own or did he have employees?

- O He did not have employees
- O He had employees
- 999 O Don't know

parentNumEmployees

parentNumEmployees- Show if parentOccEmployees==1

SINGLE W1W8 CHOICE W9

W10W11W13TopupW15 W16W25

How many people did he employ at the place he worked?

- o 1 to 24 employees
- ² o 25 to 499 employees
- ³ o 500 or more employees
- 99 O Don't know

payRise if workingStatus in [1, 2, 3]]

SINGLE CHOICE

W25

Thinking about your main job, have you had a pay rise in the last 12 months? Please don't include changes in pay that were due only to a change in the hours you worked

- o Yes
- ° o No
- o Don't know

payRiseAmount if payRise==1

SINGLE CHOICE

W25

And roughly what percentage increase did you get?

- ¹ O Less than 2%
- ² o Between 2% and 5%
- ³ O Between 6 and 10%
- ⁴ o Over 10%
- 99 O Don't know

Demographics

RprivSchnew

RprivSchnew			W81	w9W10W11
	M	ULTIPLE CHOICE	W1	Topup
Did you ever go to a private, fee-paying pri *Please tick all that apply*	imary o	r secondary school in B	ritain?	
privPrimSchlW1_W4W7W9_W12W14W1 5		Yes – primary or midd	le level	
privScndSchlW1_W4W7W9_W12W14W1 5		Yes – secondary level		
neverPrivSchlW1_W4W7W9_W12W14W 15		No – I never went to a private school	1	Exclude other punches
prvSchDKW1_W4W7W9_W12W14W15		Don't know		Exclude other punches

RprivSchnew

RprivSchnew		MULTIPLE CHOICE	W20W21W22W23W25				
Did you ever go to a private, fee-paying primary or secondary school in Britain? *Please tick all that apply*							
privPrimSchl		Yes – primary or middle level					
privScndSchl		Yes – secondary level					
neverPrivSchl		No – I never went to a private school	Exclude other punches				
prvSchDK		Don't know	Exclude other punches				

subjectHE

subjectHE- Show if eduChoice==1

W8w9TopupW15W

SINGLE CHOICE

W1

16

What subject area did you study in your most recent degree/diploma (at university etc) or what subject area are you studying now (if you are still studying)?

- I never attended higher education (university etc)
- O Engineering, Mathematics or Natural sciences
- Humanities, social sciences, psychology or education
- ³ o Medicine
- ⁴ o Law
- ⁵ O Economics or business
- ⁷ o Other
- 99 O Don't know
- Skipped
- Not Asked

subjectHECurrent

subjectHECurrent- Show if eduChoice==2

W8W9TopupW15W

SINGLE CHOICE W1

16

You mentioned earlier that you are a full time university student, what subject area are you mainly studying?

- O Engineering, Mathematics or Natural sciences
- O Humanities, social sciences, psychology or education
- ³ o Medicine
- ⁴ o Law
- o Economics or business
- ⁷ o Other
- 99 O Don't know

dependents

dependents

W8W9W10W14Topup W19W20W21W22W23

MULTIPLE CHOICE W1 W25

Do you have day-to-day caring responsibilities for any of the following in your family? *Please tick all that apply.*

marital		W21W25
		puncties
no Dependents In Household	□ None of the above	Exclude other punches
sickOrElderlyInHousehold	□ Sick, disabled or elderly adults	
schoolChildrenInHousehold	□ School aged children	
preschoolChildrenInHousehold	□ Pre-school aged children	

- ¹ O Married
- ² o In a civil partnership
- Separated but still legally married or in a civil partnership
- Living with a partner but neither married nor in a civil partnership
- o In a relationship, but not living together

What is your current marital or relationship status?

- 6 O Single
- ⁷ O Divorced
 - Widowed

marriageLength if marital in [1,2,3,4,5]

W21

How many years ago did you first start your relationship with your partner?

- O Less than a year ago
- ¹ o 1-2 years ago
- ² o 2-3 years ago
- ³ o 3-4 years ago
- ⁴ o 4-5 years ago
- ^⁵ o 5-6 years ago
- 6 o 6-7 years ago
- ⁷ o 7-8 years ago
- 8 o 8-9 years ago
- 9 O 9-10 years ago
- ¹⁰ O More than 10 years ago
- 9 0
- 9 Don't know
- 9
- 9

euRefPartner if marital in [1,2,3,4,5]

W21

How did your partner vote in the EU referendum in 2016?

1	0	Leave
2	0	Remain
3	0	They did not vote
4	0	They were not eligible to vote
9 9 9	0	Don't know
m Ar	nari	2019Partner if tal in [1,2,3,4,5] W21 W31 W421 W421 W521 W522 W532 W533 W64 W653 W653
1	0	Conservative
2	0	Labour
3	0	Liberal Democrat
4	0	if country==2> Scottish National Party (SNP)
5	0	if country==3> Plaid Cymru
12	0	Brexit Party/Reform UK
7	0	Green Party
6	0	United Kingdom Independence Party
9	0	Other
1 3	0	An independent candidate
9 9 9 8	0	They were not eligible to vote
9	0	Don't know

speak Welsh

speakWelsh- Show if country==3

CHOICE topup

SINGLE W1W8W9W10W11W12W15W16W20 W21W22W23W25

W17

Can you speak Welsh?

- o Yes, fluently
- ¹ O Yes, but not fluently
- ° o No
- 99 O Don't know

EU referendum vote intention

Note on the EU referendum questions:

During waves 7 and 8, respondents were asked which way they intended to vote in the EU referendum and then respondents who said don't know were asked a follow-up squeeze question. In wave 8 respondents were also asked about whether they had applied for a postal vote and whether they had voted with it.

euRefVote- Combines the squeezed and unsqueezed responses and postal votes where applicable euRefVoteUnsqueeze- Just the unsqueezed responses (excluding postal votes) euSqueeze- Just the squeezed responses euRefVotePost- just the postal vote responses

euExpRef

euExpRef SINGLE CHOICE W7

In this upcoming referendum on Britain's membership of the European Union, voters will be asked "Should the United Kingdom remain a member of the European Union or leave the European Union?" How do you think you will vote?

- 1 O To remain a member of the European Union
- 2 o To leave the European Union
- 3 o I would not vote
- o Don't know

happyLeave

ha	happyLeave SINGLE CHOICE W7					
Нс)W W	vill you feel if Britain votes to leave the EU?				
1	0	Very unhappy				
2	0	Somewhat unhappy				
3	0	A little unhappy				
4	0	Indifferent				
5	0	A little happy				
6	0	Somewhat happy				
7	0	Very happy				
99 99	0	Don't know				

euRefTurnout

euRefTurnout SINGLE CHOICE W7 W9

Many people don't vote in elections these days. How likely is it that you will vote in the referendum on Britain's membership of the European Union on June 23rd?

- O Very likely that I would vote
- ^⁴ Fairly likely
- ³ O Neither likely nor unlikely
- ² o Fairly unlikely
- O Very unlikely that I would vote
- 🥯 o Don't know

postalapply

postalapply

SINGLE CHOICE

W8

It is possible to vote by post in the EU referendum that will be held on June 23rd. Have you applied for a postal vote?

- ^е о No
- ⁺ o Yes
- 9 O Don't know

9

postal Turnout

postalTurnout if postalapply==1 And have you already voted (by post)? SINGLE CHOICE				
^ө О	No			
¹ O	Yes			
9 9 O 9	Don't know			

euRefVote

euRefVote	SINGLE		W8W9W10W11W12W13W14W15W16W	
	CHOICE	W7	17W18W19	
16 1				

If you do vote in the referendum on Britain's membership of the European Union, how do you think you will vote? W7W8

Which way did you vote in the EU referendum? W9

If there was another referendum on EU membership, how do you think you would vote? W10W11W12W13W14W15W16W17W18W19W21W22W23

e O Remain in the EU
t O Leave the EU
Don't know

euRefVote

euRefVote

W1W2W3W4W

SINGLE CHOICE

6

If there was a referendum on Britain's membership of the European Union\$turnoutText, how do you think you would vote?

- o Stay in the EU
- o Leave the EU
- o I would not vote
- 99 O Don't know

euRefVoteAfter

euRefVote

SINGLE CHOICE

W20 W21W22W23W24W25

If there were another referendum on EU membership, how do you think you would vote?

- o Rejoin the EU
- ¹ O Stay out of the EU
- ² O I would not vote
- 99 O Don't know

happyEUL	.eaveR	Resul	tSc
alePost			

SINGLE CHOICE

How happy or sad are you that the United Kingdom has left the EU?

- o Extremely sad
- ¹⁰ O Extremely happy
- 99 O Don't know

euRefVotePost

euRefVotePost if postalTurnout==1

SINGLE CHOICE

W8

Which way did you vote?

- ° O Remain in the EU
- ¹ O Leave the EU
- o Don't know

9

euSqueeze

euSqueeze if euRefVote == 9999

SINGLE CHOICE

W7

W8

Are you leaning more towards one side or another in the EU Referendum?

- o Will not vote
- o Yes-Leave
- ² o Yes-Remain
- 99 O No-not decided

euRefInterest

euRefInterest SINGLE W7W8

How interested are you in the EU referendum that will be held on June 23rd?

- O Very interested
- 3 O Somewhat interested
- ² O Not very interested
- ¹ O Not at all interested
- 99 O Don't know

euRefFinal

euRefFinal		W 8 W
	SINGLE	W7 9
[If the UK votes to leave the EU, do you think referendum?	the decision will be final or might ther	e be a second

- ¹ O The decision will be final
- ² O There might be a second referendum
- 99 99 O Don't know

MIIEU

MIIEU		W	
		8	
		W	
		1	
	SINGLE	W7 5	
What matters most to you when deciding how to vote	e in the EU referendum?	?	
If there was another EU referendum, what would man (W15)	tter most to you when d	leciding how to vote?	

- ¹ O Please write in
- 99 O Don't know

euMIISmall Coded variable W7W8

15 category coding of open-ended MIIEU responses

4	- 1			
7	\sim	\mathbf{m}	へいつも	ากก
1	0 1	lmmi	ומוצו	ши
_	- '		· o · ∽ ·	

- 2 o Economy
- 3 o Foreign policy
- 4 o British/English identity
- 5 o Protection of rights
- 6 O Sovereignty/EU bureaucracy
- 7 O Cosmopolitanism
- 8 Campaign/outcome fairness
- 9 O Social identity/partisanship
- 10 ° EU integration/stability
- 11 ° Family
- 12 ° EU spending/regulations/cost
- 13 Other stability or uncertainty
- 97 On content to reason
- 98 Other

EUMIICategory Coded variable W7W8

54 category coding of open-ended MIIEU responses

2	British	identity
_	DITUSIT	identity

- 3 British influence in the world
- 4 bureaucracy
- 5 debt
- 6 democratic deficit
- 7 don't know
- 8 economic stability
- 9 economy general
- 10 economy personal
- 11 emotional
- 12 English identity
- 13 environment
- 14 equality
- 15 EU accountability
- 16 EU identity/cosmopolitan
- 17 EU spending
- 18 EU spending-neg
- 19 EU spending-pos

	20	EU stability
:	21	family
	22	fiscal
	23	fishing
:	24	freedom of movement
	25	further integration
	27	general concerns
:	28	human rights
	29	immigration
	30	influence over EU
:	31	international cooperation
:	32	judicial
:	33	living standards
	34	NHS
	35	other
	36	partisan-neg
:	37	partisan-pos
:	38	peace
:	39	red tape
	40	refugees

41	scotland
42	security
43	social cohesion
44	social identity
45	sovereignty
46	trade
47	truth
48	turkey
49	uncertainty
50	unemployment
51	worker rights
54	election/campaign fairness
55	respecting result
56	EU reform
57	british greatness
58	stability in general

SecondRef

dealVnodeal W 1

SINGLE W15 6

If there were a referendum where the options were the government's withdrawal deal or to leave the EU without a deal, which would you vote for? W15

If there was a referendum where the options were the government's withdrawal deal or to leave the EU without a deal, what would you vote for? W16

- ¹ O The government's withdrawal deal
- ² O Leave without a deal
- ³ O I would not vote
- 99 O Don't know

dealVremain W16W SINGLE W15 17W18

If there were a referendum where the options were the government's withdrawal deal or remaining in the EU, which would you vote for? W15W17

If there was a referendum where the options were the government's withdrawal deal or remain in the EU, what would you vote for? W16

- ¹ O The government's withdrawal deal
- ² O Remain in the EU
- ³ O I would not vote
- 99 O Don't know

remainVnodeal SINGLE W15 W16W17

If there were a referendum where the options were to leave the EU without a deal or remaining in the EU, which would you vote for? W15W17

If there was a referendum where the options were to leave the EU without a deal or remain in the EU, what would you vote for? W16

- ¹ O Leave without a deal
- ² O Remain in the EU
- ³ O I would not vote
- 99 O Don't know

partyIdEU

[partyldEU if (partyld1 in [1,2,3,4,5,6,7,8,9] or partyldSqueeze1 in [1,2,3,4,5,6,7,8,9])]{

SINGLE W7 W8

Do you think that other people who are close to \$partyPlural mainly want to remain in the EU or leave the EU?

- ¹ O Mainly leave
- ² O Mainly remain
- Fairly evenly split
- 99 O Don't know

[partyldEUretro if (partyld1 in [1,2,3,4,5,6,7,8,9] or partyldSqueeze1 in [1,2,3,4,5,6,7,8,9])]

SINGLE

W9

How do you think that other people who are close to \$partyPlural voted in the referendum?

- ¹ O Mainly leave
- ² O Mainly remain
- Fairly evenly split
- 99 O Don't know

euRefExpectation

euRefExpectation SCALE W7 W8 How likely do you think it is that the UK will vote to leave the EU?

- ° O UK will definitely vote to remain in the EU
- ¹⁰ O UK will definitely vote to leave the EU
- 99 O Don't know

Ethnocentrism

ethnoGrid

ethnoGrid W9
W1
DYNAMIC GRID W7 0

How much do you agree or disagree with the following statements?

roworder randomize

ROWS

ethno1 Britain has a lot to learn from other countries in running its affairs

ethno2 I would rather be a citizen of Britain than of any other country in

the world

ethno3 There are some things about Britain today that make me ashamed

to be British

ethno4 People in Britain are too ready to criticise their country

ethno5 The world would be a better place if people from other countries

were more like the British

ethno6 I am often less proud of Britain than I would like to be

COLUMNS

- O Strongly disagree
- ² o Disagree
- ³ O Neither agree nor disagree
- ⁴ o Agree
- 5 O Strongly agree
- 99 O Don't know

Change preferences

prefChangeGrid

pref	Cha	ng	eG	rid
PICI	9116	פייי		

DYNAMIC GRID

W7 W10W11W25

How much do you agree or disagree with the following statements?

roworder

randomize

ROWS

radical

We need to fundamentally change the way society works in Britain

harkBack

Things in Britain were better in the past

COLUMNS

- o Strongly disagree
- o Disagree
- ³ O Neither agree nor disagree
- ⁴ o Agree
- ⁵ O Strongly agree
- 99 O Don't know

Referendum leader likes

euLeaderLike

euLeaderLike

DYNAMIC GRID

W7W8W9W11W13 W15W19

How much do you like or dislike each of the following political figures?

How much do you like or dislike each of the following political figures? *If you haven't heard of the politician choose don't know*

roworder randomize

ROWS

likeJohnson Boris Johnson W7W8W9W13W14W15W17W18W19

LikeGove Michael Gove (in partyleaderlike grid in W9) W7W8W9W14

LikeOsborne George Osborne W7W8W9

LikeAlanJohnson Alan Johnson W7W8

likeMogg Jacob Rees-Mogg W14W15

likeHunt Jeremy Hunt W14

likeJavid Sajid Javid W14

likeUmunna Chuka Umunna W15

likeBerger Luciana Berger W15

likeSoubry Anna Soubry W15

likeStarmer W19

likeLongBailey Rebecca Long-Bailey W19

likeRayner Angela Rayner W19

likePhillips Jess Phillips W19

likeDavey Ed Davey W19

likeMoran Layla Moran W19

COLUMNS

- O O Strongly dislike
 O 1
- ² o 2
- ³ 0 3
- 4 0 4
- ⁵ 0 5
- ⁶ 0 6
- ⁷ 0 7
- 8 0 8
- 9 0 0
- ¹⁰ o 10 Strongly like
- 99 O Don't know

Best Prime Minister

bestPm

bestPM W7W8W10W11W12W17W SINGLE 18
Who would make the best Prime Minister?

- O David Cameron W7W8 / Theresa May W10W11W12 /Boris Johnson W17W18
- ² O Jeremy Corbyn
- ³ o Neither
- 99 O Don't know

Police and Crime Commissioner elections

crimeLocal

crimeLocal SINGLE W7

Do you think that the level of crime **in your local area** is getting higher, getting lower or staying about the same?

- O Getting a lot lower
- ² O Getting a little lower
- Staying about the same
- ^⁴ Getting a little higher
- ⁵ Getting a lot higher
- 99 O Don't know

pccTurnout

pccTurnout SINGLE CHOICE W8W21

There were also Police and Crime Commissioner elections in your area. Did you vote in these elections?

- o Yes, voted
- o No, did not vote
- 99 O Don't know

pccVote if gor!= 7 & gor!=11

GRID W7 W8W21

Elections for Police and Crime Commissioners are also taking place on May 5th. If you do vote in the *PCC elections*, which candidate for Police and Crime Commissioner will you vote for as your first and second choices?

Which candidate for Police and Crime Commissioner did you vote for as first and second choices? W21

ROWS

pccVote1 First choice

pccVote2 Second choice

COLUMNS

- o Will not vote
- O Did not state a preference W21
- o The Conservative candidate
- ² o The Labour candidate
- ³ O The Liberal Democrat candidate
- The Plaid Cymru candidate if country==3
- ⁶ O The UKIP candidate
- ⁷ o The Green candidate
- ¹² O The Reform UK candidate W21
- ⁹ O Any other candidate
- o Will not state a choice
- 99 O Don't know

Local elections

localTurnout

localTurnout if localElection==1

SINGLE

W7

How likely is it that you will vote in the local elections on May 5th?

- o Very likely that I will vote
- 4 O Fairly likely
- Neither likely nor unlikely
- 2 O Fairly unlikely
- O Very unlikely that I will vote
- 9999 O Don't know

W21 - localElection=2

```
if profile_oslaua in [34, 35, 36, 37, 38, 39, 40, 41, 42, 43, 44, 45, 46, 47, 48, 49, 50, 51, 52, 53, 54, 55, 56, 57, 58, 59, 60, 61, 62, 63, 64, 65, 66, 67, 68, 69, 70, 71, 72, 73, 74, 75, 76, 77, 78, 79, 80, 81, 82, 83, 85, 88, 94, 96, 97, 98, 99, 100, 101, 102, 106, 107, 108, 112, 113, 117, 118, 119, 120, 121, 123, 124, 125, 180, 181, 182, 183, 184, 185, 186, 187, 188, 195, 196, 197, 198, 199, 200, 201, 202, 203, 204, 205, 207, 208, 209, 210, 217, 218, 219, 220, 221, 222, 223, 224, 225, 226, 227, 228, 229, 230, 231, 232, 233, 234, 235, 236, 237, 238, 239, 240, 241, 242, 243, 244, 245, 246, 247, 248, 249, 250, 251, 252, 253, 254, 255, 256, 257, 258, 259, 260, 261, 262, 263, 264, 265, 266, 267, 268, 269, 270, 271, 272, 273, 274, 275, 276, 277, 278, 279, 280, 281, 282, 283, 284, 285, 286, 287, 288, 289, 290, 291, 293, 294, 299, 300, 301, 302, 303, 304, 305, 306, 307, 308, 309, 310, 311, 312, 320, 321, 322, 323, 324, 325, 326, 327, 328, 329, 330, 331, 337, 338, 339, 340, 341, 342, 343, 344, 345, 346, 446, 347, 348, 349, 350, 351, 447, 352, 353, 354, 355, 356, 357, 358, 359, 360, 361, 362, 363, 364, 365, 366, 367, 368, 369, 370, 371, 372, 373, 374, 375, 376, 377, 378, 379, 380]:
```

```
localElection = 1
```

localTurnoutRetro if localElection==1 and country in [1,4]

SINGLE W21

Many areas of England held local and/or Mayoral elections on May 6th. Did you vote in your local election?

- No, I did not vote 0
- 0 Yes, I voted
- 0 There wasn't a local election in my area
- Don't know 9999

localElectionVote if localTurnoutRetro==1

SINGLE

W21

Which party did you vote for in the local elections?

- o Conservative
- o Labour
- Liberal Democrat
- Scottish National Party (SNP) if country==2
- o Plaid Cymru if country==3
- United Kingdom Independence Party (UKIP)
- o Green Party
- Other (please specify)
- o Reform UK
- Don't know

[localVote if localElection==1 and localTurnout!=111]

SINGLE

W7

And if you do vote in the *local elections*, which party will you vote for?

- o I will not vote
- ¹ Conservative
- o Labour
- ³ O Liberal Democrat
- O United Kingdom Independence Party (UKIP)
- o Green Party
- ⁹ Other (please specify)
- 99999 o Don't know

Devolved elections

welshTurnout

welshTurnout if country == 3

SINGLE

W7W8W21

How likely is it that you will vote in the Welsh Assembly elections on May 5th?

- 5 O Very likely that I will vote
- 4 O Fairly likely
- 3 O Neither likely nor unlikely
- 2 O Fairly unlikely
- o Very unlikely that I will vote
- 9999 O Don't know

welshTurnout if country == 3

SINGLE W21

Many people have told us that they didn't manage to vote in the election for the Senedd (Welsh Parliament). How about you, did you manage to vote in the election?

- ı o Yes, voted
- O No, did note vote
- 9999 O Don't know

scotTurnout

scotTurnout if country == 2

SINGLE

W7W8

How likely is it that you will vote in the Scottish Parliament elections on May 5th?

- 5 O Very likely that I will vote
- 4 O Fairly likely
- Neither likely nor unlikely
- 2 O Fairly unlikely
- O Very unlikely that I will vote
- 9999 O Don't know

.

scotTurnout if country == 2

SINGLE W21

Talking to people about the election to the Scottish Parliament on 6th May, we have found that a lot of people *didn't* manage to vote. How about you, did you manage to vote in the Scottish Parliament election?

- Yes, voted
- o No, did note vote
- 9999 O Don't know

IondonTurnout

londonTurnout SINGLE W7W8

How likely is it that you will vote in the London Mayoral and Assembly elections on May 5th?

- 5 O Very likely that I will vote
- 4 O Fairly likely
- 3 O Neither likely nor unlikely
- 2 O Fairly unlikely
- o Very unlikely that I will vote
- 9999 O Don't know

IondonTurnout

SINGLE

W21

Talking to people about the London elections on the 6th May, we have found that a lot of people *didn't* manage to vote. Did you vote in the London elections?

- o Yes, voted
- 2 O No, did not vote
- 3 O I don't live in London
- 9999 O Don't know

londonMayorVote

RANK

W7W8W21

If you do vote, which candidates will you choose for your first and second preference in the London Mayoral Election?: (W7)

If you do vote, which candidates will you choose for your first and second preference in the London Mayoral Election?: (W8)

Which candidates did you choose for your first and second preference in the London Mayoral Election? (W21)

ROWS

IondonFirst W7 First choice

IondonSecond W7 Second choice

IondonFirstPost W8 First choice

IondonSecondPost W8 Second choice

IondonFirstChoice W21 First choice

londonSecondChoice W21 Second choice

COLUMNS

- ¹ o Zac Goldsmith (Conservative) W7W8
- o Shaun Bailey (Conservative) W21
- o Sadiq Khan (Labour) W7W8W21
- O Caroline Pidgeon (Liberal Democrat)
 W7W8
- ³ O Luisa Porritt (Liberal Democrat) W21
- o Peter Whittle (UKIP) W7W8
- ⁷ O Sian Berry (Green Party) W7W8W21
- 8 O George Galloway (Respect) W7W8
- O Any other candidate W7W8
- ⁹ O Other W21
- o Will not vote W7W8
- o Will not choose a candidate W7W8
- 9999 o Don't know W7W8

I on don Assembly Constituency

[londonAssemblyConstituency]

SINGLE W7W8W21

In the London Assembly Election you will receive two ballots papers: a constituency member ballot and an assembly-wide ballot. If you do vote, which party's candidate will you vote for to be your Assembly *constituency* Member? W7W8

In the London Assembly Election you received two ballots papers: a constituency member ballot and an assembly-wide ballot. Which party's candidate did you vote for to be your Assembly *constituency* Member? W21

0	0	I will not vote W7W8
0	0	Did not state a preference W21
1	0	The Conservative candidate
2	0	The Labour candidate
3	0	The Liberal Democrat candidate
6	0	The UKIP candidate W7W8
7	0	The Green candidate
9	0	Any other candidate
9999	0	Don't know

I on don Assembly Wide

[londonAssemblyWide]

SINGLE

W7W8W21

And which party or independent candidate will you vote for to be your *Assembly-wide* member? W7W8

And which party's candidate did you vote for to be your Assembly-wide member? W21

0 O I will not vot	e W7W8
---------------------------	--------

- **0** O Did not state a preference W21
- **1** O Conservative
- 2 o Labour
- **3** O Liberal Democrat
- 6 o UKIP W7W8
- **7** o Green
- **12** o Reform UK
- 9 O Any other party or candidate
- **9999** o Don't know

Immigration

immigGrid

immigGrid

W8W9W10W11W12W13W14W15W16W W7 17W20W21W22W23W25

Some people think that the UK should allow *many more* immigrants to come to the UK to live and others think that the UK should allow *many fewer* immigrants. Where would you place yourself and the parties on this scale?

GRID

ROWS

immigself Yourself

immigCon Conservative

immigLab Labour

immigLD Liberal Democrats

immigSNP SNP (if country==2)
immigPC Plaid (if country==3)

immigUKIP UKIP (not W20 onwards)

immigGreen Greens

immigTIG The Independent Group

W15W16

immigBrexit The Brexit Party/Reform UK

W15W16W17W20W21W22W

23W25

COLUMNS

 °
 O
 O Many fewer

 1
 O
 1

 2
 O
 2

 3
 O
 3

 4
 O
 4

 5
 O
 5

 6
 O
 6

 7
 O
 7

 8
 O
 8

 9
 O
 10 Many more

 99
 Don't know

Types of immigrants

immigTypes

immigTypes			W8W13W20W
0 /I ² - 2	GRID	\//7	25

Do you think that Britain should allow more or fewer of the following kinds of people to come and live in Britain?

As	ylun	nMore	Asylum Seekers
euMore		re e	Workers from other EU countries
no	neu	More	Workers from outside the EU
stı	uder	itsMore	Foreign students
faı	milie	esMore	Families of people who already live here
COLU	JMN	NS	
0		0 Many fewer	
1	0	1	
2	0	2	
3	0	3	
4	0	4	
5	0	5	
6	0	6	
7	0	7	
8	0	8	
9	0	9	
10	0	10 Many more	
99 99	0	Don't know	

ROWS

EU attitudes

betterDealEU

betterDealEU SINGLE W7 W8

[betterDealEU]{single} If Britain chooses to remain in the EU, do you think Britain will have a better or worse deal as a result of recent government negotiations over Britain's relationship with the EU?

- O I don't know what was negotiated
- o Much worse
- ² o Worse
- o Slightly worse
- ⁴ O About the same
- o Slightly better

 o
- 6 o Better
- ⁷ O Much better
- 99 O No-no decided

child Benefits Repatriate

childBenefitsRepatriate

SINGLE

W7 W8

[childBenefitsRepatriate] Should EU citizens who work in Britain be allowed to claim child-benefits for their children who live elsewhere?

- ¹ O Yes, the same amount as UK citizens
- Yes, but pegged to the cost of living where their children live
- No, not at any level
- 99 O Don't know

benefits To Migrants

benefitsToMigrants

SINGLE

W7

W8

[benefitsToMigrants] Thinking of people coming to live in Great Britain, when do you think they should obtain the same rights to social benefits and services as citizens already living here?

- O Immediately on arrival
- After living in Great Britain for a year, whether or not they have worked
- After they have worked and paid taxes for at least four years
- Only after they become a British citizen
- o They should never get the same rights
- 99 O Don't know

ukCooperatePref

ukCooperatePre f

W8W10W1

W7 5

DYNAMIC GRID

Is this good or bad for Britain:

roworder randomize

ROWS

ukCoopTrade Free trade with Europe

ukCoopWorkers Europe-wide rules for worker protection W7W8W15

ukCoopCAP A Common European Agricultural Policy (farming subsidies)

W7W8W10

ukCoopMovement Allowing the free movement of workers within Europe W7W8W15

ukCoopEuro Joining a single European currency I am often less proud of Britain

than I would like to be W7W8

- o Good for Britain
- Neither good nor bad for Britain
- ³ O Bad for Britain
- 99 O Don't know

effectsEU1

W7W8W10W11W13W14W15W

16

DYNAMIC GRID

Do you think the following would be higher, lower or about the same if the UK leaves the European Union?

Do you think the following will be higher, lower or about the same after the UK leaves the European Union? W15W16W17

roworder

randomize

ROWS

effectsEUUnemployment

Unemployment

effectsEUTrade

International trade

effectsEUImmigration

Immigration to the UK

effectsEUTerror

The risk of terrorism

euLeaveVoice

Britain's influence in the world

- ¹ O Much lower
- ² o Lower
- ³ O About the same
- ⁴ o Higher
- ⁵ Much higher
- 99 O Don't know

effectsEU2

W8W10W11W13W14W15W16W

W7

17

Do you think the following would be better, worse or about the same if the UK leaves the European Union?

Do you think the following will be better, worse or about the same after the UK leaves the European Union? W15W16W17

roworder

randomize

DYNAMIC GRID

ROWS

effectsEUWorkers Working conditions for British workers

effectsEUEcon The general economic situation in the UK

effectsEUFinance My personal financial situation

effectsEUNHS The NHS

effectsEUEconScot if country==2 The general economic situation in Scotland

W11W13W15W16W17

effectsEUEconWales if country==3 The general economic situation in Wales

W11W13W15W16W17

- ¹ O Much worse
- ² o Worse
- ³ O About the same
- ⁴ o Better
- o Much better
- 99 O Don't know

effectsEU3

W8W10W11W13W14W15W16W

W7 17

DYNAMIC GRID

If the UK *leaves* the European Union, how much more likely is it that...

As a result of the UK *leaving* the European Union, how much more likely is it that... W15W16W17

roworder

randomize

ROWS

euLeaveBigBusiness Big companies would leave the UK

euLeaveScotIndep Scotland would leave the UK

UKsovereigntyPost The UK parliament will have more power

COLUMNS

¹ O Much less likely

² O Less likely

O About as likely

⁴ o More likely

Much more likely

DYNAMIC GRID

W21W22W23

Do you think the following would be better, worse or about the same *if Britain had remained in the European Union*?

roworder

randomize

ROWS

effectsRemainTrade International trade (W21)

effectsRemainEcon The general economic situation in the UK (W21W22W23)

effectsRemainFinance My personal financial situation (W21W22W23)

effectsRemainVaccine Vaccine distribution in the UK (W21)

- o Much worse
- ² o Worse
- ³ O About the same
- ⁴ o Better
- ^⁵ o Much better
- 99 O Don't know

		u think the following wou ean Union*?	Ild be higher or lower or about the same *if Britain had remained in the
row	orde	r randomiz	ze
ROV	VS		
ef	fects	RemainCovidDeaths	COVID-19 deaths in the UK
	UMN		
1	0	Much lower	
2	0	Lower	
3	0	About the same	
4	0	Higher	
5	0	Much higher	

W21

effectsEU3

99 O Don't know

DYNAMIC GRID

dealGoodBad W15W16W17

Do you think the deal the British government negotiated with the EU is good or bad for Britain?

COLUMNS

- ¹ O Very bad
- ² o Bad
- ³ O Neither good nor bad
- 4 O Good
- ⁵ o Very good
- 99 O Don't know

leaveHandle W15W16

How well do you think the process of leaving the EU is going?

- ¹ O Very badly
- ² o Badly
- ³ o Neither well nor badly
- 4 o Well
- ⁵ o Very well
- 99 O Don't know

leaveResponsibl

W15W16

Who do you think is responsible for the process of leaving the EU going $\ensuremath{\$}$ leaving rating text? *Tick all that apply*

1	0	leaveResponsible_1	Theresa May
2	0	leaveResponsible_2	Conservative party MPs
3	0	leaveResponsible_3	Jeremy Corbyn
4	0	leaveResponsible_4	Labour party MPs
5	0	leaveResponsible_5	The Democratic Unionist Party (DUP)
6	0	leaveResponsible_6	The European Union (EU)
7	0	leaveResponsible_7	Parliament as a whole
8	0	leaveResponsible_8	Other
11 1	0	leaveResponsible_111	None of these
99 99	0		Don't know

			_					
no	П	ea	ΠЪ	100	1		~	
	u	еа	112	460	7	u	u	

GRID

W15W16W 19

Would leaving the EU **without agreeing a deal** be good or bad for Britain?

shortTermNoDeal Over the next six

months

longTermNoDeal Over the next 10 years

- ° o 0- Extremely bad
- ¹ 0 1
- ² 0 2
- ³ 0 3
- 4 0 4
- ⁵ o 5
- ⁶ 0 6
- ⁷ o 7
- 8 0 8
- 9 0 9
- ¹⁰ O 10 Extremely good
- 99 99 O Don't know

mpBrexitView

SINGLE

W11W12W15 W16W17W18

Thinking about your local MP, do you think they support or oppose Brexit?

COLUMNS

- ¹ O Strongly oppose
- ² o Oppose
- Neither support nor oppose
- ⁴ Support
- ⁵ Strongly support
- 99 O Don't know

delayOrNoDeal

SINGLE

W15

As you may be aware, the government has had difficulty getting its Brexit deal through parliament. What do you think the government should do if these are the available options?

- ¹ O Leave with no deal
- O Delay Brexit until parliament can agree a deal
- 99 O Don't know

$certainty {\sf EUEffect}$

certaintyEUEffec +

DYNAMIC GRID W7 W8

How sure are you about what would happen to the UK if it left the EU or if it remained in the EU?

roworder randomize

ROWS

certaintyUKLeave If the UK **leaves** the EU

certaintyUKRemain If the UK **remains** in the EU

COLUMNS

¹ O Very unsure

² O Quite unsure

³ O Quite sure

⁴ o Very sure

groupsSupportEU

groupsSupportE

DYNAMIC GRID

W7 W8

Which side in the referendum do you think these groups support?

roworder randomize

ROWS

businessSupport Business and industry

tuSupport Trade unions

labSupport Labour MPs

conSupport Conservative MPs

ldSupport Liberal Democrat MPs

snpSupport Show if country==2 SNP MPs

plaidSupport Show if country==3 Plaid Cymru MPs

parliamentSupport Parliament as a whole

cabinetSupport The Cabinet

- ¹ O Mainly remain
- ² O Fairly evenly divided
- ³ O Mainly leave
- 99 O Don't know

fairShare

fairShare

DYNAMIC GRID

W7 W8

Would you say that each of these countries gets more or less than its fair share of EU spending?

roworder randomize

ROWS

franceFairShare France

britainFairShare Britain

germanyFairShare Germany

COLUMNS

¹ O Much *less* than its fair share

² O A little *less* than its fair share

³ O About its fair share

⁴ O A little *more* than its fair share

⁵ ○ Much *more* than its fair share

euRetro

euRetro DYNAMIC GRID W7 W8

How much do you agree or disagree that the EU has...

roworder randomize

ROWS

euPreventWar Helped to prevent war in Europe

euUKRich Made Britain more prosperous

euCloser Brought people from different EU countries closer together

UKsovereignty Undermined the powers of the UK Parliament

euRedTape Created more red tape for business euMemberJoin Allowed too many countries to join.

- O Strongly disagree
- ² o Disagree
- Neither agree nor disagree
- ⁴ O Agree
- ⁵ Strongly agree
- 99 O Don't know

turkey SCALE W7 W8

Would the EU be better or worse if it allowed Turkey to join as a member state?

- ⁵ O Much better
- ⁴ o Better
- ³ O About the same
- ² o Worse
- ¹ o Much worse
- 99 O Don't know

euAgreeDisagree

euAgreeDisagre

DYNAMIC GRID W7 W8

How much do you agree or disagree with the following statements?

roworder randomize

ROWS

euParlOverRide The British Parliament should be able to override all EU laws

euLawsLevel Some laws are better made at the European level

echr European courts should be able to make decisions about human

rights cases in Britain W15

cancelBrexit Parliament should cancel Brexit without a second referendum

W15W16W17

- O Strongly disagree
- ² o Disagree
- ³ O Neither agree nor disagree
- ⁴ o Agree
- 5 O Strongly agree
- 99 O Don't know

likelyBrexit		
•	SINGLE	W19

How likely do you think it is it that Brexit will happen within the next 12 months?

COLUMNS

- ¹ O Very unlikely
- ² o Fairly unlikely
- ³ O Neither likely nor unlikely
- ^⁴ o Fairly likely
- 5 o Very likely
- 99 O Don't know

social Identity Global

socialIdentityGlobal

W8W9W10W

GRID W7 15W19

How much do you have in common with the following groups (apart from what they think about Europe)?

ROWS

socialidentityGlobalLeave People who want to leave the EU

socialidentityGlobalRemain People who want to remain in the EU

COLUMNS

0	0	0	No	thing	in	common
---	---	---	----	-------	----	--------

¹ 0 1

² 0 2

³ 0 3

4 0 4

⁵ o 5

6 0 6

⁷ o 7

8 0 8

⁹ o 9

 10 O 10 A great deal in common

unicornGrid if getsNewPlayground==1 or country==2

DYNGRID

W15

Do you think it is possible that the EU would agree to a withdrawal deal that...

ROWS

possibleTradeNI Allows Britain to make its own trade deals with other countries

AND keeps an open border between Northern Ireland and the rest

of the UK

possibleImmigNI Allows Britain to control immigration from EU countries AND keeps

an open border between Northern Ireland and the rest of the UK

possibleMarketsImmig Maintains Britain's free access to EU markets AND allows Britain to

control immigration from EU countries

possibleMarketsTrade Maintains Britain's level of access to EU markets AND allows Britain

to make its own trade deals with other countries

possibleImmigTrade Allows Britain to control immigration from EU countries AND allows

Britain to make its own trade deals with other countries

possibleMarketsNI Maintains Britain's free access to EU markets AND keeps an open

border between Northern Ireland and the rest of the UK

COLUMNS

O Not Possible

¹ o Possible

noDealResults if getsNewPlayground==1 or		W
country==2		1
	MULTIPLE	5

If Britain leaves the EU **without** a deal, which of these do you think would happen? *Tick all that apply*

ROWS

noDealResults_1	British firms would keep their access to EU markets
no Deal Results_2	The border between Northern Ireland and the rest of the UK would remain open
noDealResults_3	The border between Northern Ireland and Ireland would remain open
noDealResults_4	Britain would be able to make its own trade deals with other countries
noDealResults_5	Britain would still have to follow rules and regulations set by the EU
noDealResults_6	Britain would be able to control EU immigration
noDealResults_111	None of these

- ¹ o Yes
- ² o No
- 99 O Don't know

module freespeech order=randomize if	
getsNewPlayground==1 and country in [1,3]}	
	DYNGRID

Consider a person who believe that whites are racially superior to all other races. Do you think such a person should be allowed to . .

ROWS

freeSpeechRacistSpeech Make a speech in your community

freeSpeechRacistElection stand as a candidate in elections

freeSpeechRacistTV give interviews on television to put their

case

freeSpeechRacistTeach teach 15 year olds in schools

COLUMNS

o Definitely Not

² o Probably Not

³ O Probably

⁴ o Definitely

nonDemocraticFreeSpeech		W
		1
	DYNGRID	5

Consider a person who advocates doing away with elections and letting the military run the country. Do you think such a person people should be allowed to . .

ROWS

freeSpeechMilitarySpeech Make a speech in your community

freeSpeechMilitaryElection stand as a candidate in elections

freeSpeechMilitaryTV give interviews on television to put their

case

freeSpeechMilitaryTeach teach 15 year olds in schools

COLUMNS

¹ O Definitely Not

² o Probably Not

³ O Probably

^⁴ o Definitely

islamistFreeSpeech DYNGRID W15

Consider a Muslim clergyman who preaches hatred of the West. Do you think such a person should be allowed to . .

ROWS

freeSpeechIslamistSpeech Make a speech in your community

freeSpeechIslamistElection stand as a candidate in elections

freeSpeechIslamistTV give interviews on television to put their

case

freeSpeechIslamistTeach teach 15 year olds in schools

COLUMNS

o Definitely Not

² O Probably Not

³ O Probably

⁴ O Definitely

euScepticism

euScepticism SINGLE W7

What do you think Britain's long-term policy towards EU membership should be?

- ¹ O To leave the European Union
- ² O To stay in the EU and try to reduce the EU's powers
- ³ O To leave things as they are
- To stay in the EU and try to increase the EU's powers
- To work for the formation of a single European government
- 99 O Don't know

euAgreeDisagree2

euAgreeDisagree

DYNAMIC GRID

W8W15W16 W7 W25

How much do you agree or disagree with the following statements?

roworder

randomize

ROWS

normEU

Most people I know will vote to remain in the European Union W15

willOfPeople

Britain should leave the EU because that is what people voted for

W15W16

euUndermineIdentity

Being a member of the European Union undermines Britain's

distinctive identity

britishPride

I feel proud to be British W15W16W17W25

- O Strongly disagree
- ² o Disagree
- ³ O Neither agree nor disagree
- ⁴ o Agree
- o Strongly agree
- 99 O Don't know

EU referendum campaign

EUContactRemain

[EUContactRemain if partyContact2new.has_any([1,2,3,4,5,6,7,9])]{multip le}

MULTIPLE CHOICE

W7

And which (if any) of those parties contacted you to convince you to *remain* in the European Union? *Please tick all that apply.*

EUContactRemainCon	Conservative	
EUContactRemainLab	Labour	
EUContactRemainLD	Liberal Democrat	
EUContactRemainSNP	Scottish National Party (SNP)	2
EUContactRemainPC	Plaid Cymru	
EUContactRemainUKI P	United Kingdom Independence Party (UKIP) Green party	
EUContactRemainGre en	Green party	
EUContactRemainOth	Someone for another party (open [othContact])	
EUContactRemainNon e	None of these parties contacted me about remaining in the EU	
EUContactRemainDK	Don't know	

EUContactLeave

EUContactLeave if partyContact2new.has_any([1,2,3,4,5,6,7,9])]{multip le} }

MULTIPLE CHOICE

W7W8

And which (if any) of those parties contacted you to try to convince you to *leave* the European Union? *Please tick all that apply.*

EUContactLeaveCon	Conservative	
EUContactLeaveLab	Labour	
EUContactLeaveLD	Liberal Democrat	
EUContactLeaveSNP	Scottish National Party (SNP)	2
EUContactLeavePC	Plaid Cymru	
EUContactLeaveUKIP	United Kingdom Independence Party (UKIP)	
EUContactLeaveGRN	Green party	
EUContactLeaveOtherPar ty	Someone for another party (open [othContact])	
EUContactLeaveNone	None of these parties contacted me about remaining in the EU	
EUContactLeaveDK	Don't know	

leaveTone

Do you think that the **leave** campaign has focused more on fear or hope?

COLUMNS

- ¹ o 1 Fear
- 2 0 2
- ³ 0 3
- 4 0 4
- ^⁵ o 5 Hope
- 99 O Don't know

remainTone

remainTone GRID W7 W8

Do you think that the **remain** campaign has focused more on fear or hope?

- ¹ o 1 Fear
- ² 0 2
- ³ 0 3
- 4 0 4
- ⁵ o 5 Hope
- 99 O Don't know

happyEULeave

happyEULeave W10W11W13W14W

SCALE W9 17

How happy or how disappointed are you that the UK voted to leave the EU?

How happy or sad would you be if the United Kingdom left the EU? W17

Max 10 - Extremely happy

Min 0 – Extremely disappointed / sad (W17)

dk 9999

csplEURef

expectGoodConductEURef W7W10W11W

SCALE 15

How fairly do you expect the EU referendum to be conducted?

If there was another EU referendum, how fairly do you expect it would be conducted? W15

Max 5 - Conducted unfairly
Min 1 - Conducted fairly

dk 9999

csplEURef

goodConductEURef

SCALE

W9

How fairly do you think the EU referendum was conducted?

5 - Conducted unfairly Max 1 – Conducted fairly Min

dk 9999

travelEU

SINGLE CHOICE

W9

Have you travelled to another European country during the previous 12 months?

- o Yes
- o No
- Don't know

partyLeaderLike

partyLeaderLike

GRID

How much do you like or dislike each of the following party leaders?

roworder randomize

ROWS

likeJarvis Dan Jarvis W9

likeWatson Tom Watson W9

likeMcDonnell John McDonnell W9

likeDavis David Davis W13

likeRudd Amber Rudd W13W14

- ° o 0- Strongly dislike
- ¹ 0 1
- ² 0 2
- ³ 0 3
- 4 O 4
- 5 0 5
- ⁶ 0 6
- ⁷ o 7
- 8 0 8
- 9 0 0
- ¹⁰ O 10 Strongly like
- 99 O Don't know

partyLeaderLike

leaderLikeScot if country==2

GRID

And how much do you like or dislike each of the following party leaders?

roworder	randomize		
ROWS			
likeDavidson		Ruth Davidson	W14
likeLeonard		Richard Leonard	W14
likeHarvie		Patrick Harvie	W14 W23
likeSlater		Lorna Slater	W23
likeRennie		Willie Rennie	W14

COLUMNS

- ° o 0- Strongly dislike
- ¹ o 1
- ² o 2
- ³ 0 3
- 4 0 4
- 5 0 5
- 6 0 0
- ⁷ o 7
- ⁸ 0 8
- ⁹ o 9
- ¹⁰ o 10 Strongly like
- 99 O Don't know

negotiationSpecifics

negotiationSpecifics

W10W11W13W14W

MULTIPLE

W9 15

When Britain negotiates leaving terms with the EU, what will it take for the UK government to get unrestricted access to EU markets for British business? *Tick all that apply*

Options

negotiationSpecifics_1 It will require us to continue paying money to the EU

negotiationSpecifics_2 It will require accepting free movement of labour with

EU countries

negotiationSpecifics_3 It will require accepting EU regulations about the

negotiationSpecifics_3 single market

Responses

0 o No

1 o Yes

99 O Don't know

passports

			<u> </u>	
		oorts u hold a current passp	MULTIPLE rt? please tick all that apply	W9
Opti	ons			
ра	sspo	rtUK	Yes, a UK passport	
ра	sspc	ortOther	Yes, a passport from another county	
passportExpired		rtExpired	No, I do not have a current passport but one in the past	I have had
passportNever			No, I have never had a passport	
Resp	ons	es		
0	0	No		
1	0	Yes		
99 99	0	Don't know		

blameLeave

blameLeave Show if euRefVote==0

MULTIPLE CHOICE

N9

Which of the following people and parties (if any) do you think are to blame for Britain voting to leave the EU? *Tick all that apply*

blameLeave_1	David Cameron
blameLeave_2	The Conservatives
blameLeave_3	Jeremy Corbyn
blameLeave_4	Labour
blameLeave_5	Nigel Farage

blameLeave_6	UKIP	
blameLeave_7	The SNP	
blameLeave_8	Boris Johnson	
blameLeave_12	None of these	Exclude other punches
	Don't know	Exclude other punches

creditLeave

creditLeave Show if euRefVote==1

MULTIPLE CHOICE

W9

Which of the following people and parties (if any) do you think deserve credit for Britain voting to leave the EU? *Tick all that apply*

creditLeave_1	David Cameron	
creditLeave_2	The Conservatives	
creditLeave_3	Jeremy Corbyn	
creditLeave_4	Labour	
creditLeave_5	Nigel Farage	
creditLeave_6	UKIP	
creditLeave_7	The SNP	
creditLeave_8	Boris Johnson	
creditLeave_12	None of these	Exclude other punches
	Don't know	Exclude other punches

Corbyn predictors

corbynPredictors

corbynPredictor

W8W10W11W

W7 13

DYNAMIC GRID

How much do you agree or disagree with the following statements?

roworder

randomize

ROWS

prefTradeoff

The party I support shouldn't compromise on its values just to get

more votes

beliefTradeoff

Parties are more likely to win elections when they stick to their

principles

COLUMNS

- o Strongly disagree
- o Disagree
- ³ O Neither agree nor disagree
- ⁴ o Agree
- o Strongly agree

 output

 Description:

 Output

 Description:
- 99 O Don't know

Active open mindedness

activeOpenMinded

activeOpenMinded GRID W7

Do you agree or disagree with the following statements?

ROWS

aom1 Allowing oneself to be convinced by an opposing argument is a sign of

good character

aom2 People should take into consideration evidence that goes against their

beliefs

aom3 People should revise their beliefs in response to new information or

evidence

aom4 Changing your mind is a sign of weakness

aom5 Intuition is the best guide in making decisions

It is important to persevere in your beliefs even when evidence is

brought to bear against them

One should disregard evidence that conflicts with one's established

beliefs

aom7

aom6

COLUMNS

- o Strongly disagree
- ² o Disagree
- ³ O Neither agree nor disagree
- ⁴ o Agree
- ^⁵ O Strongly agree
- 99 O Don't know

gen Elec Turnout Retro

genElecTurnoutRetro

SINGLE CHOICE

W6W13W19

[genElecTurnoutRetro]{single} Thinking back to the last UK General Election on May 7th 2015, a lot of people didn't manage to vote. How about you – did you manage to vote in the General Election in 2015?

Talking to people about the General Election on December 12th, we have found that a lot of people didn't manage to vote. How about you? Did you manage to vote in the General Election? W19

- ¹ O Yes, voted
- ² O No, did not vote
- 99 O Don't know

gen Election Vote Retro

generalElectionVoteRetro if genElecTurnoutRetro==1

SINGLE CHOICE

W7W15W19

Which party did you vote for?

- ¹ O Conservative
- ² O Labour
- ³ O Liberal Democrat
- O Scottish National Party (SNP)
 Show if country==2
- Plaid Cymru Show if country==3
- O United Kingdom Independence Party (UKIP)
- ⁷ O Green Party
- ¹¹ O The Independent Group W15
- ⁸ O Other (please specify)
- o Brexit Party/Reform UK W19
- o An independent candidate W19
- 9999 o Don't know

2017 vote recall

genElecTurnoutRetro2017

genElecTurnoutRetro if getsHuddy==1

SINGLE CHOICE

W18

Thinking back to the 2017 General Election on June 8th, a lot of people didn't manage to vote. How about you? Did you manage to vote in the General Election?

- ¹ O Yes, voted
- ² O No, did not vote
- 99 O Don't know

genElectionVoteRetro

generalElectionVoteRetro2017 if genElecTurnoutRetro2017==1

SINGLE CHOICE

W18

Which party did you vote for in the 2017 General Election?

- o Conservative
- ² O Labour
- 3 O Liberal Democrat
- O Scottish National Party (SNP)
 Show if country==2
- ⁵ O Plaid Cymru Show if country==3
- 6 O United Kingdom Independence Party (UKIP)
- o Green Party
- 8 O Other (please specify)
- 9999 O Don't know

University

anyUni SINGLE W9W10W11W12W13W14W15W16W19W CHOICE W7 20W21W22W23W25

Have you ever attended a University or other higher education institution?

- No, I have never attended higher education
- Yes, I am currently enrolled in higher education
- Yes, but I didn't complete higher education
- Yes, I graduated from higher education
- 99 O Don't know

CSPL

cspl1

cspl1 SCALE W7

How often do you think politicians do special favours for people and organisations who give very large contributions to their party?

- 4 o Very often
- 3 o Sometimes
- 2 o Rarely
- 1 o Never
- 9999 o Don't know

cspl2

cspl2 SINGLE CHOICE W7

When politicians do special favours for contributors, do you think that this is:

- O Completely acceptable
- ³ O Usually acceptable
- ² O Rarely acceptable
- ¹ O Never acceptable
- 99 O Don't know

cspl3

cspl3 SINGLE CHOICE W7

What legal limit, if any, should be placed on donations to a political party?

- o No limit at all
- ¹ o £7,500
- o £20,000
- ° £50,000
- 4 o £100,000
- ⁵ o £500,000
- 99 O Don't know

cspl4

cspl4 SINGLE CHOICE W7

How often do you think Members of Parliament decide what to do based on what their financial donors want, rather than on what they really believe:

- ⁴ o Very often
- ³ o Sometimes
- ² o Rarely
- ¹ o Never
- 99 O Don't know

csplRank

CS	plR	ank	RANK	W7
			sons for people to make very large donations (say common (first) to least common (last)	in excess of £100,000)
row	orde	r randomi	ze	
ROV	VS			
Th	ey b	elieve in what that party	stands for	
Th	ney h	ope to have more acces	s to and influence over that party	
Th	ney h	ope to be given some fa	vours or special treatment	
COL	UMN	NS		
1	0	Ranked first		
2	0	Ranked second		
3	0	Ranked third		

cspl5

cspl5 SINGLE CHOICE W7

How important is the issue of how political parties are funded in the UK?

- ⁴ o Of great importance
- ³ O Of some importance
- o Of little importance
- ¹ O Of no importance at all
- 9999 o Don't know

cspl6

cspl6 SINGLE CHOICE W7

And what legal limit, if any, should be placed on donations to groups campaigning in referendums?

- o No limit at all
- o £7,500
- o £20,000
- ³ o £50,000
- 4 o £100,000
- ⁵ o £500,000
- 99 O Don't know

Authoritarianism

auth1

auth1 W10W11W14W SINGLE CHOICE W7 19

Please tell me which one you think is more important for a child to have:

- ¹ O Independence
- ² O Respect for elders
- 99 O Don't know

auth2

auth2 SINGLE CHOICE W7 W10W11W19

Please tell me which one you think is more important for a child to have:

- ¹ O Obedience
- o Self-reliance
- 99 O Don't know

auth3

auth3 SINGLE CHOICE W7 W10W11

Please tell me which one you think is more important for a child to have:

- ¹ o To be considerate
- ² O To be well-behaved
- 99 O Don't know

auth4

auth4 SINGLE CHOICE W7 W10W11W19

Please tell me which one you think is more important for a child to have:

- ¹ O Curiosity
- 2 O Good manners
- 99 O Don't know

auth5 SINGLE CHOICE W19

Please tell me which one you think is more important for a child to have:

- o Orderly
- ² O Imaginative
- 99 O Don't know

Competitiveness

competitiveness1

SINGLE CHOICE

W19

Which trait is more important for a child to be?

- ¹ O Kind
- ² o Tough
- 99 O Don't know

competitiveness2

SINGLE CHOICE

W19

Which trait is more important for a child to be?

- Compromising
- ² O Aggressive
- 99 O Don't know

competitiveness3

SINGLE CHOICE

W19

Which trait is more important for a child to be?

- o Strong-willed
- ² O Good-natured
- 99 O Don't know

competitiveness4

SINGLE CHOICE

W19

Which trait is more important for a child to be?

- ¹ o Forceful
- ² o Empathetic
- 99 O Don't know

How much do you agree or disagree with the following statements?

ROW	/S	
nfo	c1	I would prefer complex to simple problems
nfo	c2	I like to have the responsibility of handling a situation that requires a lot of thinking
nfo	с3	Thinking is not my idea of fun
nfc4		I would rather do something that requires little thought than something that is sure to challenge my thinking abilities
nfo	c5	I really enjoy a task that involves coming up with new solutions to problems
nfo	c6	I would prefer a task that is intellectual, difficult, and important to one that is somewhat important but does not require much thought
1		Strongly disagree
2		Disagree
3		Neither agree nor disagree
4		Agree
5		Strongly agree
99 99		Don't know

Populism

populism

Populism	DYNAMIC GRID	W7W10W11W15W17W20W21	topup
Do you agree or disagree y	with the following statem	ents?	

roworder randomize

ROWS

populism1 The politicians in the UK Parliament need to follow the will of the

people

populism2 The people, and not politicians, should make our most important

policy decisions.

populism4 I would rather be represented by a citizen than by a specialized

politician

populism5 Elected officials talk too much and take too little action

populism6 What people call "compromise" in politics is really just selling out

on one's principles

populism7 The differences between the politicians and the people are larger

than the differences among the people

COLUMNS

- Strongly disagree
- ² o Disagree
- ³ O Neither agree nor disagree
- ⁴ o Agree
- 5 O Strongly agree
- 99 O Don't know

socLib if authversion==1:
Unprompted

GRID

W15

Sometimes people talk about being 'socially liberal' or 'socially conservative'. Where would you place yourself and the parties on this scale?

rowor			randomize	
socl		elf		Yourself
socl	_ibC	on		Conservatives
socl	ibLa	ab		Labour
socl	_ibL[O		Liberal Democrats
socl	ibU	KIP		UKIP
socl	.ibSl	NP if country=	=2	Scottish National Party (SNP)
socl	_ibP(C if country==3	3	Plaid Cymru
socl	ibG	reen		Greens
socl	.ibTI	G		The Independent Group
601111	\			
COLUI		0 – Socially Li	beral	
1	0	1		
2	0	2		
3	0	3		
4	0	4		
5	0	5		
6	0	6		
7	0	7		
8	0	8		
9	0	9		
10	0	10 – Socially	Conservativ	e
9999	0	Don't know		

page soclibtext1 if
authversion==1}

W15

W15

What sorts of issues do you think of when we say 'socially liberal' and 'socially conservative'.

roworder

randomize

ROWS

socLib_text

When you say 'socially liberal' I think of things like...

socCon_text

When you say 'socially conservative' I think of things like...

socLib2 if authversion==2: Prompted

GRID

Sometimes people talk about being socially liberal - by which they mean we should change society to deal with issues like gender and racial equality - and sometimes they talk about being socially conservative - by which they mean we should protect traditional values. Where would you place yourself and the parties on this scale?

roworder randomize ROWS socLib2Self Yourself socLib2Con Conservatives socLib2Lab Labour socLib2LD Liberal Democrats socLib2UKIP UKIP socLib2SNP if country==2 Scottish National Party (SNP) socLib2PC if country==3 Plaid Cymru socLib2Green Greens The Independent Group socLib2TIG COLUMNS $^{\rm 0}$ $^{\rm 0}$ O - Socially Liberal 0 1 0 2 ³ 0 3 0 7 0 8 o 10 – Socially Conservative 99999 O Don't know

page soclibtext2 if authversion==2}

W15

What sorts of issues do you think of when we say 'socially liberal' and 'socially conservative'.

roworder

randomize

ROWS

socLib2_text

When you say 'socially liberal' I think of things like...

socCon2_text

When you say 'socially conservative' I think of things like...

traditionalism	if
authversion==	3

W15

Some people think that everyone should be allowed to live however they want, even if that means some traditional values have to be abandoned. Other people think that we should preserve traditional values, even if that means some people cannot live how they want to. Where would you place yourself and the parties on this scale?

GRID

roworder randomize

ROWS

tradSelf Yourself

tradCon Conservatives

tradLab Labour

tradLD Liberal Democrats

tradUKIP UKIP

tradSNP if country==2 Scottish National Party (SNP)

tradPC if country==3 Plaid Cymru

tradGreen Greens

tradTIG The Independent Group

COLUMNS

o O – People should live how they want

o 1

o 1

o 2

o 3

o 3

o 4

o 4

o 5

o 6

o 7

o 7

s 0 8

o 9

o 9

o 10 – Traditional values should be preserved

tradtext if W15 authversion==3

What sorts of issues do you think of when we say 'people should live how they want' and 'traditional values should be preserved'.

roworder randomize

ROWS

tradLib2_text

When you say 'people should live how they want' I think of things like...

tradCon2_text

When you say 'traditional values' I think of things like...

respectAuth	if
authversion=	==4

GRID

W15

Some people think that society would be a better place if people had more respect for authority. Other people think society would be a better place if people questioned authority more often. Where would you place yourself and the parties on this scale?

owor		randomize	
		AuthSelf	Yourself
resp	oect/	AuthCon	Conservatives
resp	oect/	AuthLab	Labour
resp	oect/	AuthLD	Liberal Democrats
resp	oect/	AuthUKIP	UKIP
resp	oect/	AuthSNP if country==2	Scottish National Party (SNP)
resp	oect/	AuthPC if country==3	Plaid Cymru
resp	oect/	AuthGreen	Greens
respectAuthTIG			The Independent Group
0 1 2 3 4 5 6 7 8	0 0 0 0 0	0 – Respect authority 1	
10	0	10 – Question authority	
9999	0	Don't know	

respectText if authversion==4

W15

What sorts of issues do you think of when we say 'respect authority' and 'question authority'.

roworder

randomize

ROWS

respectAuth_text

When you say 'respect authority' I think of things like...

questionAuth _text

When you say 'question authority' I think of things like...

pcGoneMad - polCorrect

SCALE

W15

getsNewPlayground==1 and country in [1,3]]

Some people think that the way people talk needs to be more sensitive to people from different backgrounds. Others think that many people are just too easily offended. Where would you place yourself on this scale?

COLUMNS

0	0	0 –	People	too	easily	offen	ded

0 1

² 0 2

³ 0 3

4 0 4

⁵ o 5

⁶ 0 6

 7 O 7- Need to change the way people talk

9999 o Don't know

ambivalentSexism

ambivalentSexis m1

DYNAMIC GRID

W19

How much do you agree or disagree with the following statements?

roworder randomize

ROWS

hostileSexism1 Most women fail to appreciate fully all that men do for them

hostileSexism2 Women seek to gain power by getting control over men

hostileSexism3 Most women interpret innocent remarks or acts as being sexist

benevolentSexism1 Women should be cherished and protected by men

benevolentSexism2 Many women have a quality of purity that few men possess

benevolentSexism3 A good woman should be set on a pedestal by her man

COLUMNS

- O Strongly disagree
- ² o Disagree
- Neither agree nor disagree
- ⁴ o Agree
- 5 O Strongly agree
- 99 O Don't know

ambivalentSexis m2

DYNAMIC GRID W19

How much do you agree or disagree with the following statements?

roworder

randomize

ROWS

hostileSexismM1

Most men fail to appreciate fully all that women do for them

hostileSexismM2

Men seek to gain power by getting control over men

COLUMNS

o Strongly disagree

o Disagree

³ O Neither agree nor disagree

⁴ o Agree

o Strongly agree

o Stron

99 O Don't know

Climate change

climateChange

climateChange W10W11W16W SINGLE CHOICE W7 17

On the subject of climate change do you think...

- O The world's climate is changing due to human activity
- The world's climate is changing but not due to human activity
- ³ O The world's climate is not changing
- 99 O Don't know

debtMoral if getsHuddy==1

Imagine a situation where the UK government has to borrow money as its income for the year does not cover its spending. \$debtMoralText

debtMoralExp

SINGLE CHOICE

W17

How appropriate do you think it is for the UK Government to spend more than its income in any given year?

- ¹ O Never appropriate
- ² O Rarely appropriate
- ³ O Sometimes appropriate
- Often appropriate
- o Always appropriate
- 99 O Don't know

Social distance

socialDistParty

[socialDistParty	DYNAMIC GRID	W7W15W19	topup
------------------	--------------	----------	-------

How would you feel if you had a son or daughter who married someone who votes for...

roworder

randomize

ROWS

socialDistCon the Conservatives W15W19

socialDistLab Labour W15W19

socialDistLD the Liberal Democrats not W19

socialDistUKIP UKIP W15

socialDistSNP Show if country==2 the Scottish National Party (SNP) W15W19

socialDistPlaid Show if country==3 Plaid Cymru W15

socialDistGreen the Green Party

socialDistBrexit Brexit Party/Reform UK W19

socialDistLeave Leave W15W19

socialDistRemain Remain W15W19

COLUMNS

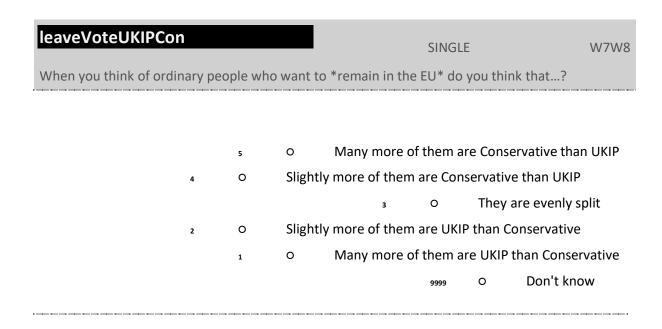
- ¹ O Very unhappy
- Somewhat unhappy
- Neither happy nor unhappy
- Somewhat happy
- ⁵ Very happy
- 99 O Don't know

EU Referendum social identity

remainVoteConLab

remainVoteConLab					SINGL	.E		W7W8
When you think of ordinary	people who	o want to	o *rema	ain in th	e EU* do	you thi	nk that?	
				£ +l	6			_
5	0	iviany	more c	it them	are cons	ervative	than Labou	r
4	0	Slightl	ly more	of then	n are Cor	servati	ve than Labo	ur
				3	0	They	are evenly s	plit
2	0	Slight	ly more	of then	n are Lab	our tha	n Conservati	ve
1	0	Many	more c	f them	are Labo	ur than	Conservative	9
					9999	0	Don't kno	ow

leaveVoteUKIPCon



euID

euID

W7W8W9W10W11W12W13W14W15W16W17W19 W20W21W22W23W24W25

In the EU referendum debate, do you think of yourself as closer to either the 'Leave' or 'Remain' side? If yes, which one?

Thinking about the EU referendum, do you think of yourself as closer to either the "Leave" or "Remain" side? If yes, which one? W15W16W17W19W20W21W22W23W24W25

SINGLE

- 1 O The remain side
- o The leave side
 - ₃ o Neither
- 9999 O Don't know

......

euIDGrid

[euIDGrid
if euID in
[1,2]]

DYNAMIC GRID W8W9W10W11W12W13W14W15W16W17W1 W7 9W20W21W22W23W24W25

You said that you feel closer to the \$campText side. Thinking about this side, how much do you agree with these statements?

roworder	randomize
ROWS	
eulD1	When I speak about the \$campText side, I usually say "we" instead of "they".
eulD2	I am interested in what other people think about the \$campText side.
eulD3	When people criticize the \$campText side, it feels like a personal insult.
eulD4	I have a lot in common with other supporters of the \$campText side
eulD5	If the \$campText side does badly in opinion polls, my day is ruined W7W8W9
	When I meet someone who supports the \$campText side, I feel connected with this
eulD6	person.
euID7	When people praise the \$campText side, it makes me feel good.

COLUMNS

- o Strongly disagree
- ² o Disagree
- ³ O Agree
- ⁴ o Strongly agree
- 99 O Don't know

euIDStrength	SINGL	.E	W15W16
Would you call yourself very strong, fairly strong, or not very s	strong \$ca	ampText	?
	1	0	Very strong
	2	0	Fairly strong
	3	0	Not very strong
	9999	0	Don't know

......

Country thermometer

countryThermometer

countryThermometer if getsHuddy==1

PLACEMENT

W7

Please rate your feelings towards people from various countries, with one hundred meaning a very warm, favourable feeling, zero meaning a very cold, unfavourable feeling, and fifty meaning not particularly warm or cold.

ROWS

warmDenmark Denmark

warmFrance France

warmPoland Poland

warmRomania Romania

warmGreece Greece warmSpain Spain

warmUK Great Britain

COLUMNS

o Very cold

¹⁰ O Very warm

99 O Don't know

Social Capital

resourceAccess1

resourceAccess1

MULTIPLE CHOICE

W7

Do you personally know anyone who knows a lot about the following things and who you could reach on short notice, say within a week? <
br/>>Do you personally know someone who...? *Tick all that apply*

resourceAccess1_ 1	0	Is a reliable tradesman (e.g. plumber, electrician, car-repairman)
resourceAccess1_ 2	0	Can speak another language fluently
resourceAccess1_ 3	0	Knows how to fix problems with computers
resourceAccess1_ 4	0	Knows a lot about government regulations
resourceAccess1_ 5	0	Has good contacts with the local newspaper, radio or TV
resourceAccess1_ 6	0	Knows a lot about health and fitness
resourceAccess1_ 111	0	None of these
resourceAccess1_ 99	0	Don't know

resourceAccess2

resourceAccess2

MULTIPLE CHOICE

W7

Do you personally know anyone who knows a lot about the following things and who you could reach on short notice, say within a week? <
br/>>Do you personally know someone who...? *Tick all that apply*

resourceAccess2_2 O Is a local councillor

resourceAccess2_3 O Is in a position to hire other people

resourceAccess2_4 O Has a profession such as a lawyer, teacher or accountant?

resourceAccess2_111 O None of these

resourceAccess2_99 O Don't know

resourceAccess3

MULTIPLE CHOICE

W7

Do you personally know anyone who knows a lot about the following things and who you could reach on short notice, say within a week? << br/>
>>Do you personally know someone who...? *Tick all that apply*

resourceAccess3_ 1	0	Give you sound advice on your work (e.g. career, other problems)
resourceAccess3_ 2	0	Help you with small jobs around the house (e.g. DIY, gardening, disposing of bulky items)
resourceAccess3_ 3	0	Do your shopping if you are ill or look after your home or pets if you go away
resourceAccess3_ 4	0	Lend you money (e.g. to pay a month's rent/mortgage)
resourceAccess3_ 5	0	Discuss politics with you
resourceAccess3_ 6	0	Give you sound advice on legal or money matters
resourceAccess3_ 7	0	Give you a good reference for a job
resourceAccess3_ 8	0	Help you to find somewhere to live if you had to move home
resourceAccess1_ 111	0	None of these
resourceAccess1_	0	Don't know

genTrust

genTrust

SINGLE CHOICE

W15W17W19W W7 20W21W23

Generally speaking, would you say that most people can be trusted, or that you can't be too careful in dealing with people?

- o Most people can be trusted
- ² o Can't be too careful
- 99 O Don't know

howLongLivedHere

SINGLE CHOICE

W19

How many years have you lived in your local community?

- ¹ O Less than one year
- ² O One to five years
- ³ O Six to ten years
- O Eleven to twenty years
- More than twenty years
- ⁶ O All my life
- 99 O Don't know

localAreaGrid if getsNewPlayground == 1

grid roworder=randomize

W25

Thinking about your local area, how much do you disagree or agree with the following statements? If you have more than one home, please refer to your main residence.

statusAreaEdu	The loca	I schools	nrovide a	high	quality	education
StatusAreacuu	THE TOCA	1 20110012	provide a	HIGH	quanty	education

statusAreaSpaces Buildings and public spaces are well-maintained

statusAreaShops There are interesting restaurants, bars, and shops

statusAreaCrime There is a high level of crime

statusAreaSpirit There is a lack of community spirit

- O Strongly disagree
- ² o Disagree
- Neither agree nor disagree
- ⁴ o Agree
- 5 O Strongly Agree
- 99 O Don't know

statusHasGarden if getsNewPlayground == 1

single

Do you have access to a private or communal garden?

- o Yes
- 0 o No
- Prefer not to say

statusGardenSize if statusHasGarden==1 and getsNewPlayground == 1

single

W25

How would you describe the size of your garden? If you have more than one home with a garden, please refer to your main residence.

- A balcony garden only
- O Less than half a tennis court (less than 125 sqm)
- O Half to 1 tennis court (125 sqm 250 sqm)
- 1-2 tennis courts (250 sqm 500 sqm)
- o 2-4 tennis courts (500 sqm 1,000 sqm)
- Larger than 4 tennis courts (Over 1,000 sqm)
- 9998 o Prefer not to say
- Don't know

W25

statusBedrooms if getsNewPlayground == 1

single

How many bedrooms does your primary residence have in total?

1 One bedroom
2 One bedrooms
3 One bedrooms
4 One bedrooms
5 One bedrooms
6 One bedrooms
9998 One bedrooms
7 One bedrooms
8 One bedrooms
8 One bedrooms
9998 One bedrooms

W25

statusSupermarket if getsNewPlayground == 1

single order=randomize

W25

In which one of the following supermarkets do you do MOST of your food/grocery shopping? If it is more than one store, please choose the one at which you feel you have spent the most money in the last 6 months, based on your best estimate. If you are not responsible for your household's grocery shopping, please indicate the supermarket used by the person who is.

1 o Aldi
2 o Asda
3 o Co-op
4 o Iceland
5 o Morrisons
7 o Sainsburys
8 o Tesco
9 o Waitrose
10 o Marks & Spencer
11 o Some other supermarket
9998 o Prefer not to say

statusActivities1 if getsNewPlayground == 1

multiple order=randomize

W25

Which of the following activities, if any, have you participated in over the past 12 months? Please tick all that apply.

• • •	
 statusActivities1_1	Visiting stately homes
statusActivities1_2	Going to classical music concerts
statusActivities1_3	Horse riding
statusActivities1_4	Going for country walks
statusActivities1_5	Going to watch modern dance
statusActivities1_6	Fine dining
statusActivities1_7	Sailing
statusActivities1_8	Playing rugby
statusActivities1_9	Eating at gastropubs
statusActivities1_10	Playing football
statusActivities1_11	Going to the bookies
statusActivities1_12	Going on Facebook
statusActivities1_13	Going to the pub
statusActivities1_14	Online betting
statusActivities1_15	Going to gigs
statusActivities1_16	Going to bingo
statusActivities1_17	Watching greyhound racing
statusActivities1_18	Reading horoscopes
statusActivities1_19	Eating at McDonalds
statusActivities1_111	None of these

0	0	No
1	0	Yes
9999	0	Don't know

statusActivities2 if getsNewPlayground == 1

multiple order=randomize

W25

Likewise, which of the following additional activities, if any, have you participated in over the past 12 months? Please tick all that apply.

• • •	
 statusActivities2_1	Watching BBC news
statusActivities2_2	Going to the gym
statusActivities2_3	Reading books
statusActivities2_4	Reading about celebrities
statusActivities2_5	Visiting heritage sites
statusActivities2_6	Playing tennis
statusActivities2_7	Skiing
statusActivities2_8	Watching reality TV
statusActivities2_9	Playing darts
statusActivities2_10	Going to watch ballet
statusActivities2_11	Going to the theatre
statusActivities2_12	Going to the opera
statusActivities2_13	Gardening
statusActivities2_14	Going to art galleries
statusActivities2_15	Playing video games
statusActivities2_16	Going to rugby union matches
statusActivities2_17	DIY
statusActivities2_18	Going to football matches
statusActivities2_19	Going to museums
statusActivities2_111	None of these

0	0	No
1	0	Yes
9999	0	Don't know

voterID MULTIPLE W21W22

Which, if any, of the following forms of photo ID do you currently hold? *tick all that apply*

- ¹ O UK Passport
- ² O Photographic driving licence
- ³ O Proof of Age Standards scheme (PASS) card
- ⁴ o Military identification card
- ⁵ o Police identification card
- 6 O Firearms licence
- O Travelcard (e.g. Freedom Pass, Oyster Photocard)
- ^o O None of these
- 99 O Don't know

voterIDpage1 MULTIPLE W25

Which, if any, of the following forms of photographic identification do you currently hold? *Please tick all that apply*

voterIDpage1_1 Passport issued by the UK, any of the Channel Islands, the Isle of Man, a British Overseas Territory, an EEA state or a Commonwealth country

voterIDpage1_2 Photographic driving licence issued by the UK, any of the Channel Islands, the Isle of Man, or an EEA state (this includes a provisional

driving licence)

voterIDpage1_3 A Blue Badge

voterIDpage1_111 None of these

¹ o Yes

99 O Don't know

voterIDpage2 if voterIDpage1.has_any([1 11, 99])

MULTIPLE W25

Which, if any, of the following forms of photographic identification do you currently hold? *Please tick all that apply*

	voterIDpage2_1		Older Person's Bus Pass funded by the Government of the United Kingdom***
	voterIDpage2_3		Disabled Person's Bus Pass funded by the Government of the United Kingdom
	vot	cerIDpage2_4	Oyster 60+ Card funded by the Government of the United Kingdom
	vot	terIDpage2_5	Freedom Pass
	vot	terIDpage2_6	Scottish National Entitlement Card
	vot	terIDpage2_111	None of these
1	0	Yes	
0	0	No	
99 99	0	Don't know	

^{***}this question was presented to respondents twice. The responses to both items have been combined.

voterIDpage3 if voterIDpage2.has_any([1 11, 99])

MULTIPLE

W25

Which, if any, of the following forms of photographic identification do you currently hold? *Please tick all that apply*

voterIDpage3_1	60 and Over Welsh Concessionary Travel Card		
voterIDpage3_2	Disabled Person's Welsh Concessionary Travel Card		
voterIDpage3_3	Senior SmartPass issued in Northern Ireland		
voterIDpage3_4	Registered Blind SmartPass or Blind Person's SmartPass issued in Northern Ireland		
voterIDpage3_5	War Disablement SmartPass issued in Northern Ireland		
voterIDpage3_6	60+ SmartPass issued in Northern Ireland		
voterIDpage3_7	Half Fare SmartPass issued in Northern Ireland		
voterIDpage3_111	None of these		
o Yes			
o No			
O Don't know			

voterIDpage4 if voterIDpage3.has_any([1 11, 99]

MULTIPLE

W25

Which, if any, of the following forms of photographic identification do you currently hold? *Please tick all that apply*

voterIDpage4_1	Identity card bearing the Proof of Age Standards Scheme hologram (a PASS card)
voterIDpage4_2	Biometric immigration document
voterIDpage4_3	Ministry of Defence Form 90 (Defence Identity Card)
voterIDpage4_4	National identity card issued by an EEA state
voterIDpage4_5	Electoral Identity Card issued in Northern Ireland
voterIDpage4_6	Voter Authority Certificate or Anonymous Elector's Document
voterIDpage4_111	None of these
o Yes	
o No	
o Don't know	

levelGovtValue SINGLE CHOICE W19

Do you feel you get better value for money from...

- ¹ O Your local council
- o If country==2 The Scottish Government
- ³ O If country==3 The Welsh Government
- The UK Government (Westminster)
- 99 O Don't know

recallVote15

recallVote15 SINGLE CHOICE W8W12W13

Which party did you vote for?

1	0	Conservative	۵

- ² O Labour
- ³ O Liberal Democrat
- O Scottish National Party (SNP)

Show if country==2

o Plaid Cymru

Show if country==3

- o United Kingdom Independence Party (UKIP)
- ⁷ O Green Party
- 8 O British National Party (BNP)
- Other (open [generalElectionVoteOth1])
- 99 O Don't know

euRefTurnoutRetro

SINGLE

W9W15W16

Talking to people about the EU referendum on June 23rd 2016, we have found that a lot of people didn't manage to vote. How about you - did you manage to vote in the EU referendum?

- ¹ O Yes, voted
- ² O No, did not vote
- 99 O Don't know

euRefpastVote if euRefTurnoutRetro==1

SINGLE

W15W16

Which way did you vote in the EU referendum?

- ¹ O Leave the EU
- ² O Remain in the EU
- 99 O Don't know

referendumrecall if profile_GOR==11 and not pdl.p_scotref

SINGLE W15W16

Thinking about the referendum on Scottish independence in September 2014, did you vote YES or NO to Scottish independence, or did you not vote at all?

- ¹ O Voted Yes
- o Voted No
- ³ O Did not vote
- ⁴ o Can't remember
- 99 O Don't know

al_scale

Al_scale

W1W6W9W10W13W14W16 W17W20W21W22W23W24 Derived variable

0-10 scale derived from adding and scaling variables al1, al2, al3, al4, and al5. 0 is libertarian, 10 is authoritarian

Ir_scale

lr_scale

W1W6W9W10W13W14W16 W17W20W21W22W23W24 Derived variable

0-10 scale derived from adding and scaling variables Ir1, Ir2, Ir3, Ir4, and Ir5. 0 is left and 10 is right.

"	t hLon	DYNGRID do you agree or disagree with the following statement?	W10
Rowo	rder	randomize	
ROWS auth	S nLong1	It is more important for a child to have independence than respect for elders.	
COLUI	MNS		
1	0	Strongly disagree	
2	0	Disagree	
3	0	Neither agree nor disagree	
4	0	Agree	
5	0	Strongly agree	
9999	0	Don't know	

au	thLon	DYNGRID	W10
Hov	v much	n do you agree or disagree with the following statement?	
Rowo	rder	randomize	
ROWS	S nLong2	It is more important for a child to have obedience than self-reliance.	
COLU	MNS		
1	0	Strongly disagree	
2	0	Disagree	
3	0	Neither agree nor disagree	
4	0	Agree	
5	0	Strongly agree	
9999	0	Don't know	

	t hLon v much	DYNGRID Notes to be a second of the second o	W10
Rowo	rder	randomize	
ROWS auth		It is more important for a child to be considerate than well-behaved.	
COLU	MNS		
1	0	Strongly disagree	
2	0	Disagree	
3	0	Neither agree nor disagree	
4	0	Agree	
5	0	Strongly agree	
9999	0	Don't know	

	thLon	DYNGRID a do you agree or disagree with the following statement?	W10
Rowo	order	randomize	
ROW	S		
aut	hLong4	It is more important for a child to have curiosity than good manners.	
COLU	IMNS		
1	0	Strongly disagree	
2	0	Disagree	
3	0	Neither agree nor disagree	
4	0	Agree	
5	0	Strongly agree	
9999	0	Don't know	

competent

competent W10W13W15W GRID 19W22W23W25

How much competence do you think each of the following party leaders demonstrates?

roworder rai	ndomize
--------------	---------

ROWS

competentMav	Theresa May	W10W13W15
--------------	-------------	-----------

competentCorbyn Jeremy Corbyn W10W13W15W19

competentFarron Tim Farron W10W13

competentJohnson Boris Johnson W19W22W23

competentSunak Rishi Sunak W25

competentStarmer Keir Starmer W22W23W25

competentSturgeon Show if

country==2

Nicola Sturgeon

W10W13

competentWood Show if

country==3

Leanne Wood

W10W13

competentFarage Nigel Farage W10W13

competentLucas Caroline Lucas W10W13

COLUMNS

 °
 O- No competence at all

 1
 O
 1

 2
 O
 2

 3
 O
 3

 4
 O
 4

 5
 O
 5

 6
 O
 6

 7
 O
 7

 8
 O
 9

 10
 O- A great deal of competence

 99
 Don't know

integrity W10W13W15W19

GRID W22W23W25

How much personal integrity do you think each of the following party leaders has?

roworder randomize

ROWS

integrityMay Theresa May W10W13W15

integrityCorbyn Jeremy Corbyn W10W13W15W19

integrityFarron Tim Farron W10

integrityJohnson Boris Johnson W19W22W23

integritySunak Rishi Sunak W25

integrityStarmer Keir Starmer W22W23W25

integritySturgeon Show if Nicola Sturgeon W10

country==2

integrityWood Show if country==3 Leanne Wood W10

integrityFarage Nigel Farage W10

integrityLucas Caroline Lucas W10

COLUMNS

° O Po No integrity at all
 ° O Don't know
 ° O Po No integrity at all
 ° O Don't know

Taxation

taxIncomePref DYNGRID

Generally, how would you describe the level of taxes in Britain today? (We mean all taxes together, including national insurance, income tax, VAT and all the rest).

W15

roworder randomize

ROWS

taxHighIncome First, for those with high incomes, are taxes ...

taxMiddleIncome Next, for those with middle incomes, are taxes...

taxLowIncome Lastly, for those with low incomes, are taxes ..."

- ¹ 0 1 Much too low
- ² o 2 Too low
- 3 O 3 About right
- ^⁴ 4 Too high
- 5 0 5 Much too high
- 99 O Don't know

spendPrefs DYNGRID W15

Listed below are various areas of government spending. Please show whether you would like to see more or less government spending in each area. Remember that if you say "much more", it might require a tax increase to pay for it.

roworder randomize

ROWS

spendHealth Government should spend money: Health

spendPensions Government should spend money: Old age pensions

spendUnemp Government should spend money: Unemployment

benefits."

- ¹ o 1 Spend much less
- o 2 Spend less
- ³ O 3 Spend the same as now
- 4 O 4 Spend more
- ⁵ 5 Spend much more
- 99 O Don't know

conLookAfter

conLookAfter

W10W12W19W20W21 GRID W22W23W24W25

Some people say that all political parties look after certain groups and are not so concerned about others. How closely do you think the **Conservative Party** looks after the interests of...

conLookAfterBA Black and Asian people

conLookAfterWhite White British people W22W23W25

conLookAfterMC Middle class people

conLookAfterWC Working class people

conLookAfterUnemp People who are unemployed or on benefits (not W24W25)

conLookAfterLocal People in your local area W20W21W22W23

Not at all closely

- Not very closely
- 3 O Fairly closely
- 4 O Very closely
- 9999 O Don't know

conLookAfter2

conLookAfter2

GRID W22W23W25

Some people say that all political parties look after certain groups and are not so concerned about others. How closely do you think the **Conservative Party** looks after the interests of...

conLookAfterLondon People in London W22W23

conLookAfterPrivate People working in the private sector W25

conLookAfterPublic People working in the public sector W25

conLookAfterYoung Young people

conLookAfterRetired Retired people

conLookAfterEducated People who went to university or college

conLookAfterNoEducated People who didn't go to university or college

conLookAfterWomen if getsNewPlayground==1 Women W23

conLookAfterMen if getsNewPlayground==1

Men W23

- Not at all closely 0
- 0 Not very closely
- Fairly closely 0
- Very closely 0
- Don't know 0 9999

labLookAfter

labLookAfter

W10W12W19W20W21
GRID W22W23W24W25

Some people say that all political parties look after certain groups and are not so concerned about others. How closely do you think the **Labour Party** looks after the interests of...

labLookAfterBA Black and Asian people

labLookAfterWhite White British people W22W23W25

labLookAfterMC Middle class people

labLookAfterWC Working class people

labLookAfterUnemp People who are unemployed or on benefits (not W24W25)

labLookAfterLocal People in your local area W20W21W22W23

- Not at all closely
- 2 O Not very closely
- 3 O Fairly closely
- 4 O Very closely
- 9999 O Don't know

labLookAfter2

labLookAfter2 **GRID** W22W23W25

Some people say that all political parties look after certain groups and are not so concerned about others. How closely do you think the **Labour Party** looks after the interests of...

labLookAfterLondon People in London W22W23

labLookAfterPrivate People working in the private sector W25

labLookAfterPublic People working in the public sector W25

labLookAfterYoung Young people

labLookAfterRetired Retired people

labLookAfterEducated People who went to university or college

labLookAfterNoEducated People who didn't go to university or college

labLookAfterWomen if getsNewPlayground==1 Women W23

labLookAfterMen if getsNewPlayground==1

Men W23

- Not at all closely 0
- 0 Not very closely
- Fairly closely 0
- Very closely 0
- Don't know 0 9999

brexitLookAfter

GRID

W19

How closely do you think the **Brexit Party/Reform UK** looks after the interests of...

brexitLookAfterBA Black and Asian people

brexitLookAfterMC Middle class people

brexitLookAfterMC Working class people

brexitLookAfterUnemp People who are unemployed or on benefits

- Not at all closely
- 2 O Not very closely
- 3 O Fairly closely
- 4 O Very closely
- 9999 O Don't know

brxLookAfter2 GRID W23

Some people say that all political parties look after certain groups and are not so concerned about others. How closely do you think **Reform UK** looks after the interests of...

brxLookAfterLocal People in your local area

brxLookAfterLondon People in London

brxLookAfterYoung Young people

brxLookAfterRetired Retired people

brxLookAfterEducated People who went to university or college

brxLookAfterNoEducated People who didn't go to university or college

Not at all closely

O Not very closely

3 O Fairly closely

4 O Very closely

snpLookAfter if country==2

GRID

W10W12W19W20W21 W23W25

How closely do you think the **SNP** looks after the interests of...

snpLookAfterBA Black and Asian people

snpLookAfterWhite White British people W25

snpLookAfterMC Middle class people

snpLookAfterMC Working class people

snpLookAfterUnemp People who are unemployed or on benefits (notW23W25)

snpLookAfterLocal People in your local area W21W23

- Not at all closely
- 2 O Not very closely
- ₃ o Fairly closely
- 4 O Very closely
- 9999 O Don't know

snpLookAfter2 if country==2

GRID W23W25

Some people say that all political parties look after certain groups and are not so concerned about others. How closely do you think the **SNP** looks after the interests of...

snpLookAfterYoung Young people

snpLookAfterPrivate People working in the private sector W25

snpLookAfterPublic People working in the public sector W25

snpLookAfterRetired Retired people

snpLookAfterEducated People who went to university or college

snpLookAfterNoEducated People who didn't go to university or college

Not at all closely

2 O Not very closely

3 O Fairly closely

4 O Very closely

pcLookAfter if country==3

GRID

W10W19

How closely do you think the **Plaid Cymru** looks after the interests of...

pcLookAfterBA Black and Asian people

pcLookAfterMC Middle class people

pcLookAfterMC Working class people

pcLookAfterUnemp People who are unemployed or on benefits

- Not at all closely
- 2 O Not very closely
- 3 O Fairly closely
- 4 O Very closely
- 9999 O Don't know

ldLookAfter GRID W10W19

How closely do you think the **Liberal Democrats** looks after the interests of...

ldLookAfterBA Black and Asian people

IdLookAfterMC Middle class people

IdLookAfterMC Working class people

IdLookAfterUnemp People who are unemployed or on benefits

- Not at all closely
- 2 O Not very closely
- 3 O Fairly closely
- 4 O Very closely
- 9999 O Don't know

ldLookAfter2 GRID W23

Some people say that all political parties look after certain groups and are not so concerned about others. How closely do you think the **Liberal Democrats** look after the interests of...

IdLookAfterLocal People in your local area

ldLookAfterLondon People in London

ldLookAfterYoung Young people

ldLookAfterRetired Retired people

IdLookAfterEducated People who went to university or college

IdLookAfterNoEducated People who didn't go to university or college

Not at all closely

Not very closely

3 O Fairly closely

4 O Very closely

grnLookAfter GRID W10W19

How closely do you think the **Green Party** looks after the interests of...

grnLookAfterBA Black and Asian people

grnLookAfterMC Middle class people

grnLookAfterMC Working class people

grnLookAfterUnemp People who are unemployed or on benefits

- Not at all closely
- 2 O Not very closely
- 5 O Fairly closely
- 4 O Very closely
- 9999 O Don't know

grnLookAfter2 GRID W23

Some people say that all political parties look after certain groups and are not so concerned about others. How closely do you think the **Green Party** looks after the interests of...

grnLookAfterLocal People in your local area

grnLookAfterLondon People in London

grnLookAfterYoung Young people

grnLookAfterRetired Retired people

grnLookAfterEducated People who went to university or college

grnLookAfterNoEducated People who didn't go to university or college

o Not at all closely

Not very closely

3 O Fairly closely

4 O Very closely

conLookAfter _{GRID} _{W15}

Some people say that all political parties look after certain groups and are not so concerned about others. How closely do you think the **Conservative Party** looks after the interests of...

roworder randomize

ROWS

conLookAfterMuslims Muslims

conLookAfterJews Jews

conLookAfterChrist Christians

conLookAfterAtheist Atheist

- o Not at all closely
- 2 O Not very closely
- ₃ o Fairly closely
- 4 O Very closely
- 9999 O Don't know

labLookAfter GRID W15

How closely do you think the **Labour Party** looks after the interests of...

roworder randomize

ROWS

labLookAfterMuslims Muslims

labLookAfterJews Jews

labLookAfterChrist Christians

labLookAfterAtheist Atheist

- Not at all closely
- 2 O Not very closely
- 3 O Fairly closely
- 4 O Very closely
- 9999 O Don't know

tigLooksAfter

GRID

W15

How closely do you think the **The Independent Group** looks after the interests of...

roworder

randomize

ROWS

tigLookAfterMuslims

Muslims

tigLook After Jews

Jews

tigLook After Christ

Christians

tigLookAfterAtheist

Atheist

- Not at all closely
- 2 O Not very closely
- 3 O Fairly closely
- 4 O Very closely
- 9999 O Don't know

Module hetherington if getsNewPlayground==1 Community

other countries

		<u> </u>		
CO	omr	munity1	SINGLE	W19
W	hich	description comes closest to describing your idea	I community?	
1	0	Having neighbours who have a lot in common w	ith each other	
2	0	Having neighbours who are different in interesti	ng ways	
99 99	0	Don't know		
CO	omr	munity2	SINGLE	W19
W	hich	statement comes closer to your own views – ever	n if neither is exactly right?	
1	0	It is **important** to me that people in my com	ımunity speak English well.	
2	0	It is **not important** to me that people in my	community speak English well.	
99 99	0	Don't know		
C	omr	munity3	SINGLE	W19
W	hich	statement comes closer to your own views – ever	n if neither is exactly right?	
1	0	I'm **bothered** when I see people in my commother countries	nunity wearing clothing custon	nary in
2	0	I'm **not bothered** when I see people in my c	ommunity wearing clothing cu	stomary in

community4	SINGLE	W19
Which statement comes closer to your own view	ws – even if neither is exactly r	ight?

- Strong communities that emphasize strong marriages and families make real freedom possible.
- Real freedom is when people can make their own choices without family or community trying to restrain them.
- 99 O Don't know

Incrementalism

incremental1 SINGLE W19

Which statement comes closer to your own views – even if neither is exactly right?

- ¹ O To understand the world, people must free their minds from established traditions.
- ² O Established traditions provide the wisdom necessary to understand the world.
- 99 O Don't know

Incremental2 SINGLE W19

Which statement comes closer to your own views - even if neither is exactly right?

- ¹ O If ideas have been around for a long time, they probably need to be updated.
- o If ideas have been around for a long time, they probably have wisdom in them
- 99 O Don't know

Incremental3	CINCLE	14/10
	SINGLE	W19

Which statement comes closer to your own views – even if neither is exactly right?

- O The world is always changing, so we **should adjust** our view of moral behavior to those changes
- Even though the world is always changing, we **should not adjust** our view of moral behavior to those changes.
- 99 O Don't know

Incremental4 SINGLE W19

Which statement comes closer to your own views – even if neither is exactly right?

- ¹ O It is better to **stick with established ideas** that have proven their value
- ² O It is better to **search for new ways** of doing things that might be better.
- 99 O Don't know

discrim

discrim

GRID

W10W
14W25

How much discrimination is there for or against the following groups?

roworder randomize

ROWS

discrimBME Black and Asian people

discrimWhite White British people

discrimWomen Women

discrimMen Men

discrimMuslims Muslims W10W14

discrimChristians Christians W10W14

discrimGay Gay and lesbian people

discrimTrans Transgender people

0	0	0- A lot of discrimination in favour
1	0	1
2	0	2
3	0	3
4	0	4
5	0	5
6	0	6
7	0	7
8	0	8
9	0	9
10	0	10 – A lot of discrimination against
99 99	0	Don't know

euPriorityBalance

euPriorityBalance

W10W11W12W13W14W15W16W17W

SINGLE CHOICE

20

Brexit priority: access to single market versus controlling immigration?

When Britain negotiates to leave the EU is it more important for the UK government to protect Britain's access to the single market or to gain full control of immigration? W15W16W17

As Britain negotiates its future relationship with the EU, is it more important for the UK government to protect Britain's access to the single market or to gain full control of immigration? W20

- ° 0 Access to the single market
- ¹ 0 1
- 2 0 2
- ³ 0 3
- 4 0 4
- 5 0 5
- 6 0 6
- ⁷ o 7
- 8 0 8
- 9 0 9
- ¹⁰ O 10 Control immigration
- 99 O Don't know

euRefDoOver

euRefDoOver		fDoOver	SINGLE CHOICE	W10	W11W13W14W15W16W17W18W 19	
W	Would you be in favour of having another referendum on UK membership of the UK?					
0	0	No				
1	0	Yes				

expectAccess

o Don't know

expectAccess W10W11W13W14W SINGLE CHOICE 15

Do you think that British businesses will keep the same level of access to European markets?

And do you think that British businesses will keep the same level of access to EU markets after Britain leaves the EU? (W15)

- o No
- ¹ o Yes
- 99 O Don't know

gayMarriage

Don't know

0

gayMarriage W10 **DYNGRID** How much do you agree or disagree with the following statement? Roworder randomize **ROWS** Gay or lesbian couples should have the right to marry one another if they want gayMarriage **COLUMNS** Strongly disagree Disagree Neither agree nor disagree 0 Agree Strongly agree 9999

genderRoles

genderRoles

DYNGRID W10

How much do you agree or disagree with the following statement?

Roworder

randomize

ROWS

genderRoles

A man's job is to earn money, a woman's job is to look after the home and family

- o Strongly disagree
- o Disagree
- Neither agree nor disagree
- 4 o Agree
- o Strongly agree
- 9999 o Don't know

generalElectionCertainty

generalElectionCertainty

SINGLE

W1W2W3W4W5W6 W7W8W9W10

Certainty of vote in general election

- ¹ 1 Not at all certain
- ² 0 2
- ³ 0 3
- 4 0 4
- ⁵ o 5
- ⁶ o 6
- ⁷ o 7 Completely certain
- 99 O Don't know

grammar

grammar

SINGLE W10W11

Would you support or oppose re-introducing grammar schools?

- O Strongly oppose
- o Oppose
- ³ O Neither support nor oppose
- ^⁴ Support
- o Strongly support
- 99 O Don't know

grnUnited

grnUnited	SINGLE	W4W6W7W8W9W10W11W12W13W15W 16
Is the Green Party united or divided?		

- ¹ O Very divided
- ² o Fairly divided
- ³ O Neither united or divided
- ^⁴ o Fairly united
- ^⁵ o Very united
- 99 O Don't know

handleEUNegotiate

handleEUNEgotiate

W10W11W12W13W14W15W16W17W

SINGLE

18

How well do you think the UK government is handling the process of Britain's exit from the EU?

- ¹ O Very badly
- ² O Fairly badly
- Neither well nor badly
- ^⁴ Fairly well
- ^⁵ o Very well
- 99 O Don't know

$hand le {\sf EUNegotiateLab}$

handleEUNEgotiateLab

SINGLE

W14W15W16W17

How well do you think a Labour Government would handle the process of Britain's exit from the European Union?

- ¹ o Very badly
- ² O Fairly badly
- Neither well nor badly
- ⁴ Fairly well
- ^⁵ o Very well
- 99 O Don't know

happyTrump

99 O Don't know

nappyTrump	SINGLE CHOICE	W/10

Do you feel disappointed or happy that Donald Trump was elected US president?



W11

Please rate your feelings towards people from different groups **born in Britain**, with one hundred meaning a very warm, favourable feeling, zero meaning a very cold, unfavourable feeling, and fifty meaning not particularly warm or cold.

roworder randomize

ROWS

warmWhite White people

warmAsian Asian people

warmBlack Black people

COLUMNS

o Very cold (min 0)

o Very warm (max 100)

W11

And please rate your feelings towards people from different groups **of immigrants coming to Britain**

roworder randomize

ROWS

warmEastern Eastern European immigrants

warmSyrians Syrian immigrants

warmIndian Indian immigrants

COLUMNS

o Very cold (min 0)

100 O Very warm (max 100)

W11

And please rate your feelings towards people from different groups in Britain.

ROWS
warmWC Working class people
warmMC Middle class people
warmBenefits People on benefits
warmPoor Poor people
warmRich Rich people

COLUMNS

o Very cold (min 0)

o Very warm (max 100)

W11W15

Finally, please rate your feelings towards people from different religious groups in Britain.

roworder	randomize
ROWS warmMuslim	Muslims
warmJewish	Jews
warmChristian	Christians
warmAtheist	Non-religious people
COLUMNS	
o O	Very cold (min 0)
100 O	Very warm (max 100)
9999 O	Don't know

whatIsBritish

dyngrid

W11

Some people say that the following things are important for being truly British. Others say they are not important. How important do you think each of the following is?

roworder

randomize

ROWS

britSpeakEnglish To be able to speak English

britCustoms To share customs and traditions

britBornHere To have been born in Britain

britFeelBritish To feel British

britCitizen To have British citizenship

britLiveHere To have lived in Britain for most of one's life

britRespectLaw To respect British institutions and laws

britChristian To be a Christian

- Not at all important
- 2 O Not very important
- 3 O Somewhat important
- 4 O Very important
- 9999 O Don't know

strongestConnection

SINGLE CHOICE

W11

Do you feel a strong connection with any of the following? If more than one please tick the one you feel the strongest connection to.

- ⁰ O None of the above
- ¹ O A sports team
- ² O A musician or band
- ³ O A town or city
- ⁴ O A film star or famous celebrity
- ⁵ O A social club or community group
- 6 O A charity
- ⁷ O A local church or religious group
- ⁸ O A School, college or university
- 9 O A film/TV series
- 99 O Don't know

sdoGrid if getsBrandenburg==1 and country in [1,3]

DYNGRID

W15

Show how much you favor or oppose each idea below by selecting a number from 1 to 7 on the scale below. You can work quickly; your first feeling is generally best.

roworder	randomize

ROWS

sdodominance1 An ideal society requires some groups to be on top and others

to be on the bottom.

sdodominance2 Some groups of people are simply inferior to other groups.

sdodominance3 No one group should dominate in society.

sdodominance4 Groups at the bottom are just as deserving as groups at the

top.

sdoantiegal1 Group equality should not be our primary goal.

sdoantiegal2 It is unjust to try to make groups equal.

sdoantiegal3 We should do what we can to equalize conditions for

different groups.

sdoantiegal4 We should work to give all groups an equal chance to

succeed.

COLUMNS

o Strongly oppose

2 O Somewhat oppose

3 O Slightly oppose

4 O Neutral

s o Slightly favour

6 O Somewhat favour

o Strongly favour

9999 O Don't know

econSituationGroups if getsBrandenburg==1 and country in [1,3

DYNGRID W15W21W23

Giving your best guess, how do you think the financial situation of each of the following compares with what it was 12 months ago?

roworder randomize

ROWS

regionEcon People in \$regionText W11W15W21W23

londonEcon if profile_GOR !=7 People living in London W11W15W21W23

emEcon Ethnic minority immigrants W11W15W21W23

wbEcon White British people W11W15W21W23

mcEcon Middle class people W11W15W21W23

wcEcon Working class people W11W15W21W23

localEcon People in my local community W11W15W21W23

richEcon Rich people W15

poorEcon Poor people W15

selfEcon Yourself W11W15W21W23

COLUMNS

1 0 1-Got a	lot worse
-------------	-----------

- 2 O 2 Got a little worse
- o 3 Stayed the same
- 4 O 4 Got a little better
- o 5 Got a lot better
- 9999 O Don't know

localEconNow if getsNewPlayground==1

GRID

W16

Thinking about the local area where you live at the moment, how is the economic situation *now* and how was it *15 or 20 years ago*?

localEconNowa Now

localEcon1520Yr 15 or 20 years ago

COLUMNS

5 0 5 − Very good

o 4 – Quite good

3 O 3 – Neither good nor bad

2 O 2 – Quite bad

o 1 – Very bad

9999 O Don't know

belongGroup MULTIPLE W11

Do you feel a sense of belonging to any of the following? *Please tick all that apply.*

belongGroup_1 \$regionText

belongGroup_2 Your local community

belongGroup_3 The middle class

belongGroup_4 The working class

belongGroup_5 Your ethnic group

belongGroup_111 None of the above

o Yes

9999 O Don't know

partyBrexitGrid if getsNewPlayground==1

W8W9W10W11W12W13W14W

GRID W7 15W16

Some people want to leave the European Union immediately without a deal. Other people would like to cancel Brexit and remain in the EU. Where would you place yourself and the political parties on this scale?

ROWS

brexitself Yourself

brexitCon Conservative

brexitLab Labour

brexitLD Liberal Democrats

brexitSNP SNP (if country==2)
brexitPC Plaid (if country==3)

brexitUKIP UKIP

brexitGreen Greens

brexitTIG Change UK - The Independent

Group W15W16

brexitBrexit The Brexit Party/Reform UK

W15W16

COLUMNS

0	0	0 Leave the EU without a deal
1	0	1
2	0	2
3	0	3
4	0	4
5	0	5
6	0	6
7	0	7
8	0	8
9	0	9
10	0	10 Remain in the EU
99 99	0	Don't know

preschoolKidsInHouse

preschoolKidsInHouse	SINGLE CHOICE	V1W6W10W11V	
Do you have preschool children in the house?			
° o No			
¹ o Yes			
schoolKidsInHouse			
schoolKidsInHouse	SINGLE CHOICE	W10W11W1 2	
Do you have school aged children in the house?			
° o No			
¹ o Yes			
sickElderlyInHouse			
sickElderlyInHouse	SINGLE CHOICE	W10W11W1 2	
Do you have sick, disabled or elderly adults in the ho	ouse?		
° o No			
¹ o Yes			

neverPrivSchool

		rPrivSchool ue that you never went to private school?	SINGLE CHOICE	W10 W12W15
0	0	No		
1	0	Yes		
99 99	0	Don't know		

privPrimSchool

SINGLE CHOICE W22W23 Is it true that you went to a private primary/middle school?

- ° o No
- 1 o Ye
- 99 O Don't know

privScndSchool

١٠.					
privScndSchool W10W11W15W17W20W2 SINGLE CHOICE W22W23 Is it true that you went to a private secondary school?					
0	0	No			
1	0	Yes			
99	0	Don't know			

refAreGood

9999

0

Don't know

refAreGood DYNGRID W10W15W16W17 How much do you agree or disagree with the following statement? Roworder randomize **ROWS** refAreGood Referendums are a good way to make important political decisions **COLUMNS** Strongly disagree Disagree Neither agree nor disagree 0 Agree Strongly agree

renationaliseRail

rer	natio	naliseRail	DYNGRID	W10W11W12W14
Hov	v mucl	h do you agree or disagree with the following statemer	nt?	
Rowo	rder	randomize		
ROWS rena		liseRail Britain should renationalise the railways		
COLU	MNS			
1	0	Strongly disagree		
2	0	Disagree		
3	0	Neither agree nor disagree		
4	0	Agree		
5	0	Strongly agree		
9999	0	Don't know		

renationaliseRail if getsBrandenburg==1

DYNGRID

single

To what extent do you agree or disagree with the following statement...

Britain should renationalise the railways

- o Strongly disagree
- o Disagree
- Neither agree nor disagree
- 4 o Agree
- o Strongly agree
- 9999 o Don't know

nationalizeServicesgrid

grid

roworder=randomize

W25

Which of the following services do you think should be provided by the public sector, the private sector, or equally by both? *Choose all that apply*

7	w	w		

nationalizeTrains Train services

nationalizeHospitals Hospitals

nationalizeUtilities Domestic utilities (gas, electricity, water)

nationalizeSchools Schools

COLUMNS

¹ O Entirely by the public sector

- o Mostly by the public sector
- ³ O Equally by the public and private sector
- 4 O Mostly by the private sector
- ⁵ O Entirely by the private sector

9999 o Don't know

pubPrivEfficient	single	\\/2E
	Siligie	VVZJ

When talking about public versus private ownership of **domestic utilities** such as water, electricity and gas, some people argue that **the private sector offers better value because it is more efficient**. Others argue that **the public sector offers better value because private companies make too much profit**. Overall, do you think the private sector or public sector offers better value to consumers?

1	0	The private sector offers better value
2	0	
3	0	
4	0	
5	0	
6	0	
7	0	
8	0	
9	0	
10	0	The public sector offers better value
9999	0	Don't know

overseasAid

overseasAid DYNGRID W10W11W12W14W17

How much do you agree or disagree with the following statement?

Roworder randomize

ROWS

overseasAid Britain should stop all government spending on overseas aid

COLUMNS

- o Strongly disagree
- ² o Disagree
- Neither agree nor disagree
- 4 o Agree
- 5 O Strongly agree
- 9999 o Don't know

scotRefID

SINGLE CHOICE W10W15 2W23

Thinking about the Scottish independence debate, do you think of yourself as closer to the Yes side or the No side?

Thinking about the Scottish independence debate, do you think of yourself as closer to either the "Yes" (pro-independence) or "No" (anti-independence) side? If yes, which one? W15W17W21

- ¹ O The Yes side
- ² O The No side
- ³ o Neither
- 99 O Don't know

scotRefID

scotRefID		W10W11W15W17W21
	DYNGRID	W22W23

How much do you agree or disagree with the following statements?

You said that you feel closer to the [referendum side]. Thinking about this side, how much do you agree with these statements? W15W17W21

scotR	efID1		When I talk about the [referendum side] side, I usually say "we" instead of "they"
scotR	tefID2		I am interested in what other people think about the [referendum side] side
scotR	efID3		When people criticise the [referendum side] side, it feels like a personal insult
scotR	efID4		I have a lot in common with other supporters of the [referendum side] side
scotR	tefID6		When I meet someone who supports the [referendum side] side, I feel connected
scotR	efID7		When people praise the [referendum side] side, it makes me feel good
1	0	Strongly disagree	
2	0	Disagree	
3	0	Agree	
4	0	Strongly agree	
9999	0	Don't know	

snpUnited

sr	ηpU	nited	SINGLE	W7W8W9W10W11W12W13W15V		
Is	Is the Scottish Nationalist Party united or divided?					
1	0	Very divided				
2	0	Fairly divided				
3	0	Neither united or divided				
4	0	Fairly united				
5	0	Very united				
99	0	Don't know				

strongLeader

str	ongL	eader		DYNGR	W10W11W14W15	5W16W17W 20
Ηον	v much	n do you	agree or disagree with the	following statement?		
ROWS	S ongLea	dor	The best way to run the co	watrowedd he te haw	us a strong loader who s	laas nat
Stic	nigLea	uei	have to bother with parlia		re a strong leader who t	1063 1101
COLU	MNS					
4						
1	0	Strong	ly disagree			
2	0	Disagr	ee			
3	0	Neithe	er agree nor disagree			
4	0	Agree				
5	0	Strong	sly agree			
9999	0	Don't	know			

ukipLookAfterBA

ukipLookAfterBA	SINGLE	W10 W12	
How closely do UKIP look after blacks/Asians?			

- o Not at all closely
- 2 O Not very closely
- ₃ o Fairly closely
- 4 O Very closely
- 9999 O Don't know

ukipLookAfterMC

ukipLookAfterMC	SINGLE	W10 W12	
How closely do UKIP look after the middle class?			


- Not at all closely
- 2 O Not very closely
- s o Fairly closely
- 4 O Very closely
- 9999 O Don't know

ukipLookAfterWC

ukip	ukipLookAfterWC SINGLE W10 W12				
How	How closely do UKIP look after the working class?				
1	0	Not at all closely			
2	0	Not very closely			
3	0	Fairly closely			
4	0	Very closely			
9999	0	Don't know			

ukipLook After Unemp

ukipLookAfterUnemp	SINGLE	W10 W12
How closely do UKIP look after the unemployed?		



${\sf UKsovereigntyPost}$

UKsovereigntyPost

DYNGRID W10W11W13W14W15

How much do you agree or disagree with the following statement?

Rowo	rder	randomize		
ROWS UKsovereigntyPost The EU has undermined the powers of the UK parliament				
COLUI	MNS			
1	0	Strongly disagree		
2	0	Disagree		
3	0	Neither agree nor disagree		
4	0	Agree		
5	0	Strongly agree		
9999	0	Don't know		

womenJobs

womenJobs **DYNGRID** W10 How much do you agree or disagree with the following statement? Roworder randomize **ROWS** Nowadays, women are given unfair advantages over men when applying for jobs womenJobs **COLUMNS** Strongly disagree 0 Disagree Neither agree nor disagree 0 Agree 0 Strongly agree 9999 Don't know 0

motherVote

W3W14_W17W20W22 W23W25

SINGLE

Thinking back to when you were growing up. Do you know what party your mother usually voted for if she voted?

- 1 Labour
- ² Conservatives
- Liberal Democrats/Liberals/SDP/Alliance
- Scottish National Party (SNP)
- ⁵ Plaid Cymru
- ⁶ United Kingdom Independence Party (UKIP)
- Reform UK/Brexit Party
- ⁹ Other
- Had no usual party
- Did not vote
- 97 Mother could not vote in UK elections
- ⁹⁸ Didn't know mother growing up
- 9999 Don't know

fatherVote W3W14_W17W20W22 SINGLE W23W25

And what about your father? What party did your father vote for if he voted?

1	Labour
2	Conservatives
3	Liberal Democrats/Liberals/SDP/Alliance
4	Scottish National Party (SNP)
5	Plaid Cymru
6	United Kingdom Independence Party (UKIP)
12	Reform UK/Brexit Party
9	Other
10	Had no usual party
0	Did not vote
97	Mother could not vote in UK elections
98	Didn't know mother growing up
9999	Don't know

churchAttendance

SINGLE CHOICE

W15W16W17W 20W21W22W23

Apart from such special occasions such as weddings, funerals and baptisms, how often do you attend services or meetings connected with your religion?

- ¹ O Never or practically never
- o Less often than once a year
- ² O Less often but at least once a year
- ³ O Less often but at least twice a year
- o Less often but at least once a month
- o Less often but at least once in two weeks
- ⁶ O Once a week or more
- 99 O Varies too much to say
- 99 O I am not religious
- 99 O Don't know

impReligion

SINGLE CHOICE W15

How important is your religion to you?

- ¹ O Not important at all
- ² O Not very important
- ³ O Somewhat important
- O Very important
- ^⁵ Extremely important
- 99 O Don't know

religImportant

SINGLE CHOICE

W23

How much difference would you say spiritual beliefs make to your life?

- ¹ o No difference
- ² o A little difference
- ³ o Some difference
- o A great difference
- 99 O Don't know

mpVotePartySelf

SINGLE CHOICE

W15W17

How should an MP vote if their opinion is not the same as the position of their party?

- O MP should vote according to their own opinion
- o MP should vote according to their party's opinion
- 99 O Don't know

mpVoteConstSelf

SINGLE CHOICE

W15W17

How should an MP vote if their opinion is not the same as the views of voters in their constituency?

- O MP should vote according to their own opinion
- MP should vote according to the opinion of voters in their constituency
- 99 O Don't know

cornLaws if getsHuddy==1 and country in [1,3]]{

SINGLE CHOICE

W15

Do you think that free trade with other countries mostly helps British consumers or mostly hurts British consumers or does it have no effect on consumers?

- ¹ O Helps a great deal
- o Helps a little
- ³ O No effect either way
- ⁴ O Hurts a little
- ^⁵ O Hurts a great deal
- 99 O Don't know

noDealEmotions if getsHuddy==1 and country in [1,3]] MULTIPL

W15

How does the prospect of leaving the EU **without a deal** make you feel? *Tick all that apply*

ROWS

noDealEmotions_1 Angry

noDealEmotions_2 Happy

noDealEmotions_3 Disgusted

noDealEmotions_4 Hopeful

noDealEmotions_5 Uneasy

noDealEmotions_6 Confident

noDealEmotions_7 Afraid

noDealEmotions_8 Proud

noDealEmotions_9 Relieved

noDealEmotions_10 No feelings

Don't know

ns_sec

Multiwave: W1W2W3W4W5 & W6W7W8W9 W19 W20 W21 W22 W23

(See introduction for details about the multiwave top up variable wave suffix coding)

National Statistics Socio-economic classification operational categories based on Standard Occupational Classifications 2010 (SOC2010)

- ¹⁰ Employers in large establishments
- ²⁰ O Higher managerial and administrative occupations
- ³¹ O L3.1 Traditional employees
- ³² O L3.2 New employees
- ³³ O L3.3 Traditional self-employed
- O L3.4 New self-employed
- ⁴¹ O L4.1 Traditional employees
- ⁴² O L4.2 New employees
- ⁴³ O L4.3 Traditional self-employed
- ⁴⁴ O L4.4 New self-employed
- ⁵⁰ O Lower managerial and administrative occupations
- ⁶⁰ Higher supervisory occupations
- ⁷¹ O L7.1 Intermediate clerical and administrative occupations
- ⁷² O L7.2 Intermediate sales and service occupations
- ⁷³ O L7.3 Intermediate technical and auxiliary occupations
- ⁷⁴ O L7.4 Intermediate engineering occupations
- ⁸⁰ O Employers in small organisations
- ⁸¹ O L8.1 Employers in small establishments in industry, commerce, services etc.
- ⁸² O L8.2 Employers in small establishments in agriculture
- 90 Own account workers

- ⁹¹ O L9.1 Own account workers (non-professional)
- ⁹² O L9.2 Own account workers (agriculture)
- O Lower supervisory occupations
- ¹¹¹ O L11.1 Lower technical craft occupations
- ¹¹² O L11.2 Lower technical process operative occupations
- ¹²¹ O L12.1 Semi-routine sales occupations
- ¹²² O L12.2 Semi-routine service occupations
- ¹²³ O L12.3 Semi-routine technical occupations
- ¹²⁴ O L12.4 Semi-routine operative occupations
- ¹²⁵ O L12.5 Semi-routine agricultural occupations
- ¹²⁶ O L12.6 Semi-routine clerical occupations
- ¹²⁷ O L12.7 Semi routine childcare occupations
- O L13.1 Routine sales and service occupations
- ¹³² O L13.2 Routine production occupations
- ¹³³ O L13.3 Routine technical occupations
- O L13.4 Routine operative occupations
- O L13.5 Routine agricultural occupations

ns_sec_analytic

ns_sec_ analytic

Multiwave: W1W2W3W4W5 & W6W7W8W9 W19 W20 W21 W22 W23

(See introduction for details about the multiwave top up variable wave suffix coding)

National Statistics Socio-economic classification analytic classes based on Standard Occupational Classifications 2010 (SOC2010)

- Employers in large organisations and higher managerial
- ¹² O Higher professional occupations
- ²⁰ O Lower professional and managerial and higher supervisory
- 30 O Intermediate occupations
- ⁴⁰ Employers in small organisations and own account workers
- ⁵⁰ O Lower supervisory and technical occupations
- ⁶⁰ Semi-routine occupations
- ⁷⁰ Routine occupations

ns sec parent

ns_sec_parent

W22

National Statistics Socio-economic classification operational categories based on Standard Occupational Classifications 2010 (SOC2010)

- ¹⁰ O Employers in large establishments
- ²⁰ O Higher managerial and administrative occupations
- O L3.1 Traditional employees
- ³² O L3.2 New employees
- ³³ O L3.3 Traditional self-employed
- O L3.4 New self-employed
- ⁴¹ O L4.1 Traditional employees
- ⁴² O L4.2 New employees
- ⁴³ O L4.3 Traditional self-employed
- ⁴⁴ O L4.4 New self-employed
- ⁵⁰ Lower managerial and administrative occupations
- 60 O Higher supervisory occupations
- ⁷¹ O L7.1 Intermediate clerical and administrative occupations
- ⁷² O L7.2 Intermediate sales and service occupations
- ⁷³ O L7.3 Intermediate technical and auxiliary occupations
- ⁷⁴ O L7.4 Intermediate engineering occupations
- ⁸⁰ O Employers in small organisations
- ⁸¹ O L8.1 Employers in small establishments in industry, commerce, services etc.
- ⁸² O L8.2 Employers in small establishments in agriculture
- 90 Own account workers
- ⁹¹ O L9.1 Own account workers (non-professional)

- ⁹² O L9.2 Own account workers (agriculture)
- O Lower supervisory occupations
- ¹¹¹ O L11.1 Lower technical craft occupations
- O L11.2 Lower technical process operative occupations
- O L12.1 Semi-routine sales occupations
- ¹²² O L12.2 Semi-routine service occupations
- O L12.3 Semi-routine technical occupations
- ¹²⁴ O L12.4 Semi-routine operative occupations
- ¹²⁵ O L12.5 Semi-routine agricultural occupations
- ¹²⁶ O L12.6 Semi-routine clerical occupations
- ¹²⁷ O L12.7 Semi routine childcare occupations
- O L13.1 Routine sales and service occupations
- ¹³² O L13.2 Routine production occupations
- O L13.3 Routine technical occupations
- O L13.4 Routine operative occupations
- ¹³⁵ O L13.5 Routine agricultural occupations

ns_sec_analytic_parent

ns_sec_ analytic_parent

W22

National Statistics Socio-economic classification analytic classes based on Standard Occupational Classifications 2010 (SOC2010)

- ¹¹ O Employers in large organisations and higher managerial
- ¹² O Higher professional occupations
- ²⁰ O Lower professional and managerial and higher supervisory
- ³⁰ Intermediate occupations
- ⁴⁰ O Employers in small organisations and own account workers
- ⁵⁰ O Lower supervisory and technical occupations
- ⁶⁰ Semi-routine occupations
- ⁷⁰ Routine occupations

onscode

onscode

W15W16

Office for National Statistics parliamentary constituency identifier

respdate

respdate

W5W8W12W19

Response date (for rolling waves)

CampaignDay

CampaignDay

W5W8W12W19

Numeric campaign response day (for rolling waves)

riskScale

riskScale W8W20

We will now ask you to imagine four different situations. Each time we will ask you to choose between a guaranteed payment and an even (50-50) chance of getting £300 or getting nothing.

Please imagine the following situation. You can choose between a guaranteed payment of...., or having an even (50-50) chance of getting £300 or getting nothing.

(The first round is a choice between a 50/50 chance of £300 or a guaranteed payment of £160. Subsequent rounds are determined by choices made in the previous rounds. The routing of the rounds and the final score as coded in the riskScale variable is shown below, higher scores mean more risk taking)

Round A	Round B	Round C	Round D	riskScale
			300	16
			300	15
		300		
		280		
			300	14
			260	13

300

300 4 60 3

300 2

20 1

changeView

changeView W12W13

W12: Has anything happened in the last few days that has changed your view of any of the main political parties?

W13: Did anything happen during the election campaign that changed your view of any of the main political parties?

- ° o No
- ¹ o Yes
- 99 O Don't know

changeViewDetail

changeViewDetail

W12W13

And, what was that? (Please write in)

taxSpend GRID W14 W15W18W20W2

Using the 0 to 10 scale below, where the end marked 0 means that government should *cut taxes a lot and spend much less on health and social services*, and the end marked 10 means that government should *raise taxes a lot and spend much more on health and social services*, where would you place yourself and the other parties on this scale?

Using the 0 to 10 scale below, where the end marked 0 means that government should <i>cut taxes a lot and spend much less on health and social services</i>, and the end marked 10 means that government should <i>raise taxes a lot and spend much more on health and social services</i>, where would you place <i>yourself</i> on this scale? W15W18W20W21

taxSpendSelf Yourself W15W18W20W22W23W25

taxSpendCon Conservatives W15W18W20W21W23W25

taxSpendLab Labour W15W18W20W21W23W25

taxSpendLD Liberal Democrats

taxSpendUKIP UKIP

taxSpendSNP if country==2 SNP

taxSpendPC if country==3 Plaid Cymru

taxSpendGreen Greens

0	0	0 – Government should cut taxes a lot and spend much less on health and social services
1	0	1
2	0	2
3	0	3
4	0	4
5	0	5
6	0	6
7	0	7
8	0	8
9	0	9
10		10 – Government should increase taxes a lot and spend much more on health and social services
9999	0	Don't know

overseasAid

nhsEU DYNGRID W14

The government will spend £350 million more every week on the NHS as a result of Brexit

Roworder randomize

ROWS nhsEU	Britain should	d stop all government spending on	overseas aid
1		o Strongly disagree	
2		o Disagree	
3		O Neither agree nor disagree	
		4 0	А
	5	O Strongly agree	
9999		o Don't know	

homeOwn

homeOwn

homeOwn	SINGLE CHOICE	W14
Which of these applies to your home?		

Owned outright Own with a mortgage Rented from local authority Rented from private landlord It belongs to a housing Association Don't know

homeOwn2	SINGLE CHOICE	W23W25	
Which of these applies to your home?			

I live rent free in a family member or friend's home I own it outright I own it with a mortgage I rent it from a local authority I rent it from a private landlord I rent it from a Housing Association Don't know

homeamtb

homeAmtb if homeOwn==1 or homeOwn==2

SINGLE CHOICE W14W23W25

Please pick the approximate value of your home:

1	0	£0-£49,999
2	0	£50,000-£99,999
3	0	£100,000-£149,999
4	0	£150,000-£199,999
5	0	£200,000-£249,999
6	0	£250,000-£299,999
7	0	£300,000-£399,999
8	0	£400,000-£499,999
9	0	£500,000-£599,999
10	0	£600,000-£699,999
11	0	£700,000-£799,999
12	0	£800,000-£899,999
13	0	£900,000-£999,999
14	0	£1 million or above
9999	0	Don't know / Prefer not to say

buyHouseYear if (homeOwn2==1 or homeOwn2==2) and getsNewPlayground==1

{open-intrange 1900 2022 rows=1 cols=20 left="" dk =

W23

In what year did you first own a home?

homeFinance SINGLE CHOICE W23W25

If you needed it, how much money could someone in your family either lend or give you for a major purchase such as a house?

- 1 O No one in my family could lend me money
- 2 o Less than £5,000
- 3 o £5,000-£9,999
- 4 o £10,000-24,999
- 5 o £25,000-£49,999
- 6 o £50,000-£74,999
- 7 o £75,000-£99,999
- 8 o £100,000-£149,999
- 9 o £150,000-£199,999
- 10 o £200,000 or above
- 9999 O Don't know / Prefer not to say

inheritMoney SINGLE CHOICE W23W25

Are you likely to inherit any money or property in the future?

1 o Yes

0 o No

9999 o Don't know

inheritChangeCircs if inheritMoney==1

SINGLE CHOICE

W23W25

Will the inheritance be a major change to your financial circumstances?

9999 o Don't know

mortgagePayment

mortgagePayment if homeOwn==2

OPEN TEXTBOX

W14

Please estimate the proportion (%) of household income, after tax, spent on your mortgage per month:

secondHome

secondHome if homeOwn==1 or homeOwn==2

SINGLE CHOICE

W14

Do you and/or your partner (if applicable) own any other property?

- 2 Yes: I/we own another property with a mortgage
- 3 Yes: I/we own another property outright (without a mortgage)
- 9999 Don't know

secondHomeAmtb

secondHomeAmtb if secondHome==2 or secondHome==3

SINGLE CHOICE W14

Please pick the approximate value of your second home:

- 1 0 £0-£49,999
- 2 0 £50,000-£99,999
- 3 £100,000-£149,999 0
- £150,000-£199,999 4 0
- 5 £200,000-£249,999 0
- £250,000-£299,999 6 0
- 7 £300,000-£399,999
- 8 0 £400,000-£499,999
- 9 0 £500,000-£599,999
- 10 £600,000-£699,999 0
- £700,000-£799,999 11 0
- £800,000-£899,999 12 0
- £900,000-£999,999 13 0
- £1 million or above 14
- 9999 Don't know / Prefer not to say

rentPayment

rentPayment if homeOwn==3 or homeOwn==5

OPEN TEXTBOX

W14

Please estimate the proportion (%) of your household income, after tax, spent on your rent per month:

buyHomeFuture

buyHomeFuture if homeOwn==3 or homeOwn==4 or homeOwn==5

SINGLE CHOICE W14W23W25

Do you expect to be able to purchase a home in the next 5 to 10 years?

- 1 O I do not want to purchase a home
- 2 O No, I will not be able to purchase a home
- 3 O Yes, I will be able to buy with a mortgage
- 4 o Yes, I will be able to buy a home outright
- 5 o Other
- 9999 O Don't know / Prefer not to say

savings

savings SINGLE CHOICE W14W23W25

Do you and/or your partner (if applicable) have any savings?

- 1 o Yes
- 0 o No
- 9999 O Don't know / Prefer not to say

savingsAmtb

secondHomeAmtb if savings==1

SINGLE CHOICE

W14W23W25

Please pick the approximate value of your household savings:

1	0	£0-£99
2	0	£100-£499
3	0	£500-£999
4	0	£1,000-£1,999
5	0	£2,000-£2,999
6	0	£3,000-£4,999
7	0	£5,000-£9,999
8	0	£10,000-£14,999
9	0	£15,000-£19,999
10	0	£20,000-£29,999
11	0	£30,000-£39,999
12	0	£40,000-£49,999
13	0	£50,000-£74,999
14	0	£75,000-£999,999
15	0	£100,000-£149,999
16	0	£150-000-£199,999

£200,000 or above

Don't know / Prefer not to say

debt

9999 0

17

debt

SINGLE CHOICE

W14

Do you and/or your partner (as applicable) have any debts, not including a mortgage or student loans?

- 1 o Yes
- 0 o No
- 9999 O Don't know / Prefer not to say

debtAmtb

debtAmtb if debt==1 SINGLE CHOICE W14 Please pick the approximate value of your household savings: 1 0 £0-£99 2 0 £100-£499 3 0 £500-£999 £1,000-£1,999 4 0 5 £2,000-£2,999 0 6 £3,000-£4,999 0 7 £5,000-£9,999 0 £10,000-£14,999 8 0 9 £15,000-£19,999 0 10 0 £20,000-£29,999 £30,000-£39,999 11 0 £40,000-£49,999 12 0 13 £50,000-£74,999 0 £75,000-£999,999 14 0 15 £100,000-£149,999 0 £150-000-£199,999 16 0 £200,000 or above 17

studentloan

9999

studentloan	SINGLE CHOICE	W14
Do you currently have a student loan?		

```
1 o Yes
```

0 o No

9999 O Don't know / Prefer not to say

Don't know / Prefer not to say

borrowEssentials

borrowEssentials

SINGLE CHOICE W14W23W25

Have you needed to borrow money in the last year to pay for household bills, groceries, or other essential day-to-day items?

- 1 o Yes
- 0 o No
- 9999 O Don't know / Prefer not to say

smallEmergency

smallEmergency

MULTIPLE CHOICE

W14

Suppose that you have an emergency expense that costs £300. Based on your current financial situation, how would you pay for this expense? *Please select all that apply*

- 1 O Use savings / current account
- 2 o Take out a loan
- 3 o Sell something
- 4 o Borrow from friends or family
- 5 O I could not come up with £300 right now
- 9999 o Don't know

smallEmergency2

smallEmergency2

MULTIPLE CHOICE

W23W25

Suppose that you have an emergency expense that costs £300. Based on your current financial situation, how would you pay for this expense? *Please select all that apply*

1	0	Use savings / current account
6	0	Put it on a credit card and pay it off over time
2	0	Take out a loan
3	0	Sell something
4	0	Borrow from friends or family
5	0	I could not come up with £300 right now
9999	0	Don't know

numChildren

numChildren	SINGLE CHOICE	W14	
How many children do you have (including adult children)?			

- 0 0 0 1 2 2 3 0 3 4 0 4
- 5 O More than 5

Prefer not to say

youngestChild

9999

youngestChild if numChildren = 1,2,3,4,5,6	OPEN TEXTBOX	W14
What is the age of your youngest child?		

oldestChild

oldestChild if numChildren = 2,3,4,5,6	OPEN TEXTBOX	W14
What is the age of your oldest child?		

worryEconSecurity

worryEconSecurity

SINGLE CHOICE

W14W23W24 W25

How worried are you about your and your family's economic security?

0	0	0 – Not worried at all
1	0	1
2	0	2
3	0	3
4	0	4
5	0	5
6	0	6
7	0	7
8	0	8
9	0	9
10	0	10 – Very worried

9999 o Don't know

moreParl

moreParl MULTIPLE W14

From which of the following groups, if any, would you most like to see more MPs in Parliament be drawn? *Please select up to two*.

ROWS

moreParl_1	People who come from the area they represent
moreParl_2	Working-class people
moreParl_3	Women
moreParl_4	People with disabilities
moreParl_5	Young people under 30
moreParl_6	Ethnic minorities
moreParl_7	Christians
moreParl_8	Gay, lesbian, bisexual or, transgender people (LGBT)
moreParl_9	Muslims
moreParl_10	People with university degrees
moreParl_111	None of these

- ¹ o Yes
- ° o No
- 99 O Don't know

propMP1

propMP1 PLACEMENT W14

Roughly what proportion of MPs in the Westminster Parliament do you think are the following?

ROWS

propMPLocal From the area they represent

propMPWC Working-class

propMPFemale Female

propMPDisab Disabled

propMPYoung Under 30

COLUMNS

° o 0- None of them

o 100- All of them

99 O Don't know

propMP2

propMP2

PLACEMENT W14

And roughly what proportion of Westminster MPs do you think are the following?

ROWS

propMPRace Ethnic minority

propMPChrist Christian

propMPLGBT LGBT

propMPMuslim Muslim

propMPDegree University educated

COLUMNS

° o 0- None of them

 $^{10}_{0}$ o 100- All of them

99 O Don't know

imp Self Grid

impSelfGrid

DYNAMIC GRID

W14

How important are the following to your sense of who you are?

ROWS

impOcc Your occupation

impRace Your ethnic or racial background

impRelig Your religion

impLocal Your local area

impGender Your gender

impAge Your age and life stage

impEd Your level of education

impGay Your sexual orientation

- ¹ O Not at all important
- ² O Not very important
- ³ O Important
- ⁴ O Very important
- 99 O Don't know

groupempathy

groupempathy

DYNAMIC GRID

W14

We are interested in how you feel about people from other groups in our society. How well do the following phrases describe you?

ROWS

groupempathy1 I sometimes try to better understand people of other racial or ethnic groups by imagining how things look from their perspective.

groupempathy2 Before criticizing somebody from another racial or ethnic group, I

try to imagine how I would feel if I were in their place.

groupempathy3 I often have tender, concerned feelings for people from another

racial or ethnic group who are less fortunate than me.

groupempathy4 When I see someone being taken advantage of due to their race or

ethnicity, I feel protective towards them.

- ¹ O Does not describe me well at all
- ² O Describes me slightly well
- ³ O Describes me moderately well
- o Describes me very well
- O Describes me extremely well

basicEmpathy

basicEmpathy DYNAMIC GRID W14W20

How much do you agree or disagree with the following statement?

ROWS

empathy1 I can usually figure out when my friends are scared

empathy2 I can usually realize quickly when a friend is angry

empathy3 I can usually figure out when people are cheerful

empathy4 I am not usually aware of my friends' feelings

empathy5 When someone is feeling 'down' I can usually understand how they

feel

empathy6 After being with a friend who is sad about something, I usually feel

sad

empathy7 My friends' unhappiness doesn't make me feel anything

empathy8 Other people's feelings don't bother me at all

empathy9 I don't become sad when I see other people crying

empathy10 My friends' emotions don't affect me much

- o Strongly disagree
- ² o Disagree
- ³ o Agree
- o Strongly agree
- o Don't know

childvalues

childvalues MULTIPLE W14

Here is a list of qualities that children can be encouraged to learn at home. Which, if any, do you consider to be especially important? *Please choose up to five*

ROWS

childvalues_1 Independence

childvalues_2 Hard work

childvalues_3 Feeling of responsibility

childvalues_4 Imagination

childvalues_5 Tolerance and respect for other people

childvalues_6 Thrift, saving money and things

childvalues_7 Determination, perseverance

childvalues_8 Relgious faith

childvalues_9 Unselfishness

childvalues_10 Obedience

- o Yes
- ° 0 No
- 99 O Don't know

zeroSum

zeroSum	DVNAMIC GRID	W14
	DYNAMIC GRID	VV 14

How much do you agree or disagree with the following statement?

ROWS

zeroSum7 The only way to make someone better off is to make someone else

worse off

zeroSum11 Everyone can be a winner at the same time

zeroSum 5 Life isn't about winners and losers, everyone can do well

zeroSum9 There are ways to make everyone better off without anyone losing

out

zeroSum1 One person's loss is another person's gain

zeroSum4 There's only so much to go around. Life is about how big a slice of

the pie you can get.

- ¹ O Strongly disagree
- o Disagree
- Neither agree nor disagree
- ⁴ o Agree
- o Strongly agree
- 99 O Don't know

forced Subj Class

forcedSubjClass
SINGLE CHOICE
W14

If you had to choose, would you say your are...

o Middle class

o Working class

KnowGridF2F

knowf2fGrid DYNAMIC GRID W11 W12W14W15W17

Please tell me if you think that the following statements are true or false. If you don't know, just say so and skip to the next one.

ROWS

knowf2f1 Polling stations close at 10.00pm on election day.

knowf2f2 No-one may stand for parliament unless they pay a deposit.

knowf2f3 Only taxpayers are allowed to vote in a general election.

knowf2f4 The Liberal Democrats favour a system of proportional

representation for Westminster elections.

knowf2f5 MPs from different parties are on parliamentary committees.

knowf2f6 The number of members of parliament is about 100

- o False
- ¹ o True
- 99 O Don't know

handleCorona SINGLE W20W21W22W23

How well do you think the UK Government has handled the coronavirus outbreak in Britain?

- ¹ O Very badly
- ² O Fairly badly
- ³ O Neither well nor badly
- ^⁴ o Fairly well
- ⁵ o Very well
- 99 O Don't Know

handleCoronaLab

SINGLE

W20W21W22W23

How well do you think a Labour Government would have handled the coronavirus outbreak in Britain?

- ¹ O Very badly
- ² O Fairly badly
- ³ Neither well nor badly
- ⁴ Fairly well
- ⁵ o Very well
- 99 O Don't Know

coronaMeasures MULTIPLE W20W21

Which of these measures, if any, do you think Britain should currently be taking to tackle coronavirus? *Please tick all that apply*

ORDER = RANDOMIZE

coronaMeasures_1	Encouraging people to wash their hands more often	
coronaMeasures_2	Recommending people keep more than two metres away from other people	
coronaMeasures_3	Only allowing essential shops (e.g. supermarkets, pharmacies, post offices etc) to stay open	
coronaMeasures_4	Banning people from leaving their homes except for essential work, grocery shopping and accessing medical care	
coronaMeasures_5	Banning gatherings of more than two people	
coronaMeasures_none	None of these	
0 0	Yes	
¹ O	No	
99 99 O	Don't Know	

coronaMeasures2 MULTIPLE W20W21W22

And which of these measures, if any, do you think Britain should currently be taking to tackle coronavirus? *Please tick all that apply*

ORDER = RANDOMIZE		
coronaMeasures2_1	Imprisoning people who do not follow the coronavirus rules	
coronaMeasures2_2	Fining people who do not follow the coronavirus rules	
coronaMeasures2_3	Closing schools	
coronaMeasures2_4	Requiring people to wear masks in public	
corona Measures 2_5	Asking people to download an app to track who they have been in contact with	
coronaMeasures2_none	None of these	
0 0	Yes	
1 0	No	
99 99 O	Don't Know	

coronaMeasures3 MULTIPLE W22

And which of these measures, if any, do you think Britain should currently be taking to tackle coronavirus? *Please tick all that apply*

ORDER = RANDOMIZE

coronaMeasures3_1	Requiring proof of vaccination ('vaccine passports') to attend pubs, restaurants and entertainment venues		
coronaMeasures3_2	Requiring frontline NHS staff to get vaccinated		
coronaMeasures3_3	Requiring children to wear masks in schools		
coronaMeasures3_4	Encouraging people to work from home where possible		
coronaMeasures3_5	Banning non-essential international travel		
coronaMeasures3_none	None of these		
0 0	Yes		
¹ O	No		
99 99 O	Don't Know		

govtHandlingGrid

DYNAMIC GRID Roworder = randomize

W20W21W22

How well do you think the UK government has handled:

\Box	\cap	1 /	10
ĸ	U	V	V۵

govtHandlelockdown W20W21W22

The coronavirus lockdown

govtHandlePPE W20W21W22

The provision of Personal Protective Equipment (PPE) for health

workers

govtHandleTesting W20W21W22

The testing of the population for coronavirus

govtHandleTrace W21W22

Tracing the contacts of people testing positive for coronavirus

govtHandleVaccine W21W22 The roll out of the coronavirus vaccines

- Very badly
- Fairly badly
- Neither well nor badly
- o Fairly well
- o Very well
- Don't Know

ukCOVIDPerform

SINGLE

W21

How well has the UK performed overall in dealing with the coronavirus crisis?

- ¹ O Very badly
- ² O Quite badly
- Neither well nor badly
- ^⁴ Quite well
- ^⁵ o Very well
- 99 O Don't Know

greenBMarkDV

GRID

Roworder = randomize

W21

To what extent are the following the result of decisions taken by the UK government?

ROWS

deathTollGovFaultDV The coronavirus lockdown

vaccineGovFaultDV The provision of Personal Protective Equipment (PPE) for health

workers

covidalIDV The testing of the population for coronavirus

- Not at all due to government decisions
- ¹⁰ O Entirely due to government decisions
- ³ O Neither well nor badly
- 99 O Don't Know

brexitExpVaccine if brexitExp ==1

SINGLE Roworder = randomize

W21

It is now more than a year since the UK left the European Union. Some people have argued that being outside of the EU has allowed Britain to move quickly in rolling out COVID-19 vaccinations. By the end of April, 51% of the UK population had received at least one dose of a COVID-19 vaccination, compared to only 24% of the EU population.

Regardless of how you voted in the 2016 referendum, do you think Brexit has been good or bad for Britain?

- O Mainly bad
- ² O Slightly more bad than good
- ³ O Equally good and bad
- O Slightly more good than bad
- o Mainly good
- 99 O Don't Know

brexitExpTrade if brexitExp ==2

SINGLE Roworder = randomize

W21

It is now more than a year since the UK left the European Union. Some people have argued that being outside of the EU has harmed the British economy. In January 2021, exports of goods to the EU fell by £5.6 billion (40.7%).

Some people have argued that being outside of the EU has harmed the EU fell by £5.6 billion (40.7%).

Some people have argued that being outside in the EU has harmed the EU fell by £5.6 billion (40.7%).

Some people have argued that being outside in the EU has harmed the EU fell by £5.6 billion (40.7%).

Some people have argued that being outside in the EU has harmed the EU fell by £5.6 billion (40.7%).

Some people have argued that being outside in the EU has harmed the EU fell by £5.6 billion (40.7%).

Some people have argued that being outside in the EU has harmed the EU fell by £5.6 billion (40.7%).

Some people have argued that being outside in the EU has harmed the EU fell by £5.6 billion (40.7%).

Some people have argued that being outside in the EU has harmed the EU has ha

- O Mainly bad
- Slightly more bad than good
- ³ O Equally good and bad
- O Slightly more good than bad
- o Mainly good
- 99 O Don't Know

handleCoronavirusRetro

SINGLE

W21

Thinking back to *this time last year*, how well do you think the UK Government had handled the coronavirus outbreak in Britain?

- 5 o Very well
- ⁴ o Fairly well
- ³ O Neither well nor badly
- ² O Fairly badly
- ¹ O Very badly
- 99 O Don't Know

strainHandle

SINGLE

W21

Some scientists think that alternative strains of the coronavirus may be partially resistant to the vaccine, and additional measures may be required to control the virus. How well do you think the UK government would handle new strains of coronavirus?

- 5 o Very well
- ⁴ Fairly well
- o Neither well nor badly
- ² O Fairly badly
- ¹ O Very badly
- 99 O Don't Know

handleCoronavirusRetro

SINGLE W21

Thinking back to *this time last year*, how well do you think the UK Government had handled the coronavirus outbreak in Britain?

- 0 O Not at all due to government decisions
- ¹⁰ O Entirely due to government decisions
- ³ O Neither well nor badly
- 99 O Don't Know

scotGovtHandle if country==2

DYNAMIC GRID Roworder = randomize

W20W21W22

How well do you think the **Scottish government** has handled:

R	\cap	١	٨	15
п	U	١,	/\	13

scotgovtHandlelockdown The coronavirus lockdown

W20W21W22

scotgovtHandlePPE

W20W21W22

The provision of Personal Protective Equipment (PPE) for health

workers

scotgovtHandleTesting

W20W21W22

The testing of the population for coronavirus

scotgovtHandleVaccine

W21W22

The roll out of the coronavirus vaccines

Very badly

- Fairly badly
- Neither well nor badly
- o Fairly well
- o Very well
- Don't Know

welshGovtHandle if country==3

DYNAMIC GRID Roworder = randomize

W20W21

How well do you think the **Welsh government** has handled:

D	\cap	١,	10
п	U	v	VЭ

welshgovtHandlelockdown

W20W21

The coronavirus lockdown

welshgovtHandlePPE W20W21

The provision of Personal Protective Equipment (PPE) for health

workers

welsh govt Handle Testing

W20W21

The testing of the population for coronavirus

welshgovtHandleTrace W21

Tracing the contacts of people testing positive for coronavirus

welshgovtHandleVaccine W21

The roll out of the coronavirus vaccines

- ¹ O Very badly
- ² O Fairly badly
- ³ O Neither well nor badly
- ^⁴ o Fairly well
- ⁵ o Very well
- 99 O Don't Know

worriedCoronaGrid	GRID	W20	
How worried are you about			

ROWS

worryCoronaHealth You, or someone you are close to, catching coronavirus

worryCoronaEcon The impact of coronavirus on the economy

worryCoronaPub The impact of coronavirus on your way of life

- ° 0: Not at all worried
- ¹ 0 1
- 2 0 2
- ³ 0 3
- 4 0 4
- ⁵ 0 5
- 6 0 6
- ⁷ 0 7
- 8 0 8
- 9 0 9
- ¹⁰ o 10: Extremely worried
- 99 O Don't Know

cvEcon GRID W20W21W22W23

Some people think that the government should do everything it can to **reduce the number of coronavirus infections**, even if it greatly damages the economy. Others think that the government should try to **save the economy**, even if it increases the number of coronavirus infections. Where would you place yourself and the parties on this scale?

ROWS		
cvEcor	Self	Yourself
cvEcor	nCon	Conservatives
cvEcor	nLab	Labour
cvEcor	nLD	Liberal Democrats (not W23)
cvEcor	SNP if country==2	SNP
cvEcor	PC if country==3	Plaid Cymru (not W23)
cvEcor	nGreen	Greens (not W23)
cvEcor		Reform UK W21W22
0 0	0: Reduce infections even	
¹ 0	1	
² O	2	
3 O	3	
⁴ O	4	
⁵ O	5	
6 O	6	
⁷ O	7	
8 O	8	
⁹ O	9	
¹⁰ O	10: Save the economy eve	n if it increases infections

cvFreedom		
eti i eeeeeiii	GRID	W/20
	GIND	V V Z U

Some people think that the government should do everything it can to reduce the number of coronavirus infections, even if it means placing **restrictions on personal freedom**. Others think that **personal freedom should be protected**, even if it increases the number of coronavirus infections. Where would you place yourself on this scale?

	$\overline{}$	١.	A /	-
к	u	W	W	`

CV		domyourself Yourself
0	0	0: Restrict personal freedom to reduce infections
1	0	1
2	0	2
3	0	3
4	0	4
5	0	5
6	0	6
7	0	7
8	0	8
9	0	9
10	0	10: Protect personal freedom even if it increases infections
99 99	0	Don't Know

		DER = RANDOMIZE prona It	is every citizen's duty to follow the coronavirus rules
1	0	Strongly disagree	
2	0	Disagree	
3	0	Neither agree nor disagree	
4	0	Agree	
5	0	Strongly agree	
99 99	0	Don't Know	
m	ore	Childcare	MULTIPLE W21
		ou provided additional childca mic?	re because of school or nursery closures due to the coronavirus
1		Yes, a lot more	
2		Yes, a bit more	
3		No more than usual	

DYNGRID

W20

runningTheCountry

9999 Don't know

It is every citizen's duty to follow the coronavirus rules

dependentsCoronavirus	if
not [None of the above]	in
dependents	

SINGLE

W20

Are you spending more time caring for them since the coronavirus outbreak started?

0 O No

¹ o Yes

9999 o Don't know

workHomeCoronaSelf if workingStatus in [1,2,3,9]

SINGLE

W20

Have you started working from home as a result of the coronavirus outbreak?

0 O No

o Yes

³ o I already regularly worked at home

9999 o Don't know

workHomeCoronaPartner if workingStatusPartner in [1,2,3,9]

SINGLE W20

Have they started working from home as a result of the coronavirus outbreak?

- 0 O No
- ¹ o Yes
- ³ O They already regularly worked at home
- 9999 o Don't know

hhIncomeCorona

SINGLE

W20

Has your household monthly income changed since the coronavirus outbreak?

- o It is less than half of what it was
- o It has decreased by between a quarter and a half
- o It has decreased by less than a quarter
- 4 O It hasn't changed
- o It has increase
- 9999 o Don't know

covidLifeQual SINGLE W21

Overall, would you say that your quality of life during the coronavirus crisis in 2020 was higher or lower than normal?

- ¹ O Higher than normal times
- o About the same
- ³ O Lower than normal times
- o Don't know/prefer not to say

stoppedWork

MULTIPLE

W20

Has your household monthly income changed since the coronavirus outbreak?

stoppedWork_1 You personally

stoppedWork_2 Someone in your household

stoppedWork_1 Neither of these

11

o Yes

o No

9999 o Don't know

stoppedWorkPaySelf if 1 in stoppedWork

MULTIPLE

W20

Did you continue receiving some pay for that job while you stopped working?

o Received some pay

O Did not receive any pay

9999 o Don't know

stoppedWorkPayHH if 2 in stoppedWork

MULTIPLE

W20

You said that other members of your household were told to stop working. Did they continue receiving some pay for their job while they stopped working? *Tick all that apply*

stoppedWorkPayHH Received full pay

_1

stoppedWorkPayHH Received some pay

_2

stoppedWorkPayHH Did not receive any pay

_3

incomeGuaranteePersonal

GRID-check

W20

Have you personally or has someone else in your household received any of the following forms of government financial support *as a result of the coronavirus outbreak*?

ROWS

incomeGuaranteePersonal_1 Coronavirus Job Retention Scheme (for furloughed employees)

incomeGuaranteePersonal_2 Coronavirus Self Employment Income Support Scheme

incomeGuaranteePersonal_3 Universal credit

incomeGuaranteePersonal_4 Other state benefits

incomeGuaranteePersonal_111 No, none of these

° o No

¹ o Yes

incomeGuaranteeHH

GRID-check

W20

Have you personally or has someone else in your household received any of the following forms of government financial support *as a result of the coronavirus outbreak*?

ROWS

incomeGuaranteeHH_1 Coronavirus Job Retention Scheme (for furloughed employees)

incomeGuaranteeHH _2 Coronavirus Self Employment Income Support Scheme

incomeGuaranteeHH _3 Universal credit

incomeGuaranteeHH _4 Other state benefits

incomeGuaranteeHH _111 No, none of these

° 0 No

¹ o Yes

CVsuspect MULTIPLE W20W21W22W23

Regardless of whether they have been tested, do you think that any of the following have probably had coronavirus? *Tick all that apply*

CVsuspect _1	You
CVsuspect _2	Close family members (parent, grandparent, brother, sister, child, or partner)

CVsuspect _3 Anyone else you are very close to

CVsuspect _none None of these

° o No

ROWS

¹ o Yes

cvSeveritySelf if 1 in CVsuspect

SINGLE

W20W21W22W23

How badly were you affected?

ROWS

- ¹ O Could still do all daily activities
- O Had to stop some daily activities
- ³ O Most daily activities were not possible
- ⁴ O Required hospitalisatio
- ⁵ o Required ventilation

cvSeverityFamily if CVsuspect.has_any([2])

SINGLE W20W21

You said that a close family member probably had coronavirus. How badly were they affected? *If more than one person falls into the categories, pick the option that applies to the most seriously affected person*

- ¹ O Could still do all daily activities
- ² O Had to stop some daily activities
- O Most daily activities were not possible
- ⁴ O Required hospitalisatio
- ⁵ O Required ventilation
- ⁶ O They passed away
- 99 O Don't Know

cvSeverityClose if CVsuspect.has_any([3])

SINGLE W20W21

You said that someone else close to you probably had coronavirus. How badly were they affected? *If more than one person falls into the categories, pick the option that applies to the most seriously affected person*

ROWS

- ¹ O Could still do all daily activities
- O Had to stop some daily activities
- O Most daily activities were not possible
- O Required hospitalisatio
- ⁵ O Required ventilation
- O They passed away
- 99 O Don't Know

coronaDied if cvSeverityFamily!=6 and cvSeverityClose!=6

SINGLE W20W21

Has someone you personally know died as a result of coronavirus?

- o No
- ¹ o Yes
- 99 O Don't Know

CC	oror	naDied2		
			SINGLE	W22W23
На	as so	meone you personally know o	lied as a result of coronavirus?	
ROV	٧S			
0	0	No		
1	0	Yes		
99 99	0	Don't Know		
Vá	acci	nated	SINGLE	W21
На	NA V	ou received at least one dose		ked a vaccination appointment?
110	ive y	od received at least one dose	of a coronavirus vaccine or book	ked a vaccination appointment:
ROW				
0	0	No		
1	0	Yes, received a dose		
2	0	Yes, booked an appoint	tment	
99 99	0	Don't Know		

vaccinated2	SINGLE	W22
Have you received any coronavirus vaccine?		

ROWS

- ¹ O Yes, one dose
- ² O Yes, two doses
- ³ O Yes, three doses (a booster)
- ⁴ O I haven't received any coronavirus vaccine dose
- 99 O Don't Know

vaccinated3	SINGLE	W23
Have you received any coronavirus vaccine?		

- ¹ O Yes, one dose
- ² o Yes, two doses
- Yes, three or more doses (a booster/additional dose)
- ⁴ o I haven't received any coronavirus vaccine dose
- 99 O Don't Know

vaccineHesitant if vaccinated==3

SINGLE

W21

Would you take a coronavirus vaccine if it is offered to you?

ROWS

⁰ O No

o Yes

99 O Don't Know

hesitantReason if vaccineHesitant==2

MULTIPLE

W21W22

Which, if any, of the following reasons explain why you wouldn't take a vaccine for COVID-19 if it was offered to you? *tick all that apply*

- Official advice (from the government or my doctor) says it may not be safe for me to take it
- ² O I do not think it is safe
- ³ O I do not think it will work
- I am against vaccines in general
- 5 O I don't think I need it
- 6 O Other
- ⁰ O None of these
- 99 O Don't Know

highRiskMedical

MULTIPLE

W20W21

As far as you know, do any of the following conditions apply to you, close family members (parent, grandparent, brother, sister, child, or partner) or someone else you are very close to? <

</br/>>> Moderate to severe asthma<

condition<

br/>> Any condition which weakens your immune system<

br/>> Receiving treatment which weakens your immune system

which weakens your immune system<

br/>> Renal failure<

br/>> Liver disease<

hay other serious condition which is not well controlled<

br/>>

ROWS

highRiskMedical _1 You

highRiskMedical _2 Close family member(s)

highRiskMedical_3 Someone else you are very close to

highRiskMedical _111 None of these

⁰ o No

¹ o Yes

O Don't Know/Prefer not to say

highRiskLetter

MULTIPLE

W20

And have you, close family members (parent, grandparent, brother, sister, child, or partner) or anyone else you are very close to received a letter from the NHS telling them they were **at high risk from coronavirus**?

ROWS

highRiskLetter _1 You

highRiskLetter _2 Close family member(s)

highRiskLetter _3 Someone else you are very close to

highRiskLetter _111 None of these

° 0 No

¹ o Yes

99 O Don't Know/Prefer not to say

Some people feel the government should provide all the financial support large companies need to survive the coronavirus crisis. Other people feel the government should let large companies deal with the crisis on their own. Where would you place yourself on this scale?

0	0	Government should leave large companies to deal with the crisis on their own
2	0	
2	0	
3	0	
4	0	
5	0	
6	0	
7	0	
8	0	
9	0	
10	0	Government should provide all the financial support large companies need to survive the crisis
99 99	0	Don't Know

lockdownApproval

W20

In March, the government ordered a "lockdown" requiring people to stay at home most of the time to help reduce the spread of the coronavirus. A lockdown like this substantially reduces economic activity. How strongly do you support or oppose a lockdown being in place at this time?

0	0	Strongly oppose lockdown
2	0	
2	0	
3	0	
4	0	
5	0	
6	0	
7	0	
8	0	
9	0	
10	0	Strongly support lockdown
99	0	Don't Know

benchmarkCorona if getsBrandenburg==1

PLACEMENT

W20W21W22

How do you rate each of these countries' responses to the coronavirus outbreak?

order=randomize dk=1 benchCoronaUK UK benchCoronaSweden Sweden benchCoronaKorea South Korea benchCoronaGermany Germany benchCoronaChina China benchCoronaltaly Italy benchCoronaUSA USA Very bad 0 Very good 100 9999 Don't know

benchmarkCoronaExp if benchmarkExp==1

PLACEMENT

W21

According to World Health organisation data, COVID-19 has caused 127,500 deaths in the UK. How well do you think the UK has handled the coronavirus outbreak?

benchCoronaExpUK1		UK
0	0	Very poorly
100	0	Very well
9999	0	Don't know

benchmarkCoronaExp2 if benchmarkExp==2

PLACEMENT

W21

According to World Health organisation data, COVID-19 has caused 127,500 deaths in the UK, and 572,000 deaths in the USA. How well do you think the UK and USA have handled the coronavirus outbreak?

benchCoronaExpUK2		UK
benchCoronaExpUSA2		USA
0	0	Very poorly
100	0	Very well
9999	0	Don't know

benchmarkCoronaExp3 if benchmarkExp==3

PLACEMENT

W21

According to World Health Organisation data, COVID-19 has caused 1,900 deaths per million people in the UK. How well do you think the UK has handled the coronavirus outbreak?

benchCoronaExpUK3		UK
0	0	Very poorly
100	0	Very well
9999	0	Don't know

benchmarkCoronaExp4 if benchmarkExp==4

PLACEMENT

W21

According to World Health Organisation data, COVID-19 has caused 1,900 deaths per million people in the UK and 1,700 deaths per million people in the USA. How well do you think the UK and USA have handled the coronavirus outbreak?

benchCor	onaExpUK4	UK
benchCor	onaExpUSA4	USA
0	0	Very poorly
100	0	Very well
9999	0	Don't know

benchmarkVaccineExp1 if benchmarkExp==5

PLACEMENT

W21

According to official data, 51% of the UK population have received at least one dose of a COVID-19 vaccine. How well do you think the UK has handled the rollout of coronavirus vaccines?

benchVaccineExpUK1 UK

0 O Very poorly

100 o Very well

9999 O Don't know

benchmarkVaccineExp2 if benchmarkExp==6

PLACEMENT

W21

According to official data, 51% of the UK population have received at least one dose of a COVID-19 vaccine, whilst 44% of the US population have received at least one dose of a COVID-19 vaccine. How well do you think the UK and USA have handled the rollout of coronavirus vaccines?

benchVaccineExpUK2 UK

benchVaccineExpUSA2 USA

0	0	Very poorly
100	0	Very well
9999	0	Don't know

benchmarkVaccineExp3 if benchmarkExp==7

PLACEMENT

W21

According to official data, 23% of the UK population have been fully vaccinated against COVID-19. How well do you think the UK has handled the rollout of coronavirus vaccines?

benchVaccineExpUK3		UK
0	0	Very poorly
100	0	Very well
9999	0	Don't know

benchmarkVaccineExp4 if benchmarkExp==8

PLACEMENT

W21

According to official data, 23% of the UK population have been fully vaccinated against COVID-19, whilst 32% of the US population have been fully vaccinated against COVID-19. How well do you think the UK and USA have handled the rollout of coronavirus vaccines?

benchVaccineExpUK4 UK

benchVaccineExpUSA4 USA

0	0	Very poorly
100	0	Very well
9999	0	Don't know

shortages MULTIPLE W22W23W25

In the past two weeks, which of these things, if any, have you not been able to buy because they were not available? *Please tick all that apply*

ORDER = RANDOMIZE

shortages_1	Essential food items that you need on a regular basis
shortages_2	Other food items
shortages_3	Medicine
shortages_4	Fuel
shortages_5	Other
shortages_none	Everything I need has been available
0 0	Yes
1 0	No
99 99 O	Don't Know

handleUkraine SINGLE W23W25

How well do you think the **UK Government** has handled Britain's response to the Russian invasion of Ukraine?

- ¹ O Very badly
- ² O Fairly badly
- ³ O Neither well nor badly
- ⁴ Fairly well
- 5 o Very well
- 99 O Don't Know

handleUkraineLab

SINGLE

W23W25

How well do you think a **Labour Government** would have handled Britain's response to the Russian invasion of Ukraine?

- ¹ O Very badly
- ² O Fairly badly
- ³ O Neither well nor badly
- ^⁴ Fairly well
- ^⁵ o Very well
- 99 O Don't Know

globalGoodOverall SINGLE W20W21

Do you think globalisation is a good or a bad thing?

- ¹ O Mainly bad
- ² o Slightly more bad than good
- ³ O Equally good and bad
- ⁴ o Slightly more good than bad
- ^⁵ o Mainly good
- 99 99 O Don't Know

globalGrid if getsNewPlayground==1

DYNGRID

W20W21

On balance, do you think the growth in the following things over the last few decades has been mainly good or bad?

Roworder ran	domize
--------------	--------

ROWS

globalTrade International trade

globalBanks International banking and finance

globalMigration International migration

globalTourism Global tourism

globalPlanes International air travel

globalFilms Access to films, TV, music and sport from other countries

globalBrands Multinational brands on high streets across the world (e.g. McDonalds, IKEA)

globalTalk Fast and cheap communication with people overseas

globalOrgs The influence of international organisations (e.g. the United Nations)

COLUMNS

- o Mainly bad
- o Slightly more bad than good
- ³ O Equally good and bad
- o Slightly more good than bad
- Mainly good
- 9999 O Don't Know

lifeSat SCALE W20W21W23

Overall, how satisfied are you with your life nowadays?

max 10: Completely satisfied min 0: Not at all satisfied

dk 9999

lifeWorthwhile SCALE W20W21W23

Overall, to what extent do you feel that the things you do in your life are worthwhile?

max 10: Completely worthwhile min 0: Not at all worthwhile

dk 9999

lifeHappy SCALE W20W21W23

Overall, how happy did you feel yesterday?

max 10: Completely happy

min 0: Not at all happy

dk 9999

lifeAnxiety SCALE W20W21W23

Overall, how anxious did you feel yesterday?

max 10: Completely anxious min 0: Not at all anxious

dk 9999

eq5d1 SINGLE W21

Please choose the option that best describes your health **today** in terms of **mobility**

- O I have no problems in walking about
- o I have slight problems in walking about
- I have moderate problems in walking about
- I have severe problems in walking about
- o I am unable to walk about
- o Don't know/prefer not to say

eq5d2 SINGLE W21

Please choose the option that best describes your health **today** in terms of **self-care**

- O I have no problems washing or dressing myself
- o I have slight problems washing or dressing myself
- ³ O I have moderate problems washing or dressing myself
- O I have severe problems washing or dressing myself
- o I am unable to wash or dress myself
- o Don't know/prefer not to say

eq5d3 SINGLE W21

Please choose the option that best describes your health **today** in terms of **usual activities** (e.g. work, study, housework, family or leisure activities).

- o I have no problems doing my usual activities
- ² O I have slight problems doing my usual activities
- o I have moderate problems doing my usual activities
- o I have severe problems doing my usual activities
- ⁵ O I am unable to do my usual activities
- o Don't know/prefer not to say

eq5d4 SINGLE W21

Please choose the option that best describes your health **today** in terms of **pain/discomfort**

- o I have no pain or discomfort
- o I have slight pain or discomfort
- O I have moderate pain or discomfort
- o I have severe pain or discomfort
- o I have extreme pain or discomfort
- o Don't know/prefer not to say

eq5d5 SINGLE W21

Please choose the option that best describes your health **today** in terms of **anxiety/depression**

- o I am not anxious or depressed
- o I am slightly anxious or depressed
- o I am moderately anxious or depressed
- o I am severely anxious or depressed
- 5 O I am extremely anxious or depressed
- o Don't know/prefer not to say

partygateGrid

DYNGRID

W23

How much do you agree or disagree with the following statements?

ROW ORDER = RANDOMIZE

partygateAnger The parties held at Downing Street during lockdown make me very angry

partygateCare Despite all the press coverage, the parties held at Downing Street during

lockdown really aren't that important

- o Strongly disagree
- ² o Disagree
- ³ O Neither agree nor disagree
- ⁴ o Agree
- o Strongly agree
- 99 O Don't Know

How much do you agree or disagree with the following statements?

homenorm

To be considered a success in life, a person needs to own their own home by the age of 40

Strongly disagree

Disagree

Neither agree nor disagree

Agree

Strongly agree

o Don't Know

Profile data

p_	d	isa	bi	lit∖
	_	9		

Profile ALL WAVES

Are your day-to-day activities limited because of a health problem or disability which has lasted, or is expected to last, at least 12 months?

- ¹ O Yes, limited a lot
- ² O Yes, limited a little
- ³ O No

p_education_age

Profile ALL WAVES

At what age did you finish full-time education?

- ¹ o 15 or under
- ² 0 16
- ³ 0 17-18
- 4 0 19
- ⁵ 0 20+
- ⁶ O Still at school/Full time student
- ⁷ O Can't remember
- ⁹⁷ O Not Applicable

p_education Profile ALL WAVES

What is the highest educational or work-related qualification you have?

- No formal qualifications
- Youth training certificate/skillseekers
- Recognised trade apprenticeship completed
- Clerical and commercial
- ⁵ City & Guilds certificate
- City & Guilds certificate advanced
- ⁷ O ONC
- ⁸ O CSE grades 2-5
- ° CSE grade 1, GCE O level, GCSE, School Certificate
- ¹⁰ O Scottish Ordinary/ Lower Certificate
- ¹¹ O GCE A level or Higher Certificate
- O Scottish Higher Certificate
- Nursing qualification (e.g. SEN, SRN, SCM, RGN)
- ¹⁴ O Teaching qualification (not degree)
- ¹⁵ O University diploma
- University or CNAA first degree (e.g. BA, B.Sc, B.Ed)
- University or CNAA higher degree (e.g. M.Sc, Ph.D)

- Other technical, professional or higher qualification
- ¹⁹ O Don't know
- ²⁰ O Prefer not to say

Recoded from p_education

1	No formal qualifications	1: No qualifications
2	Youth training certificate/skillseekers	2: Below GCSE
3	Recognised trade apprenticeship completed	3: GCSE
4	Clerical and commercial	2: Below GCSE
5	City & Guilds certificate	3. GCSE
6	City & Guilds certificate - advanced	4. A-Level
7	ONC	4. A-Level
8	CSE grades 2-5	2. Below GCSE
9	CSE grade 1, GCE O level, GCSE, School Certificate	3. GCSE
10	Scottish Ordinary/ Lower Certificate	3. GCSE
11	GCE A level or Higher Certificate	4. A-Level
12	Scottish Higher Certificate	4. A-Level
13	Nursing qualification (e.g. SEN, SRN, SCM, RGN)	5. Undergraduate
14	Teaching qualification (not degree)	5. Undergraduate
15	University diploma	5. Undergraduate
16	University or CNAA first degree (e.g. BA, B.Sc, B.Ed)	5. Undergraduate
17	University or CNAA higher degree (e.g. M.Sc, Ph.D)	6. Postgrad
18	Other technical, professional or higher qualification	. Missing
19	Don't know	. Missing
20	Prefer not to say	. Missing

p_edlevelUni

Profile W7 onwards

Recoded from p_education, using information from anyUni to disaggregate the "Other technical, professional or higher qualification" category

- ¹ O No qualifications
- ² O Below GCSE
- ³ O GCSE
- ⁴ o A-Level
- ^⁵ Undergraduate
- ⁶ O Postgraduate

partnereducation if marital in [1,2,3,4,5]

What is your partner's highest level of education?

- No formal qualifications
- ² Youth training certificate/skillseekers
- Recognised trade apprenticeship completed
- OCIerical and commercial
- ⁵ City & Guilds certificate
- City & Guilds certificate advanced
- ⁷ ONC
- ⁸ O CSE grades 2-5
- CSE grade 1, GCE O level, GCSE, School Certificate
- O Scottish Ordinary/ Lower Certificate
- ¹¹ O GCE A level or Higher Certificate
- O Scottish Higher Certificate
- Nursing qualification (e.g. SEN, SRN, SCM, RGN)
- o Teaching qualification (not degree)
- ¹⁵ O University diploma
- University or CNAA first degree (e.g. BA, B.Sc, B.Ed)

- University or CNAA higher degree (e.g. M.Sc, Ph.D)
- Other technical, professional or higher qualification
- ¹⁹ O Don't know
- ²⁰ O Prefer not to say

ParentEducation

W22 W23W25

What was the highest level of education that your \$parenttitle got?

- No formal qualifications
- ² O Youth training certificate/skillseekers
- ³ O Recognised trade apprenticeship completed
- ⁴ O Clerical and commercial
- ⁵ City & Guilds certificate
- City & Guilds certificate advanced
- ⁷ ONC
- ⁸ O CSE grades 2-5
- CSE grade 1, GCE O level, GCSE, School Certificate
- ¹⁰ O Scottish Ordinary/ Lower Certificate
- ¹¹ O GCE A level or Higher Certificate
- O Scottish Higher Certificate
- Nursing qualification (e.g. SEN, SRN, SCM, RGN)
- ¹⁴ O Teaching qualification (not degree)
- ¹⁵ O University diploma
- University or CNAA first degree (e.g. BA, B.Sc, B.Ed)

- University or CNAA higher degree (e.g. M.Sc, Ph.D)
- Other technical, professional or higher qualification
- ¹⁹ O Don't know
- ²⁰ O Prefer not to say

p_ethnicity

Profile ALL WAVES

To which of these groups do you consider you belong?

- O White British
- ² O Any other white background
- White and Black Caribbean
- White and Black African
- 5 O White and Asian
- 6 O Any other mixed background
- ⁷ Indian
- 8 O Pakistani
- 9 O Bangladeshi
- ¹⁰ O Any other Asian background
- ¹¹ O Black Caribbean
- ¹² O Black African
- O Any other black background
- ¹⁴ O Chinese
- ¹⁵ O Other ethnic group
- ¹⁶ O Prefer not to say

p_gross_household

Profile ALL WAVES

Gross HOUSEHOLD income is the combined income of all those earners in a household from all sources, including wages, salaries, or rents and before tax deductions. What is your gross household income?

- o under £5,000 per year
- ² o £5,000 to £9,999 per year
- £10,000 to £14,999 per year
- £15,000 to £19,999 per year
- £20,000 to £24,999 per year
- £25,000 to £29,999 per year
- ⁷ o £30,000 to £34,999 per year
- ⁸ o £35,000 to £39,999 per year
- £40,000 to £44,999 per year
- ¹⁰ £45,000 to £49,999 per year
- ¹¹ o £50,000 to £59,999 per year
- ¹² o £60,000 to £69,999 per year
- ¹³ £70,000 to £99,999 per year
- 14 0 £100,000 to £149,999 per year
- ¹⁵ o £150,000 and over
- ¹⁶ O Don't know
- o Prefer not to answer

p_gross_personal

Profile ALL WAVES

Gross PERSONAL income is an individual's total income received from all sources, including wages, salaries, or rents and before tax deductions...What is your gross personal income?

- o under £5,000 per year
- ² o £5,000 to £9,999 per year
- ³ o £10,000 to £14,999 per year
- £15,000 to £19,999 per year
- ² o £20,000 to £24,999 per year
- £25,000 to £29,999 per year
- ⁷ £30,000 to £34,999 per year
- ⁸ o £35,000 to £39,999 per year
- £40,000 to £44,999 per year
- ¹⁰ o £45,000 to £49,999 per year
- ¹¹ o £50,000 to £59,999 per year
- o £60,000 to £69,999 per year
- ¹³ o £70,000 to £99,999 per year
- ¹⁴ O £100,000 and over
- ¹⁵ O Don't know
- ¹⁶ O Prefer not to say

p_hh_size

Profile ALL WAVES

How many people, including yourself, are there in your household? Please include both adults and children.

¹ 0 **1**

² 0 2

³ 0 3

4 0 4

⁵ 0 5

⁶ 0 6

⁷ 0 7

8 o 8 or more

9 O Don't know

¹⁰ O Prefer not to say

p_hh_children	Profile ALL WAVE
	FIUIIC ALL WAVE

How many of the people in your household are under 18?

¹ 0 0

² 0 1

³ 0 2

4 0 3

⁵ 0 4

⁶ o 5 or more

⁷ o 6 or more

8 O Don't know

⁹ O Prefer not to say

p_housing Profile ALL WAVES

Do you own or rent the home in which you live?

- o Own − outright
- Own with a mortgage
- Own (part-own) through shared ownership scheme (i.e. pay part mortgage, part rent)
- Rent from a private landlord
- Rent from my local authority
- ⁶ O Rent from a housing association
- Neither I live with my parents, family or friends but pay some rent to them
- 8 O Neither I live rent-free with my parents, family or friends
- 9 Other

p_marital Profile ALL WAVES

What is your current marital or relationship status?

- ¹ O Married
- o In a civil partnership
- Separated but still legally married or in a civil partnership
- Living with a partner but neither married nor in a civil partnership
- ⁵ In a relationship, but not living together
- 6 O Single
- ⁷ O Divorced
- ⁸ O Widowed

p_paper_read Profile ALL WAVES

Which daily newspaper do you read most often?

- o The Express
- ² O The Daily Mail / The Scottish Daily Mail
- ³ O The Mirror / Daily Record
- The Daily Star / The Daily Star of Scotland
- ⁵ The Sun
- 6 O The Daily Telegraph
- 7 O The Financial Times
- ⁸ O The Guardian
- ⁹ O The Independent
- ¹⁰ O The Times
- ¹¹ O The Scotsman
- ¹² O The Herald (Glasgow)
- ¹³ O The Western Mail
- ¹⁴ O Other local daily morning newspaper
- ¹⁵ O Other Newspaper
- ¹⁶ O None

p_religion Profile ALL WAVES

Do you regard yourself as belonging to any particular religion, and if so, to which of these do you belong?

1	0	No, I do not regard myself as belonging to any particular religion.
2	0	Yes - Church of England/Anglican/Episcopal
3	0	Yes - Roman Catholic
4	0	Yes - Presbyterian/Church of Scotland
5	0	Yes - Methodist
6	0	Yes - Baptist
7	0	Yes – Orthodox Christian
8	0	Yes - Pentecostal (e.g. Assemblies of God, Elim Pentecostal Church, New Testament Church of God, Redeemed Christian Church of God)
9	0	Yes - Evangelical – independent/non-denominational (e.g. FIEC, Pioneer, Vineyard, Newfrontiers)
10	0	Yes - United Reformed Church
11	0	Yes - Free Presbyterian
12	0	Yes - Brethren
13	0	Yes - Judaism
14	0	Yes - Hinduism
15	0	Yes - Islam
16	0	Yes - Sikhism
17	0	Yes - Buddhism
18	0	Yes - Other
19	0	Prefer not to say

p_	_sex	uality		Profile ALL WAVES
W	hich	of the following best descr	ibes your sexuality?	
1	0	Heterosexual		
2	0	Gay or lesbian		
3	0	Bisexual		
4	0	Other		
5	0	Prefer not to say		
p	soc	grade		Profile ALL WAVES
Social Grade				
1	0	Α		
2	0	В		
3	0	C1		
4	0	C2		
5	0	D		

6 ○ E

⁷ O Refused

⁸ O Unknown

p_work_stat

Profile ALL WAVES

Which of these applies to you?

- O Working full time (30 or more hours per week)
- Working part time (8-29 hours a week)
- Working part time (Less than 8 hours a week)
- ⁴ O Full time student
- ⁵ Retired
- 6 O Unemployed
- ⁷ O Not working
- ⁸ O Other

p_parent

Profile W8W9W10W11W12W13W14W15 W16W17W18W19W20W21W22W23

Are you a parent or guardian?

- ¹ O Yes
- ² O No
- ³ O Prefer not to say/ Don't know

p_past_vote_2005

Profile

Thinking back to the General Election in May 2005, do you remember which party you voted for then - or perhaps you didn't vote?

- 1 O Conservative Party
- ² O Labour Party
- 3 O Liberal Democrats
- Scottish National Party
- ⁵ Plaid Cymru
- ⁶ O United Kingdom Independence Party (UKIP)
- ⁷ O Green Party
- 8 O British National Party (BNP)
- 9 Other
- 99 O Don't know

p_past_vote_2010

Profile

Thinking back to the General Election in May 2010, do you remember which party you voted for then - or perhaps you didn't vote?

- Occupation of the conservation of the conse
- ² O Labour Party
- 3 O Liberal Democrats
- Scottish National Party
- ⁵ Plaid Cymru
- O United Kingdom Independence Party (UKIP)
- ⁷ O Green Party
- ⁸ O British National Party (BNP)
- 9 Other
- 99 O Don't know

Which party did you vote for?

- Conservative
- ² O Labour
- ³ O Liberal Democrat
- Scottish National Party (SNP)
- ⁵ Plaid Cymru
- O United Kingdom Independence Party (UKIP)
- ⁷ O Green Party
- 8 O British National Party (BNP)
- 9 Other
- 99 O Don't know

Which party did you vote for in 2017?

- ¹ O Conservative
- ² O Labour
- 5 O Liberal Democrat
- Scottish National Party (SNP)
- ⁵ Plaid Cymru
- O UK Independence Party (UKIP)
- ⁷ Green Party
- 8 O British National Party (BNP)
- ⁹ Other
- 99 O Don't know

Which party did you vote for at the General Election in December 2019?

- ¹ O Conservative
- ² O Labour
- Liberal Democrat
- Scottish National Party (SNP)
- ⁵ Plaid Cymru
- ⁷ Green
- ⁹ Other
- ¹² O Brexit Party/Reform UK
- 99 O Don't know

p_turnout_2005

Profile

Talking to people about the General Election, on May 5th 2005, we have found that a lot of people didn't manage to vote. How about you — did you manage to vote in the General Election?

- ° O No, did not vote
- ¹ Yes, voted
- 99 O Don't know

p_turnout_2010

Profile

Talking to people about the General Election, on May 6th 2010, we have found that a lot of people didn't manage to vote. How about you – did you manage to vote in the General Election?

- O No, did not vote
- ¹ O Yes, voted
- 99 O Don't know

p_turnout_2015

Profile

Talking to people about the General Election, on May 7th 2015, we have found that a lot of people didn't manage to vote. How about you – did you manage to vote in the General Election?

- ⁰ No, did not vote
- ¹ Yes, voted
- 99 O Don't know

p_turnout_2017

Profile

Talking to people about the General Election in June 2017, we have found that a lot of people didn't manage to vote. How about you — did you manage to vote in the General Election?

- ° O No, did not vote
- Yes, voted
- 99 Don't know

p_turnout_2019

Profile

Talking to people about the General Election in December 2019, we have found that a lot of people didn't manage to vote. How about you – did you manage to vote in the General Election?

- O No, did not vote
- ¹ O Yes, voted
- 99 O Don't know

p_scot_const_vote_2011

Profile

Thinking about the constituency vote to the Scottish Parliament in 2011, how did you vote?

- I would/did not vote
- ¹ O Conservative
- ² O Labour
- ³ O Liberal Democrat
- Scottish National Party
- Other

p_scot_list_vote_2011

Profile

And thinking about the regional vote to the Scottish Parliament, how did you vote?

- O I would/did not vote
- Conservative
- ² O Labour
- ³ O Liberal Democrat
- Scottish National Party
- ⁷ O Green Party
- 9 Other

p_scot_const_vote_2016

Profile

Scottish constituency vote in 2016

- O I would/did not vote
- ¹ O Conservative
- ² O Labour
- 3 O Liberal Democrat
- Scottish National Party
- ° Other

p_scot_list_vote_2016

Profile

Scottish list vote in 2016

- O I would/did not vote
- Conservative
- ² O Labour
- ³ O Liberal Democrat
- Scottish National Party
- United Kingdom Independence Party (UKIP)
- ⁷ O Green Party
- 9 Other

p_welsh_const_vote_20 16

Profile

Welsh constituency vote in 2016

- ° I would/did not vote
- Oconservative
- ² O Labour
- ³ O Liberal Democrat
- ⁵ Plaid Cymru
- O United Kingdom Independence Party (UKIP)
- ° Other

p_welsh_list_vote_2016

Profile

Welsh list vote in 2016

- O I would/did not vote
- Conservative
- ² O Labour
- 3 O Liberal Democrat
- ⁵ Plaid Cymru
- United Kingdom Independence Party (UKIP)
- ⁷ Green Party
- 9 Other

p_eurefvote

Profile

In the Referendum in 2016 on whether Britain should remain in or leave the European Union, which way did you vote, or did you not vote?

- O I voted to Remain
- ² o I voted to Leave
- ³ O I did not vote
- ¹ Can't remember

p_vote_scot_ref Profil									
Scottish independence referendum vote 2014									
1	0	Voted Yes							
2	0	Voted No							
3	0	Did not vote							
4	0	Can't remember							
gender Profile									
Are you?									
1	0	Male							
2	0	Female							

p_oslaua

Profile ALL WAVES

Local authority / District / Unitary Authority routed from postcode.

- 1 O City of London
- 2 O Barking and Dagenham
- 3 o Barnet
- 4 o Bexley
- 5 o Brent
- 6 o Bromley
- 7 o Camden
- 8 o Croydon
- 9 o Ealing
- 10 O Enfield
- 11 O Greenwich
- 12 O Hackney
- 13 O Hammersmith and Fulham
- 14 O Haringey
- 15 O Harrow
- 16 O Havering

- 17 O Hillingdon
- 18 O Hounslow
- 19 O Islington
- 20 O Kensington and Chelsea
- 21 O Kingston upon Thames
- 22 O Lambeth
- 23 O Lewisham
- 24 O Merton
- 25 O Newham
- 26 O Redbridge
- 27 O Richmond upon Thames
- 28 O Southwark
- 29 O Sutton
- 30 O Tower Hamlets
- 31 O Waltham Forest
- 32 O Wandsworth
- 33 O Westminster
- 34 O Bolton
- 35 O Bury
- 36 O Manchester

- 37 Oldham
- 38 O Rochdale
- 39 O Salford
- 40 O Stockport
- 41 O Tameside
- 42 O Trafford
- 43 O Wigan
- 44 O Knowsley
- 45 O Liverpool
- 46 O St. Helens
- 47 O Sefton
- 48 O Wirral
- 49 O Barnsley
- 50 O Doncaster
- 51 O Rotherham
- 52 O Sheffield
- 53 O Gateshead
- 54 O Newcastle upon Tyne
- O North Tyneside
- 56 O South Tyneside

- 57 O Sunderland
- 58 O Birmingham
- 59 O Coventry
- 60 O Dudley
- 61 O Sandwell
- 62 O Solihull
- 63 O Walsall
- 64 O Wolverhampton
- 65 O Bradford
- 66 O Calderdale
- 67 O Kirklees
- 68 O Leeds
- 69 O Wakefield
- 70 O Hartlepool
- 71 O Middlesbrough
- 72 O Redcar and Cleveland
- 73 O Stockton-on-Tees
- 74 O Darlington
- 75 O County Durham
- 76 O Northumberland

- 77 O Cheshire East
- 78 O Halton
- 79 O Warrington
- 80 O Cheshire West and Chester
- 81 O Blackburn with Darwen
- 82 O Blackpool
- 83 O Kingston upon Hull, City of
- 84 O East Riding of Yorkshire
- 85 O North East Lincolnshire
- 86 O North Lincolnshire
- 87 O York
- 88 O Derby
- 89 O Leicester
- 90 O Rutland
- 91 O Nottingham
- 92 O Herefordshire, County of
- 93 O Telford and Wrekin
- 94 O Shropshire
- 95 O Stoke-on-Trent
- 96 O Bath and North East Somerset

- 97 O Bristol, City of
- 98 O North Somerset
- 99 O South Gloucestershire
- 100 Cornwall
- 101 Isles of Scilly
- 102 Plymouth
- 103 Torbay
- 104 Bournemouth
- 105 Poole
- 106 Swindon
- 107 Wiltshire
- 108 Peterborough
- 109 Luton
- o Bedford
- 111 Central Bedfordshire

- Southend-on-Sea
- 113 Thurrock
- 114 Medway
- 115 Bracknell Forest
- West Berkshire
- 117 Reading
- 118 Slough
- 119 Windsor and Maidenhead
- 120 Wokingham
- 121 Milton Keynes
- Brighton and Hove
- 123 Portsmouth
- 124 Southampton
- 125 Isle of Wight

- 126 Isle of Anglesey
- 127 Gwynedd
- 128 Conwy
- 129 O Denbighshire
- 130 Flintshire
- 131 Wrexham
- 132 Powys
- 133 Ceredigion
- Pembrokeshire
- 135 Carmarthenshire
- 136 Swansea
- Neath Port Talbot
- 138 O Bridgend
- 139 The Vale of Glamorgan

- 140 Rhondda, Cynon, Taff
- 141 Merthyr Tydfil
- 142 Caerphilly
- 143 Blaenau Gwent
- 144 Torfaen
- Monmouthshire
- Newport
- 147 Cardiff
- 148 Aberdeen City
- 149 O Aberdeenshire
- 150 Angus
- 151 Argyll & Bute
- Scottish Borders
- 153 Clackmannanshire

- 154 West Dunbartonshire
- Dumfries & Galloway
- 156 Dundee City
- 157 C East Ayrshire
- 158 East Dunbartonshire
- 159 East Lothian
- 160 East Renfrewshire
- 161 Edinburgh, City of
- 162 Falkirk
- 163 Fife
- 164 Glasgow City
- 165 Highland
- 166 Inverclyde
- 167 Midlothian

- 168 Moray
- North Ayrshire
- North Lanarkshire
- 171 Orkney Islands
- 172 Perth & Kinross
- 173 Renfrewshire
- 174 Shetland Islands
- 175 South Ayrshire
- 176 South Lanarkshire
- 177 Stirling
- 178 West Lothian
- 179 Eilean Siar
- 180 Aylesbury Vale
- 181 Chiltern

- South Bucks
- 183 Wycombe
- 184 Cambridge
- 185 East Cambridgeshire
- 186 Fenland
- 187 Huntingdonshire
- 188 South Cambridgeshire
- 189 Allerdale
- 190 Barrow-in-Furness
- 191 Carlisle
- 192 Copeland
- 193 Eden
- 194 South Lakeland
- 195 Amber Valley

- 196 Bolsover
- 197 Chesterfield
- 198 Derbyshire Dales
- 199 Erewash
- 200 High Peak
- North East Derbyshire
- 202 South Derbyshire
- 203 East Devon
- 204 Exeter
- 205 O Mid Devon
- 206 North Devon
- 207 South Hams
- 208 Teignbridge
- 209 Torridge

- 210 West Devon
- 211 Christchurch
- 212 East Dorset
- North Dorset
- 214 Purbeck
- 215 West Dorset
- 216 Weymouth and Portland
- Eastbourne
- 218 Hastings
- 219 Lewes
- 220 Rother
- 221 Wealden
- 222 Basildon
- 223 Braintree

- 224 Brentwood
- 225 Castle Point
- 226 Chelmsford
- 227 Colchester
- 228 Epping Forest
- 229 Harlow
- 230 Maldon
- 231 Rochford
- 232 Tendring
- 233 OUttlesford
- 234 Cheltenham
- 235 Cotswold
- 236 Forest of Dean
- 237 Gloucester

- 238 Stroud
- 239 Tewkesbury
- 240 Basingstoke and Deane
- 241 C East Hampshire
- 242 Castleigh
- 243 C Fareham
- 244 Gosport
- 245 Hart
- 246 O Havant
- New Forest
- 248 Rushmoor
- 249 Test Valley
- 250 Winchester
- 251 Broxbourne

- 252 Dacorum
- 253 East Hertfordshire
- 254 Hertsmere
- North Hertfordshire
- 256 St Albans
- 257 Stevenage
- 258 Three Rivers
- 259 Watford
- 260 Welwyn Hatfield
- 261 O Ashford
- 262 Canterbury
- 263 O Dartford
- 264 ODover
- 265 Gravesham

266 Maidstone

267 Sevenoaks

268 Shepway

269 Swale

270 Thanet

271 O Tonbridge and Malling

272 Tunbridge Wells

273 O Burnley

274 Chorley

275 C Fylde

276 Hyndburn

277 Cancaster

278 Pendle

279 Preston

- 280 Ribble Valley
- 281 Rossendale
- 282 South Ribble
- 283 West Lancashire
- 284 Wyre
- 285 Blaby
- 286 Charnwood
- 287 Harborough
- 288 Hinckley and Bosworth
- 289 Melton
- 290 North West Leicestershire
- 291 Oadby and Wigston
- 292 O Boston
- 293 East Lindsey

- 294 Cincoln
- North Kesteven
- 296 South Holland
- 297 South Kesteven
- 298 West Lindsey
- 299 Breckland
- 300 Broadland
- 301 Great Yarmouth
- 302 King's Lynn and West Norfolk
- 303 North Norfolk
- 304 Norwich
- 305 South Norfolk
- 306 Corby
- 307 Daventry

East Northamptonshire 308 Kettering 309 Northampton 310 South Northamptonshire 311 Wellingborough 312 Craven 313 314 Hambleton 315 Harrogate Richmondshire 316 Ryedale 317 Scarborough 318

Selby

Ashfield

Bassetlaw

319

320

321

- 322 Broxtowe
- 323 Gedling
- 324 Mansfield
- 325 Newark and Sherwood
- 326 Rushcliffe
- 327 Cherwell
- 328 Oxford
- 329 South Oxfordshire
- 330 Vale of White Horse
- West Oxfordshire
- 332 Mendip
- 333 Sedgemoor
- 334 South Somerset
- 335 Taunton Deane

- 336 West Somerset
- 337 Cannock Chase
- 338 East Staffordshire
- 339 Cichfield
- 340 Newcastle-under-Lyme
- 341 South Staffordshire
- 342 Stafford
- 343 Staffordshire Moorlands
- 344 Tamworth
- 345 Babergh
- 346 Forest Heath
- 347 Ipswich
- 348 O Mid Suffolk
- 349 St Edmundsbury

- 350 Suffolk Coastal
- Waveney
- 352 Elmbridge
- 353 Epsom and Ewell
- 354 Guildford
- 355 Mole Valley
- 356 Reigate and Banstead
- 357 Runnymede
- 358 Spelthorne
- 359 O Surrey Heath
- 360 Tandridge
- 361 Waverley
- 362 Woking
- 363 North Warwickshire

364 Nuneaton and Bedworth

365 Rugby

366 Stratford-on-Avon

367 Warwick

368 Adur

369 Arun

370 Chichester

371 Crawley

372 Horsham

373 O Mid Sussex

Worthing

375 Bromsgrove

376 Malvern Hills

377 Redditch

- 378 Worcester
- Wychavon
- 380 Wyre Forest
- 381 O Derry City
- 382 Limavady
- 383 Coleraine
- 384 Ballymoney
- 385 Moyle
- 386 Larne
- 387 Ballymena
- 388 Magherafelt
- 389 Cookstown
- 390 Strabane
- 391 Omagh

- 392 Fermanagh
- 393 Dungannon
- 394 Craigavon
- 395 O Armagh
- Newry and Mourne
- 397 Banbridge
- 398 Down
- 399 Clisburn
- 400 Antrim
- 401 Newtownabbey
- 402 Carrickfergus
- 403 North Down
- 404 Ards
- 405 Castlereagh

406	0	Belfast
407 if 0	0	not used
408 if 0	0	not used
409 if 0	0	not used
410 if 0	0	not used
411	0	Antrim and Newtownabbey
412	0	Armagh, Banbridge and Craigavon
413	0	Belfast
414	0	Causeway Coast and Glens
415	0	Derry and Strabane
416	0	Fermanagh and Omagh
417	0	Lisburn and Castlereagh

Mid and East Antrim 418 Mid Ulster 419 Newry, Mourne and Down 420 O North Down and Ards 421 0 422 if not used 0 423 if not used 0 0 424 if not used 425 if not used 0 426 if not used 0 0 427 if not used

o 428 if 0 not used

O 429 if o not used

430 if 0 not used

431 if ont used

o 432 if 0 not used

433 if 0 not used

434 if 0 not used

0 if 0 None

440 ° Fife

441 O Perth and Kinross

442	O	Glasgow City
443	0	North Lanarkshire
444	0	Bournemouth, Christchurch and Poole
445	0	Dorset
446	0	East Suffolk
447	0	West Suffolk
448	0	Somerset West and Taunton

pconProfile

Parliamentary Constituency (Westminster) 2010 boundaries routed from postcode.

	0	NOT in a 2010 Parliamentary
0		Constituency

- 1 o Aldershot
- 2 O Aldridge-Brownhills
- 3 O Altrincham and Sale West
- 4 o Amber Valley
- 5 O Arundel and South Downs
- 6 o Ashfield
- 7 o Ashford
- 8 O Ashton-under-Lyne
- 9 O Aylesbury
- 10 O Banbury
- 11 O Barking
- 12 O Barnsley Central
- 13 O Barnsley East
- 14 O Barrow and Furness

- 15 O Basildon and Billericay
- 16 O Basingstoke
- 17 O Bassetlaw
- 18 O Bath
- 19 O Batley and Spen
- 20 O Battersea
- 21 O Beaconsfield
- 22 O Beckenham
- 23 O Bedford
- 24 Bermondsey and Old Southwark
- 25 Berwick-upon-Tweed
- 26 Bethnal Green and Bow
- 27 O Beverley and Holderness
- 28 O Bexhill and Battle
- 29 O Bexleyheath and Crayford
- 30 O Birkenhead
- 31 O Birmingham, Edgbaston
- 32 O Birmingham, Erdington
- 33 O Birmingham, Hall Green
- 34 O Birmingham, Hodge Hill

- 35 O Birmingham, Ladywood
- 36 O Birmingham, Northfield
- 37 O Birmingham, Perry Barr
- 38 O Birmingham, Selly Oak
- 39 O Birmingham, Yardley
- 40 O Bishop Auckland
- 41 O Blackburn
- 42 O Blackley and Broughton
- 43 O Blackpool North and Cleveleys
- 44 O Blackpool South
- 45 O Blaydon
- 46 O Blyth Valley
- 47 O Bognor Regis and Littlehampton
- 48 O Bolsover
- 49 O Bolton North East
- 50 O Bolton South East
- 51 O Bolton West
- 52 O Bootle
- 53 O Boston and Skegness
- 54 O Bosworth

- 55 O Bournemouth East
- 56 O Bournemouth West
- 57 O Bracknell
- 58 O Bradford East
- 59 O Bradford South
- 60 O Bradford West
- 61 O Braintree
- 62 O Brent Central
- 63 O Brent North
- 64 O Brentford and Isleworth
- 65 O Brentwood and Ongar
- 66 O Bridgwater and West Somerset
- 67 O Brigg and Goole
- 68 O Brighton, Kemptown
- 69 O Brighton, Pavilion
- 70 O Bristol East
- 71 O Bristol North West
- 72 O Bristol South
- 73 O Bristol West
- 74 O Broadland

- 75 O Bromley and Chislehurst
- 76 O Bromsgrove
- 77 O Broxbourne
- 78 O Broxtowe
- 79 O Buckingham
- 80 O Burnley
- 81 ^O Burton
- 82 O Bury North
- 83 O Bury South
- 84 O Bury St Edmunds
- 85 Calder Valley
- 86 O Camberwell and Peckham
- 87 Camborne and Redruth
- 88 O Cambridge
- 89 O Cannock Chase
- 90 Canterbury
- 91 O Carlisle
- 92 O Carshalton and Wallington
- 93 O Castle Point
- 94 O Central Devon

95 Central Suffolk and North Ipswich 0 0 96 Charnwood 97 0 Chatham and Aylesford 0 98 Cheadle 0 99 Chelmsford 0 100 Chelsea and Fulham 101 Cheltenham 102 Chesham and Amersham Chesterfield 103 104 Chichester Chingford and Woodford Green 105 Chippenham 106 **Chipping Barnet** 107 108 Chorley 0 109 Christchurch

Cities of London and Westminster

- 111 City of Chester
- 112 City of Durham
- 113 Clacton
- 114 Cleethorpes
- 115 Colchester
- 116 Colne Valley
- 117 Congleton
- 118 Copeland
- 119 Corby
- 120 Coventry North East
- 121 Coventry North West
- 122 Coventry South
- 123 Crawley
- 124 Crewe and Nantwich

- 125 Croydon Central
- 126 Croydon North
- 127 Croydon South
- 128 Dagenham and Rainham
- 129 Darlington
- Dartford
- 131 Daventry
- Denton and Reddish
- 133 Derby North
- Derby South
- 135 Derbyshire Dales
- 136 Devizes
- Dewsbury
- 138 Don Valley

- 139 Doncaster Central
- 140 Doncaster North
- 141 Dover
- 142 Dudley North
- 143 Dudley South
- 144 Dulwich and West Norwood
- 145 Ealing Central and Acton
- 146 Ealing North
- 147 Ealing, Southall
- 148 Easington
- 149 East Devon
- 150 East Ham
- 151 East Hampshire
- 152 East Surrey

- 153 East Worthing and Shoreham
- 154 East Yorkshire
- 155 Eastbourne
- 156 Eastleigh
- 157 Eddisbury
- 158 Edmonton
- 159 Ellesmere Port and Neston
- 160 Elmet and Rothwell
- 161 Eltham
- 162 Enfield North
- 163 Enfield, Southgate
- 164 Epping Forest
- 165 Epsom and Ewell
- 166 Erewash

- 167 Erith and Thamesmead
- 168 Esher and Walton
- 169 Exeter
- 170 Fareham
- 171 Faversham and Mid Kent
- 172 Feltham and Heston
- 173 Filton and Bradley Stoke
- 174 Finchley and Golders Green
- 175 Folkestone and Hythe
- 176 Forest of Dean
- 177 Fylde
- 178 Gainsborough
- 179 Garston and Halewood
- 180 Gateshead

Gedling 181 Gillingham and Rainham 182 183 Gloucester 0 Gosport 184 0 185 Grantham and Stamford 186 Gravesham **Great Grimsby** 187 188 **Great Yarmouth** 189 Greenwich and Woolwich 0 Guildford 190 0 Hackney North and Stoke 191 Newington Hackney South and Shoreditch 192 Halesowen and Rowley Regis 193

0

194

Halifax

195 Haltemprice and Howden 0 196 Halton 197 Hammersmith 0 Hampstead and Kilburn 198 0 Harborough 199 200 Harlow 201 Harrogate and Knaresborough 202 Harrow East 203 Harrow West 0 204 Hartlepool 0

O 208 Hayes and Harlington

Havant

Harwich and North Essex

Hastings and Rye

205

206

- 209 Hazel Grove
- 210 Hemel Hempstead
- 211 Hemsworth
- 212 Hendon
- 213 Henley
- 214 Hereford and South Herefordshire
- 215 Hertford and Stortford
- 216 Hertsmere
- 217 Hexham
- 218 Heywood and Middleton
- 219 High Peak
- 220 Hitchin and Harpenden
- Holborn and St Pancras
- Hornchurch and Upminster

- Hornsey and Wood Green
- O Horsham
- 225 Houghton and Sunderland South
- 226 Hove
- 227 Huddersfield
- 228 Huntingdon
- 229 Hyndburn
- 230 O Ilford North
- 231 Ilford South
- 232 Ipswich
- 233 Isle of Wight
- 234 Islington North
- 235 Islington South and Finsbury
- O 236 Jarrow

- 237 Keighley
- 238 Kenilworth and Southam
- 239 Kensington
- 240 Kettering
- 241 Kingston and Surbiton
- 242 Kingston upon Hull East
- 243 Kingston upon Hull North
- 244 O Kingston upon Hull West and Hessle
- 245 Kingswood
- 246 Cnowsley
- O Lancaster and Fleetwood
- 248 Leeds Central
- 249 Leeds East
- 250 Ceeds North East

- 251 Leeds North West
- 252 Leeds West
- 253 Leicester East
- 254 Leicester South
- 255 Leicester West
- 256 Leigh
- 257 Lewes
- 258 Lewisham East
- 259 Lewisham West and Penge
- 260 Lewisham, Deptford
- 261 Leyton and Wanstead
- 262 Lichfield
- 263 Lincoln
- 264 Liverpool, Riverside

- 265 Liverpool, Walton
- 266 Liverpool, Wavertree
- 267 Liverpool, West Derby
- 268 Loughborough
- 269 Couth and Horncastle
- 270 Ludlow
- 271 Luton North
- 272 Luton South
- 273 Macclesfield
- 274 Maidenhead
- 275 Maidstone and The Weald
- 276 Makerfield
- 277 Maldon
- 278 Manchester Central

279 Manchester, Gorton 0 280 Manchester, Withington 281 Mansfield 0 Meon Valley 282 0 283 Meriden 284 Mid Bedfordshire Mid Derbyshire 285 286 Mid Dorset and North Poole 287 Mid Norfolk 0 288 Mid Sussex 0 289 Mid Worcestershire Middles brough290

Middlesbrough South and East

Milton Keynes North

Cleveland

291

292

- 293 Milton Keynes South
- O 294 Mitcham and Morden
- 295 Mole Valley
- 296 Morecambe and Lunesdale
- 297 Morley and Outwood
- 298 New Forest East
- 299 New Forest West
- 300 Newark
- 301 Newbury
- O Newcastle upon Tyne Central
- Newcastle upon Tyne East
- Newcastle upon Tyne North
- 305 Newcastle-under-Lyme
- 306 Newton Abbot

307	0	Normanton, Pontefract and Castleford
308	0	North Cornwall
309	0	North Devon
310	0	North Dorset
311	0	North Durham
312	0	North East Bedfordshire
313	0	North East Cambridgeshire
314	0	North East Derbyshire
315	0	North East Hampshire
316	0	North East Hertfordshire
317	0	North East Somerset
318	0	North Herefordshire
319	0	North Norfolk
320	0	North Shropshire

- 321 North Somerset
- 322 North Swindon
- 323 North Thanet
- 324 North Tyneside
- O North Warwickshire
- 326 North West Cambridgeshire
- 327 North West Durham
- 328 North West Hampshire
- 329 North West Leicestershire
- 330 North West Norfolk
- North Wiltshire
- Northampton North
- 333 Northampton South
- 334 Norwich North

- Norwich South
- Nottingham East
- 337 Nottingham North
- Nottingham South
- O Nuneaton
- 340 Old Bexley and Sidcup
- 341 Oldham East and Saddleworth
- 342 Oldham West and Royton
- 343 Orpington
- Oxford East
- 345 Oxford West and Abingdon
- 346 Pendle
- 347 Penistone and Stocksbridge
- O Penrith and The Border

349	0	Peterborough
350	0	Plymouth, Moor View
351	0	Plymouth, Sutton and Devonport
352	0	Poole
353	0	Poplar and Limehouse
354		Portsmouth North
355		Portsmouth South
356		Preston
357	0	Pudsey
358	0	Putney
359	0	Rayleigh and Wickford
360	0	Reading East
361	0	Reading West

362 0

Redcar

363	0	Redditch
364	0	Reigate
365	0	Ribble Valley
366	0	Richmond (Yorks)
367	0	Richmond Park
368	0	Rochdale
369	0	Rochester and Strood
370	0	Rochford and Southend East
371	0	Romford

Romsey and Southampton North

Rossendale and Darwen

Rother Valley

Rotherham

Rugby

372

373

374

375

Ruislip, Northwood and Pinner 377 Runnymede and Weybridge 378 379 Rushcliffe 0 **Rutland and Melton** 380 0 Saffron Walden 381 382 Salford and Eccles 383 Salisbury 384 Scarborough and Whitby 385 Scunthorpe 0 386 Sedgefield 387 Sefton Central Selby and Ainsty 388 Sevenoaks 389

0

390

Sheffield Central

391	0	Sheffield South East
392	0	Sheffield, Brightside and Hillsborough
393	0	Sheffield, Hallam
394	0	Sheffield, Heeley
395	0	Sherwood
396	0	Shipley
397	0	Shrewsbury and Atcham
398	0	Sittingbourne and Sheppey
399	0	Skipton and Ripon
400	0	Sleaford and North Hykeham
401	0	Slough
402	0	Solihull
403	0	Somerton and Frome

South Basildon and East Thurrock

- 405 South Cambridgeshire
- 406 South Derbyshire
- 407 South Dorset
- 408 South East Cambridgeshire
- 409 South East Cornwall
- 410 South Holland and The Deepings
- 411 South Leicestershire
- 412 South Norfolk
- 413 South Northamptonshire
- 414 South Ribble
- 415 South Shields
- 416 South Staffordshire
- 417 South Suffolk
- 418 South Swindon

- 419 South Thanet
- 420 South West Bedfordshire
- 421 South West Devon
- 422 South West Hertfordshire
- 423 South West Norfolk
- 424 South West Surrey
- 425 South West Wiltshire
- 426 Southampton, Itchen
- 427 Southampton, Test
- 428 Southend West
- 429 Southport
- 430 Spelthorne
- 431 St Albans
- 432 St Austell and Newquay

- 433 St Helens North
- 434 St Helens South and Whiston
- 435 St Ives
- 436 Stafford
- 437 Staffordshire Moorlands
- 438 Stalybridge and Hyde
- 439 Stevenage
- 440 Stockport
- 441 Stockton North
- 442 Stockton South
- 443 Stoke-on-Trent Central
- 444 Stoke-on-Trent North
- 445 Stoke-on-Trent South
- 446 Stone

- 447 Stourbridge
- 448 Stratford-on-Avon
- 449 Streatham
- 450 Stretford and Urmston
- 451 Stroud
- 452 Suffolk Coastal
- 453 Sunderland Central
- 454 Surrey Heath
- 455 Sutton and Cheam
- 456 Sutton Coldfield
- 457 Tamworth
- 458 Tatton
- 459 Taunton Deane
- 460 Telford

- 461 Tewkesbury
- 462 The Cotswolds
- 463 The Wrekin
- 464 O Thirsk and Malton
- 465 Thornbury and Yate
- 466 Thurrock
- 467 Tiverton and Honiton
- 468 Tonbridge and Malling
- 469 Tooting
- 470 Torbay
- 471 Torridge and West Devon
- 472 Totnes
- 473 Tottenham
- 474 Truro and Falmouth

- 475 Tunbridge Wells
- 476 Twickenham
- 477 Tynemouth
- 478 Uxbridge and South Ruislip
- 479 Vauxhall
- 480 Wakefield
- 481 Wallasey
- 482 Walsall North
- 483 Walsall South
- 484 Walthamstow
- 485 Wansbeck
- 486 Wantage
- 487 Warley
- 488 Warrington North

Warrington South 489 0 Warwick and Leamington 490 Washington and Sunderland West 491 0 Watford 492 0 493 Waveney 494 Wealden 495 Weaver Vale 496 Wellingborough 497 Wells 0 Welwyn Hatfield 498 0 499 Wentworth and Dearne 500 West Bromwich East

West Bromwich West

West Dorset

501

502

- 503 West Ham
- 504 West Lancashire
- 505 West Suffolk
- 506 West Worcestershire
- 507 Westminster North
- 508 Westmorland and Lonsdale
- 509 Weston-Super-Mare
- 510 Wigan
- 511 Wimbledon
- 512 Winchester
- 513 Windsor
- 514 Wirral South
- 515 Wirral West
- 516 Witham

- 517 Witney
- 518 Woking
- 519 Wokingham
- 520 Wolverhampton North East
- 521 Wolverhampton South East
- 522 Wolverhampton South West
- 523 Worcester
- Workington
- 525 Worsley and Eccles South
- 526 Worthing West
- 527 Wycombe
- 528 Wyre and Preston North
- 529 Wyre Forest
- 530 Wythenshawe and Sale East

531 Yeovil

532 York Central

533 York Outer

534 Ynys Mon

535 Delyn

536 Alyn and Deeside

537 Wrexham

538 Llanelli

539 Gower

540 Swansea West

541 Swansea East

542 Aberavon

543 Cardiff Central

544 Cardiff North

545 Rhondda

546 Torfaen

547 Monmouth

Newport East

549 O Newport West

550 Arfon

551 Aberconwy

552 Clwyd West

553 Vale of Clwyd

554 Dwyfor Meirionnydd

555 Clwyd South

556 Montgomeryshire

557 Ceredigion

558 Preseli Pembrokeshire

Carmarthen West and South 559 Pembrokeshire 560 Carmarthen East and Dinefwr 561 Brecon and Radnorshire 0 562 Neath 0 Cynon Valley 563 564 Merthyr Tydfil and Rhymney 565 Blaenau Gwent 566 Bridgend 567 Ogmore Pontypridd 568 569 Caerphilly 570 Islwyn Vale of Glamorgan 571 **Cardiff West** 572

573 Cardiff South and Penarth 0 574 Aberdeen North 575 Aberdeen South 0 576 Airdrie and Shotts 577 Angus 578 Argyll and Bute Ayr, Carrick and Cumnock 579 580 Banff and Buchan 581 Berwickshire, Roxburgh and Selkirk 0 Caithness, Sutherland and Easter 582 Ross 583 Central Ayrshire 584 Coatbridge, Chryston and Bellshill Cumbernauld, Kilsyth and 0 585 Kirkintilloch East 0 **Dumfries and Galloway** 586

587	0	Dumfriesshire, Clydesdale and Tweeddale
588	0	Dundee East
589	0	Dundee West
590	0	Dunfermline and West Fife
591	0	East Dunbartonshire
592	0	East Kilbride, Strathaven and Lesmahagow
593	0	East Lothian
594	0	East Renfrewshire
595	0	Edinburgh East
596	0	Edinburgh North and Leith
597	0	Edinburgh South
598	0	Edinburgh South West
599	0	Edinburgh West
600	0	Falkirk

601	0	Glasgow Central
602	0	Glasgow East
603	0	Glasgow North
604	0	Glasgow North East
605	0	Glasgow North West
606	0	Glasgow South
607	0	Glasgow South West
608	0	Glenrothes
609	0	Gordon
610	0	Inverclyde
611	0	Inverness, Nairn, Badenoch and Strathspey
612	0	Kilmarnock and Loudoun
	0	

Kirkcaldy and Cowdenbeath

Lanark and Hamilton East

613

- 615 Linlithgow and East Falkirk
- 616 Livingston
- 617 Midlothian
- 618 Moray
- O 619 Motherwell and Wishaw
- 620 Na h-Eileanan an Iar
- 621 North Ayrshire and Arran
- 622 North East Fife
- 623 Ochil and South Perthshire
- 624 Orkney and Shetland
- 625 Paisley and Renfrewshire North
- 626 Paisley and Renfrewshire South
- 627 Perth and North Perthshire
- 628 Ross, Skye and Lochaber

629 Rutherglen and Hamilton West 630 Stirling 631 West Aberdeenshire and Kincardine 632 West Dunbartonshire 0 701 Belfast East 702 **Belfast North** 703 **Belfast South** 704 Belfast West 705 East Antrim 706 East Londonderry Fermanagh & South Tyrone 707 Foyle 708 709 Lagan Valley

710

Mid Ulster

- 711 Newry & Armagh
- 712 North Antrim
- 713 North Down
- 714 South Antrim
- 715 South Down
- 716 Strangford
- 717 Upper Bann
- 718 O West Tyrone

Changelog

This section records the significant changes made to the British Election Study Internet Panel for each version, starting with version 24.0.

Version 24.0

Datafixes

- Ensured maximum completeness of geographic variables at each wave, drawing on profiles data and survey data where this is missing
- Added ONS codes for both Westminster Parliamentary Constituency (pcon_code) and Local Authority (oslaua_code) to help with merges with other data sources
- Condensed education/p_education and edlevel/p_edlevel variables down to one variable each, prioritising survey data and supplementing this with Profiles data where unavailable
- Corrected some missing rows in wave 2 and 3 attributable to respondents being under-18 (and added an under-18 indicator variable for each wave to help filter these respondents)
- Combined the following occupational variables as topups where appropriate: workingStatus, prevJob, selfOccStatus, selfOccStatusLast, selfOccSupervise, selfOccSuperviseLast, selfOccOrgSizeLast, selfOccEmployees, selfOccEmployeesLast, selfNumEmployees, selfNumEmployeesLast
- Added combined parental occupation and education topup variables (parentOccStatus parentOccSupervise parentOccEmployees parentNumEmployees parentOccOrgSize parentEducation)
- Merged parental vote topup variables for W20, W22 and W23 (motherVote and fatherVote)
- Added ageW9 to the panel file
- Corrected some miscoding of pccVote and happyEULeave variables
- Fixed coding of DKs in smallEmergency2 variable
- Fixed small miscoding of p_country_birth
- Dropped xsexualityW10 as supplanted by p_sexualityW10
- Merged renationaliseRail topup question in W12 to create renationaliseRailW11W12
- Corrected coding of DKs in EconImpactW23 variables
- Added homenorm variable to both datafile and documentation

MII

- Added coded MII up to W24
- Recoded some MII responses from previous waves to ensure consistency across coders (and added previous MII coding to legacy file)
- Changed MII collapse coding to put living costs in economy not inequality and added collpased

categories for new post-W20 codes

Labelling

- Improved value and variable labelling throughout, by systematically identifying variables with missing value and variable labels
- Clarified value labels for euRefVoteAfter and scotReferendumIntention
- Created a single JACSsubjectW19 variable with value labels

Documentation

- Included much more detail on MII coding in documentation
- Updated retention statistics for wave 21 onwards to be in a consistent format with previous waves
- Added p_hh_children to documentation

Version 25.0

Datafixes

- Added housing wealth variables (homeOwn2W23 buyHouseYearW23 homeFinanceW23 inheritMoneyW23 inheritChangeCircsW23 homeOwn2W25 homeFinanceW25 inheritMoneyW25 inheritChangeCircsW25).
- Ensured maximum completeness of p_gender and p_socgrade variables at each wave, drawing on profiles data and survey data where this is missing.
- Corrected the string file to restrict it to only include string variables

Labelling

Fixed labelling issue with winConstituencyIndW17 and winConstituencyIndW18 – this was

labelled as UKIP but should have been an independent candidate.

Documentation

- Added p_education, p_edlevel, and p_edlevelUni to the documentation.
- Logged problem with mansfieldMayorW25 question wording in the documentation.